

# LIONS vs COWBOYS

# SUNDAY, OCTOBER 13 at 3:25 PM CT **AT&T STADIUM**

**DELIVERED BY:** 



### **QUICK FACTS**

Dallas Cowboys (3-2) VS. **Detroit Lions (3-1)** 

Last Meeting: @ Dallas 20, Detroit 19, Dec. 30, 2023

Last Meeting in Dallas: Dallas 20, Detroit 19, Dec. 30, 2023

Last Cowboys Win: @ Dallas 20, Detroit 19, Dec. 30, 2023

Series Streak: Dallas has won the last six meetings, including postseason.

### **COWBOYS PR ON TWITTER**

The official Twitter account of the Dallas Cowboys Public Relations team (@DallasCowboysPR) will provide pertinent stats, information, transactions, game updates and more throughout the week and on gamedays. Follow us for the most up-to-date info related to the Cowboys organization.

### **TELEVISION & RADIO**

FOX SPORTS/FOX 4 DFW Play-By-Play: Kevin Burkhardt Analyst: Tom Brady Sideline Reporter: Erin Andrews Sideline Reporter: Tom Rinaldi

PxP: Analyst: Sideline:

KRLD-FM 105.3 THE FAN

Brad Sham Babe Laufenberg Kristi Scales

KMVK-FM 107.5 Mega Play-By-Play: Analyst: Sideline Reporter:

Victor Villalba Luis Perez Carlos Nava

**COMPASS MEDIA (National)** Play-By-Play: Kevin Ray Analyst: Steve Beuerlein

### **BY THE NUMBERS**



Brandon Aubrey has made a field goal from 50plus yards in seven consecutive games, an NFL record. The previous record was five, held by Dustin Hopkins (9/18/23 - 10/22/23) and Justin Tucker (12/27/15 - 9/25/16).



In 2024 Dallas is 3-0 when they lead at halftime and 0-2 when trailing at the break. Since 2021, the Cowboys are 31-2 when they lead at halftime, the most wins and highest win percentage (.939) during that span.



Dak Prescott threw for 352 yards and two touch-downs at Pittsburgh (10/6), his 16th career game with 350-plus passing yards and multi-ple touchdowns. That is tied with Kirk Cousins for the third-most such games since Prescott's career began in 2016, trailing only Patrick Ma-homes (21) and Tom Practy (19) homes (21) and Tom Brady (18).

## $\star$ TABLE OF CONTENTS $\star$

Radio and TV broadcast info	1
Dallas Cowboys media schedule	1
Dallas Cowboys OMG info	1
Cowboys PR contact info	1
Dallas Cowboys 2024 schedule	2
This Week's Uniform Matchup	2
2024 Team Captains	2
What to watch for	3
Mike McCarthy Facts and Figures	4
2024 Coaching Staff	4
Mike McCarthy coaching record	5
Head coach bios	5
Series history	6
Primetime Cowboys	6
AT&T Stadium stats and figures	7
A Championship Tradition	8
Pro Bowl Numbers	8
Individual Notes	9-20
Dak Prescott	
CeeDee Lamb	13-14
Jake Ferguson	
Offensive Notes	15
Trevon Diggs/DaRon Bland	16
Micah Parsons	17
Defensive Notes	18
Special Teams Notes	
Unoffical Depth Chart	22
Pronunciation Guide	22
Alphabetical Roster	23
Numerical Roster	24
Positional Roster	
How The Cowboys Were Built	26
Contract Status	27
Contract Analysis	28
When The Cowboys Were Built	29
Transactions by Date	30
Transactions by Player	31
Team and Individual Stats	
2024 Regular Season/Defensive Stats	33-34
2024 Team Stats/Snap Count	35-36
GxG Player Participation	37
2024/2023 Stat Comparison	38
GxG Starters/Inactives	39
GxG Elevations	
Non-Media Guide Bios	41-58
2024 Bio Updates	
epadeo	

### ★ 2024 TEAM CAPTAINS

The Dallas Cowboys select three team captains weekly throughout the season, as chosen by the team prior to that week's game. Below are the captains from each week of the 2024 season:

### 2024 Dallas Cowboys Captains

Week 1 - a	at Cleveland
Offense	Dak Prescott
Defense Special Teams	DeMarcus Lawrence C.J. Goodwin

#### Week 5 - at Pittsburgh Offense ...... Jake Ferguson Defense ...... Eric Kendricks Special Teams.. Buddy Johnson

Week 2 - vs. I	New Orleans
Offense	CeeDee Lamb
Defense	Jourdan Lewis
Special Teams	Markquese Bell

Week 4 - at N.Y. Giants Offense ...... Zack Martin Defense ...... Donovan Wilson Special Teams ...... Trent Sieg

### $\star$ NFC EAST STANDINGS $\star$

Team	W	L	Т	Home	Road	Div.	Con.	PF	PA
Washington	.4	1	0	2-0	2-1	1-0	2-1	155	115
Dallas				0-2	3-0	1-0	1-1	117	121
Philadelphia	.2	2	0	1-1	1-1	0-0	2-2	86	96
New York				0-2	2-1	0-2	1-3	89	104

### 2024 DALLAS COWBOYS SCHEDULE

<b>DATE</b> Sun., Sept. 8 <b>Sun., Sept. 15</b> <b>Sun., Sept. 22</b> Thurs., Sept. 26	REGULAR SEASON (TV) @ Cleveland Browns (FOX) NEW ORLEANS SAINTS (FOX) BALTIMORE RAVENS (FOX) @ New York Giants (Prime Video)	KICKOFF W, 33-17 L, 19-44 L, 25-28 W, 20-15
Sun., Oct. 5	@ Pittsburgh Steelers (NBC)*	W, 20-17
Sun., Oct. 13	DETROIT LIONS (FOX)	3:25 p.m.
Sun., Oct. 20	BYE	
Sun., Oct. 27	@ San Francisco 49ers (NBC)*	7:20 p.m.
Sun., Nov. 3	@ Atlanta Falcons (FOX)	Noon
Sun., Nov. 10	PHILADELPHIA EAGLES (CBS)	3:25 p.m.
Mon., Nov. 18	HOUSTON TEXANS (ESPN)	7:15 p.m.
Sun., Nov. 24	@ Washington Commanders (FOX)	Noon
Thurs., Nov. 28	NEW YORK GIANTS (FOX)	3:30 p.m.
Mon., Dec. 9	CINCINNATI BENGALS (ESPN)*	7:15 p.m.
Sun., Dec. 15	@ Carolina Panthers (FOX)	Noon
Sun., Dec. 22	TAMPA BAY BUCCANEERS (NBC)*	7:20 p.m.
Sun., Dec. 29	@ Philadelphia Eagles (FOX)	3:25 p.m.
Jan. 4/5	WASHINGTON COMMANDERS	TBD

#### Home Games in BOLD

Game times and television broadcasts are subject to change \* Select Prime Time games subject to change, Week 18 TBD

### $\star$ UNIFORM MATCHUP $\star$

Below is this week's uniform matchup between the Dallas Cowboys vs. Detroit Lions:







@dallascowboys

/dallascowboys @dalla

@dallascowboys





@DallasCowboys

@dallascowboys

### $\star$ what to watch for in week 6 $\star$

2	JOURDAN LEWIS     Sourdan Lewis, a Detroit native, intercepted Jared Goff in the both the 2022 and 2023 wins agains     torinterceptied Detroit network the terror of the second detroit of the s	st the Lions. Hi
	<ul> <li>two interceptions against Detroit are the most against any opponent in his career.</li> <li>* Lewis needs one more interception to reach 10 career picks.</li> </ul>	
	DAK PRESCOTT	
Л	* Dak Prescott has two 300-yard games in 2024 and is one-of-four quarterbacks this season to have yard passing games, joining C.J. Stroud, Joe Burrow and Caleb Williams.	e multiple 300
4	* Prescott has thrown 11 touchdowns in five career games against the Detroit Lions, tied with Gre most among any team that is not in the NFC East.	en Bay for the
	* Prescott has thrown multiple touchdowns in three consecutive games, tied with Jordan Love for th gest active streak in the NFL, and behind Joe Burrow (four games).	າe second-lon
17	BRANDON AUBREY	
11	<ul> <li>With two field goals from 50-plus yards, Brandon Aubrey will tie Brett Maher (19) for the second-r goals from 50-plus yards in franchise history. Dan Bailey has the most with 27 makes from 50-plus</li> </ul>	nost made fie s yards.
	RICO DOWDLE	
າງ	* Rico Dowdle has recorded a receiving touchdown in back-to-back games. With a touchdown cat Dowdle would become the first running back in franchise history with a receiving touchdown in thre games.	ch on Sunday ee consecutiv
40	* Dowdle tallied a career-high 20 carries for 87 yards in Week Five at Pittsburgh. With 20 carries a Dowdle would become the first Cowboys running back with at least 20 carries in back-to-back gan Pollard in 2023 (vs. NYJ, 9/17 - at Ari, 9/24).	against Detroi nes since Ton
	* Dowdle needs 149 yards from scrimmage to reach 1,000 career scrimmage yards.	
	JAKE FERGUSON	
<u>87</u>	<ul> <li>* Jake Ferguson is off to a quick start in 2024. Despite missing one game due to injury, Ferguson r five among NFL tight ends in targets (30; third), receiving yards (229; third) and receptions (22; for</li> </ul>	anks in the to urth).
88	<ul> <li>CeeDee Lamb erupted for 13 receptions for 227 yards in the most recent Cowboys-Lions match 2023). The 227 receiving yards ranks behind only Steve Largent's 261 in 1987 for most receiving against the Lions since the merger.</li> </ul>	up (Week 17 yards in a gan
	<ul> <li>Lamb, currently with 5,876 career scrimmage yards, needs 124 scrimmage yards on Sunday to rea from scrimmage in his career. He would be the sixth receiver in franchise history to reach the mark, Irvin, Tony Hill, Drew Pearson, Dez Bryant and Bob Hayes.</li> </ul>	ach 6,000 yar , joining Micha
	<ul> <li>DALLAS COWBOYS</li> <li>* Dallas has scored 20-plus points against the Lions in 13 consecutive games, the longest stretch all</li> </ul>	-time for Dalla
	against any opponent. With 20 points on Sunday, it will mark the longest active streak in the N Green Bay's 13 straight 20-point games against the LA Rams.	FL, surpassin
	* After being outscored 10-6 in the opening three quarters at Pittsburgh (10/6), Dallas earned the	win with a 14-
X	fourth quarter. The Cowboys +19-point differential in fourth quarters this season is third in the NFI first in the category in 2023 (+77) and second in 2022 (+70).	L after finishin



This year, Ford will be celebrating their title game honoring breast cancer survivors as the presenting partner of the Star Survivors Program. As part of the 10th anniversary of the Star Survivors program, Ford and the North Texas Ford Dealers will be providing 10 Star Survivors with a VIP experience at The Star on Oct. 10 with a tour, meet and greets with Dallas Cowboys Cheerleaders and players, a shopping spree at the Dallas Cowboys Pro Shop, lunch at Cowboys Club and much more. Ford will also host the Star Survivors on game day and honor them in a pregame ceremony with Charlotte Jones and Cowboys defensive end Sam Williams. Additionally, Ford will be making a donation to Susan G. Komen to support cancer research and treatment. Representatives from Ford, the Cowboys and Susan G. Komen will be present for the check presentation to celebrate the shared goal of bringing hope and treatment to those battling cancer.

# MIKE McCARTHY Head Coach

Baker University Head Coach: 18th Year • NFL: 31st Year • Cowboys: 5th Year

### WINNING HEAD COACH

The Dallas Cowboys named Mike McCarthy the ninth head coach in franchise history on Jan. 5, 2020. Along with 13 years of head coaching experience and 13 additional years as an assistant coach in the NFL, McCarthy came to Dallas with a 125-77-2 regular season coaching record - all with the Green Bay Packers (2006-18).

After a 45-27 record in four-plus seasons with Dallas, he owns the third-most wins (tied 15th all-time) and sixth-highest winning percentage (.620) among qualifying active NFL coaches. His teams have qualified for the postseason 12 times, won six NFC North Division titles and two NFC East titles, made four NFC Championship Game appearances and took home a Super Bowl XLV championship.

Most Regular Season Wins by Active Head Coach						
Coach	Years	Won	Loss	Tied	Pct	
Andy Reid	. 1999-2024	263	144	1	.646	
Mike Tomlin	. 2007-2024	176	102	2	.632	
Mike McCarthy	. 2006-2024	170	104	2	.620	
Sean Payton	. 2006-2024	163	100	0	.620	
John Harbaugh			101	0	.617	

### 2024 ASSISTANT COACHES ★

#### Booth (B); Sideline (S) OFFENSE

	OFFENSE
Brian Schottenheimer (S).	Offensive Coordinator
Jeff Blasko (B)	Run Game Coord./Running Backs
Ramon Chinyoung Sr. (S).	Asst. Offensive Line/Quality Control
Ryan Feder (B)	Asst. Quarterbacks/Game Management
Evan Harrington (S)	Offensive Asst./Minority Fellowship
Chase Haslett (B)	Pass Game Specialist
Robert Prince (S) P	Pass Game Coordinator/Wide Receivers
Steve Shimko (B)	Offensive Asst./Quality Control
Eric Simonelli (S)	Head Coach Asst./Quality Control
Mike Solari (S)	Offensive Line
	Quarterbacks
	Tight Ends

#### DEFENSE

Defensive Coordinator
st. Defensive Line/Quality Control
Defensive Backs/Quality Control
Defensive Run Game Coordinator
st. Head Coach/Defensive Backs
Safeties
Linebackers
Asst. Linebackers/Quality Control
Defensive Line

#### SPECIAL TEAMS

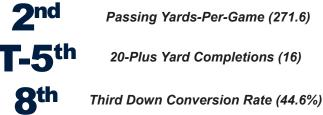
John Fassel (S)	Special Teams Coordinator
Rayna Stewart (S)	

#### STRENGTH AND CONDITIONING/OPERATIONS

Harold Nash Jr. (S)	Strength and Conditioning Coordinator
	Asst. Strength and Conditioning
Kendall Smith (S)	Asst. Strength and Conditioning
Braylon Tatum (S)	Markus Paul Strength and Conditioning Intern
	paching Operations Manager/Football Analytics



In 2024 Mike McCarthy's Cowboys rank at the top of the league in several key categories:



$\star$	McCARTHY'S RE	CORD WHEN	$\star$
se	Below is a look at Mike McCarth veral different circumstances:	ny's head coaching record ur	nder
	Regular season		

Postseason Overall	11-11	
September October November December	45-20 33-37-1	Post
January February		10-11 1-0
Playing at home Playing on the road Playing at AT&T Stadium Playing in prime time	71-67 26-10	5-5 6-6 2-2 4-1
Thursday Saturday Sunday Monday Tuesday	4-1 139-84-2 11-10	3-2 7-9 1-0
Playing against the NFC East Playing against the rest of the NFC Playing against the AFC	114-68-2	5-2 5-9 1-0
Playing on grass surface Playing on artificial surface	106-61-2 64-44	8-7 3-4
Post Bye Post Bye Home Post Bye Road	5-1	
When scoring 30-plus points When team scores first When team leads at halftime	118-37-2	7-3 5-2 10-2



### McCARTHY'S HEAD COACHING RECORD AND COACHING EXPERIENCE

		Regu	lar S	eason		Postseason			McCarthy vs. NFL (Reg. Season)			Season)		
Year	Team W	Ľ	Т	Pct.	Result	W	L	Pct.	Result	Team	W	Ľ	Ť	PCT.
2006	Green Bay8	8	0	.500	2nd NFC North					Arizona	3	5	0	0.375
2007	Green Bay13	3	0	.813	1st NFC North	1	1	.500	NFC Championship Game	Atlanta	5	4	0	0.556
2008	Green Bay6	10	0	.375	3rd NFC North					Baltimore	2	3	0	0.400
2009	Green Bay11	5	0	.688	2nd NFC North	0	1	.000	Wild Card Game	Buffalo	2	3	0	0.400
2010	Green Bay 10	6	0	.625	2nd NFC North	4	0	1.000	Super Bowl XLV	Carolina	5	3	0	0.625
2011	Green Bay 15	1	0	.938	1st NFC North	0	1	.000	Divisional Game	Chicago	19	7	0	0.731
2012	Green Bay11	5	Ō	.688	1st NFC North	1	1	.500	Divisional Game	Cincinnati	3	2	0	0.600
2013	Green Bay8	7	1	.531	1st NFC North	0	1	.000	Wild Card Game	Cleveland	4	1	0	0.800
2014	Green Bay 12	4	0	.750	1st NFC North	1	1	.500	NFC Championship Game	Dallas	5	3	0	0.625
2015	Green Bay 10	6	Õ	.625	2nd NFC North	1	1	.500	Divisional Game	Denver	2	2	0	0.500
2016	Green Bay 10	6	Õ	.625	1st NFC North	2	1	.667	NFC Championship Game	Detroit	20	7	0	0.741
2017	Green Bay7	9	Õ	.438	3rd NFC North	-		.001		Green Bay	0	1	0	0.000
2018	Green Bay4	7	1	.375						Houston	3	1	0	0.750
2020	Dallas	10	Ó	.375	3rd NFC East					Indianapolis	2	2	0	0.500
2020	Dallas	5	0	.714	1st NFC East	٥	1	.000	Wild Card Game	Jacksonville	2	2	0	0.500
2021	Dallas	5	0	.714	2nd NFC East	1	1	.500	Divisional Game	Kansas City	2	2	0	0.500
2022	Dallas	5	0	.714	1st NFC East	0	1	.000	Wild Card Game	LA Chargers	5	0	0	1.000
		5	0		ISUNFC Easi	0	0		Wild Cald Game	LA Rams	7	3	0	0.700
2024	Dallas3	2	0	.600		0	0	.000		Las Vegas	3	1	0	0.750
Total	s 170	104	2	.620		11	11	.500		Miami	3	2	0	0.600
										Minnesota	18	9	2	0.667
				Year	Position	Toa	m			New England	3	3	0	0.500

#### New England 3 Position, Team Year New Orleans 3 1987-88 ..... Graduate Assistant, Fort Hays State N Y Giants 12 1989-91 ..... Graduate Assistant, Pittsburgh N.Y. Jets 3 1992..... Wide Receivers, Pittsburgh Philadelphia 9 1993-94 ..... Offensive Quality Control, Kansas City Chiefs Pittsburgh 1995-98 ..... Quarterbacks, Kansas City Chiefs San Francisco 6 1999...... Quarterbacks, Green Bay Packers Seattle 6 2000-04 ..... Offensive Coordinator, New Orleans Saints Tampa Bay 3 2005..... Offensive Coordinator, San Francisco 49ers Tennessee 2 2006-18 ..... Head Coach, Green Bay Packers Washington 2020-24 ..... Head Coach, Dallas Cowboys Totals 170 104

#### HEAD COACHES $\mathbf{\star}$

MIKE McCARTHY (170-104-2, 18th Year, 45-27 with Dallas) The Dallas Cowboys named Mike McCarthy the ninth head coach in franchise history on Jan. 8, 2020, and he has led the franchise to three consecutive playoff appearances for the first time since 1991-96. He also won 12 games in each of the last three seasons, the first time Dallas posted three consecutive 12-win seasons since 1993-95. The Cowboys 39 regular season wins since 2021 are the second-most in the NFL during the last three-plus years, trailing only Kansas City (42).

McCarthy is in his 18th year as a head coach - 13 with Green Bay and four with Dallas - along with 13 years as an assistant coach in the NFL, including six as an offensive coordinator.

As a head coach, McCarthy has racked up a 170-104-2 regular season coaching record, and he owns the third-most wins (tied 15th all-time) among active NFL coaches. His teams have qualified for the postseason 12 times, won six NFC North Division titles, two NFC East titles, made four NFC Championship Game appearances and took home a Super Bowl XLV championship held at AT&T Stadium in Arlington, Texas, following the 2010 NFL season.

In 2023 McCarthy led the charges of a team that finished 12-5 for the third straight season. En route to the team's third straight playoff berth, the Dallas offense led the league in points-per-game (29.9) while the Cowboys finished with a +10 turnover differential for the third consecutive season. During his time in Green Bay, McCarthy was known as a prolific offensive mind and the primary play-caller for the Packers. McCarthy's offense finished fourth in the NFL in total offense and third in points-per-game through his 14-year stint with the club.

McCarthy is only the fourth head coach in NFL history to lead a single franchise to eight-or-more consecutive playoff appearances, joining Tom Landry, Chuck Noll and Bill Belichick. Those eight ap-pearances from 2009-16 were more than the rest of the NFC North Division combined over that span (Minnesota, three; Detroit, three; Chicago, one).

McCarthy's nine playoff appearances overall are the most by a Packers coach since the NFL postseason began in 1933, and he guided the Packers to a franchise-record fourth consecutive division title in 2014. With the victory over Dallas in the 2016 playoffs, Mc-Carthy surpassed Vince Lombardi and Mike Holmgren for the most playoff victories in team history (10).

DAN CAMPBELL (32-34-1, 5th Year, 27-27-1 with Detroit)

5 0

3 0

1

5 0

4 0

3 0

5 0

4

2 0

6 0

0

0

2

0.375

0 800

0.750

0 643

0.200

0.667

0 545

0.429

0 500

0.538

0.620

Dan Campbell, who is in his fourth year with Detroit, was named the Lions 28th head coach on Jan. 20, 2021, marking the fifth former Lions player to be named head coach. Campbell has 26 years of NFL experience into the new role, including 15 years as a coach and 11 as a player.

In 2023 Campbell steered the Lions to a historic season, claiming their first division championship since 1993 and advancing to their first NFC Championship since 1991. The 12-5 campaign tied the single-season franchise record for wins in a season.

Detroit's 2023 playoff berth was marked by firsts, including the first time Detroit hosted multiple playoff games in the same season and the first time claiming multiple playoff victories in the Super Bowl era

Prior to landing in Detroit, Campbell was the assistant head coach/tight ends coach for the New Orleans Saints from 2016-20. During his tenure with New Orleans, the club captured four NFC South division titles, ranked first in the NFL in points scored (2,361), touchdowns (277) and net yardage (31,147)

In 2015 Campbell became the Miami Dolphins interim head coach, where he took over a 1-3 Dolphins squad and led the club to victories in his first two games. The Dolphins finished 5-7 under Campbell that season.

Prior to taking over the interim role, Campbell coached the Dolphins tight ends in 2011, after initially joining the Dolphins in 2010 as a coaching intern.

Campbell entered the NFL coaching ranks following an 11-year playing career with the New York Giants (1999-2002), Dallas Cowboys (2003-05), Detroit Lions (2006-08) and New Orleans Saints (2009). Originally a third round selection by the Giants (1999) Campbell appeared in 114 total career games (76 starts) and caught 91 passes for 934 yards and 11 touchdowns. He was a member of the Giants team that appeared in Super Bowl XXXV.

A native of Clifton, Texas, Campbell was a four-year letterman at Texas A&M, where he majored in agricultural development. Campbell and his wife, Holly, have a son, Cody, and a daughter, Piper.

## ★ PLAYER HIGHLIGHTS VS. DET ★

#### Brandon Aubrey - K

Connected on two field goals from 43 and 51 yards out while also nailing two extra point attempts in 2023 against Detroit.

#### Jake Ferguson - TE

Recorded four receptions for 33 yards in his most recent game against the Lions last season.

#### Eric Kendricks - LB

Registered 91 tackles, 3.0 sacks, two interceptions, six quarterback pressures, seven tackles for loss and six passes defended across 13 games against Detroit.

#### CeeDee Lamb - WR

Reeled in 17 receptions for 297 yards and one touchdown across two games against the Lions. In his last match up with Detroit, he caught 13 passes for 227 yards and a 92-yard touch-down.

#### Osa Odighizuwa - DL

Tallied two tackles and two quarterback pressures in his last appearance against Detroit.

#### Dak Prescott - QB

Boasts a perfect 5-0 record against Detroit, completing 106of-156 passes (67.9%) for 1,463 yards and 11 touchdowns with one interception.

### ★ 2024 STAT COMPARISON ★

(league ranking)							
Record	Cowboys 3-2	Lions 3-1					
Scoring Avg. (NFL rank)	23.4 (15)	26.0 (7)					
Opp. Scoring Avg. (NFL rank)		20.5 (10)					
Total Off. (NFL rank) Rushing Off. (NFL rank)	353.6 (12) 82.0 (31)	397.0 (3) 151.3 (6)					
Passing Off. (NFL rank)	271.6 (2)	245.8 (7)					
Total Def. (NFL rank)	329.4 (15)	349.0 (22)					
Rushing Def. (NFL rank) Passing Def. (NFL rank)	135.0 (24) 194.4 (11)	90.8 (4) 258.3 (27)					
Kickoff Return Avg.	27.8 (8)	26.8 (14)					
Punt Return Avg.	19.2 (1)	8.7 (20)					
Turnover Margin Penalties	-1 (19t) 43 (3t)	+1 (11t) 31 (14t)					
Penalty Yards	331 (6)	307 (7)					

### ★ ALL-TIME STAT COMPARISON

This week's match-up marks the 29th regular season game between Dallas and Detroit. Below is a brief look into the stats of the series:

	TEAN	I TOTALS		
	<u>Co</u>	wboys	Lio	<u>ns</u>
Wins				
Points				34
Total Net Yards	9,	991	8,40	
Net Rushing Yards		454	2,9	
Net Passing Yards	6,	537	5,4	56
SING	E-GA	МЕ ТЕАМ-НІ	GHS	
		wbovs		ons
Points	44	12/15/19	39	12/31/06
Total Net Yards				10/27/13
Net Rushing Yards	197	9/14/86	213	12/11/60
Net Passing Yards	452	9/15/85	480	10/27/13
			шсц	c

SINGLE-GAIVE INDI	SINGLE-GAME INDIVIDUAL HIGHS						
Cowboys	Lions						
Passing Y	Passing Yards						
444 - D. Prescott 11/17/19							
Rushing Y	ards						
152 - E. Elliott 9/30/18	194 - B. Sanders 9/14/94						
Receiving Yards							
227 - C. Lamb 12/30/23	329 - C. Johnson 10/27/13						

## 🗧 SERIES HISTORY 🗲

Dallas and Detroit have squared off 31 times, including playoffs, with Dallas holding a 19-12 advantage. Dallas has won the last six meetings, including postseason. The teams have faced each other three times in the playoffs with Dallas winning two. Below is a brief look into each game of the series:

Date 12/11/60 10/13/63 9/15/68 12/26/70** 10/30/72 10/6/75 10/30/77 11/15/81 9/15/85 9/14/86 11/8/87 10/27/91 1/5/92** 11/8/92	Loc. Det Dal Dal Dal Det Det Det Det Det Det Det Det Det Det	Dal W/L W W W W W L L U L L W	Score 14-23 17-14 59-13 59-13 28-24 36-10 37-0 24-27 21-26 31-7 17-27 10-34 6-38 37-3	Date 10/19/03 10/31/04 11/20/05 12/31/06 12/9/07 11/21/10 10/2/11 10/27/13 1/4/15* 12/26/16 9/30/18 11/17/19 10/23/22 12/30/23	Loc. Det Dal Dal Dal Dal Dal Dal Dal Dal Dal Dal	Dal W/L W W L W W L W W W W W W W W W W W W	Score 38-7 31-27 31-39 28-27 35-19 30-34 30-34 30-31 24-20 42-21 26-24 35-27 24-6 20-19
11/8/92	Det		37-3				
9/19/94 1/6/02 11/3/02	Dal Det Det	L(OT) L L	17-20 10-15 7-9	* Wild Car ** Division			

### 🖌 INSIDE THE SERIES HISTORY 🗲

The Cowboys and Lions first met in Dallas' inaugural season (1960). Since then, they have seen each other 30 more times, including three times in the playoffs.

### In the 28 regular season games of the series there have been:

- Thirteen games decided by double-digits
- Thirteen games decided by less than a touchdown
- Two six-game winning streaks by Dallas
   Two three-game losing streaks by Dallas
- A 46-point win by Dallas the second-largest margin of victory
- in team history at Detroit (9/15/68) \* A 24-point loss by Dallas at Detroit (10/27/91)
- \* One overtime game 17-20 in Dallas (9/19/94)
- \* One shutout by Dallas a 37-0 win (10/30/77)
- Three playoff games two wins by Dallas, one loss
   One season opener
- An 11-3 record for the Cowboys when playing in Dallas

### ★ FIRST TIME, LAST TIME 🤉

The first time these two teams met, Dallas was looking to pull off its first win of its inaugural season. The season finale, played in Detroit on Dec. 11, 1960, would not provide the Cowboys with their first ever win as they fell to the Lions 14-23 in front of 43,272.

The last time these two teams met was Dec. 30, 2023. The Cowboys topped Detroit 20-19 at home in front of 93,731 fans at AT&T Stadium. CeeDee Lamb reeled in a career-high 13 receptions for 227 yards and a score. Detroit scored a touchdown with 23 seconds left and opted to go for a two-point conversion to win the game. After two plays that resulted in penalties, Dallas held the Lions on their third two-point attempt, resulting in the Cowboys 11th win of the season.

### 🛨 ROAD WARRIORS 🖈

Dallas is 3-0 on the road in 2024 after winning just three away games in 2023. Since 2000, the Cowboys have started out the season 3-0 on the road just five times. Below are those four seasons, along with the Cowboys final road and overall records:

Season	Final Away Record	Overall Record
2003	4-4	10-6
2007	7-1	13-3
2014	8-0	12-4
2016	6-2	13-3
2023	TBD	TBD

The Cowboys are one-of-five teams undefeated on the road this season, including the Atlanta Falcons, Detroit Lions, Kansas City Chiefs and Minnesota Vikings. Dallas is the only NFL team with three total road victories in 2024.

### HOME IS WHERE THE TDS ARE

Dak Prescott has proven to be one of the top quarterbacks in the league when playing at home. Since he entered the league in 2016, Prescott's 140 total touchdowns (121 passing, 19 rushing) at AT&T Stadium are the most combined passing and rushing touchdowns at home during that span:

Passing and Rushing Touchdowns at Home - NFL

	S	ince 2016		
Player	Gms	PassTD	RushTD	TotTD
Dak Prescott	60	121	19	140
Russell Wilson	60	124	7	131
Kirk Cousins	64	121	7	128
Tom Brady	54	118	6	124
Aaron Rodgers	55	116	7	123
Josh Allen	50	91	27	118

Overall, Dallas has scored 135 touchdowns in 35 games at home versus 94 touchdowns in 37 games on the road since 2020. Dallas' 135 home touchdowns lead the NFL over that span:

Overall Touchdowns at Home Since 2020 - NFL								
Team	Games	TD	TD/G	Pts/G				
Dallas	35	135	3.86	32.6				
Buffalo		130	3.61	30.1				
Detroit		121	3.36	27.7				
Philadelphia	35	110	3.14	26.5				
Green Bay		110	3.14	26.1				

### HOME COOKING

Since AT&T Stadium opened in 2009, Dallas has posted a 74-49 regular season record at home. Since Head Coach Mike Mc-Carthy arrived in 2020, the Cowboys have utilized their home field advantage, going 25-10 at AT&T Stadium, tied for the fourth-most home wins in the NFL since 2020:

### NFL Team Home Wins Since 2020

	1101110 1111					
Team	Games	W	L	Т	Win %	
Buffalo	36	29	7	0	.806	
Kansas City	36	28	9	0	.757	
Green Bay	35	26	9	0	.743	
Dallas		25	10	0	.735	
Miami	37	25	12	0	.676	

### POINT MEN AT HOME ★

Dallas lit up the 175-foot scoreboard at AT&T Stadium in 2023, as it led the NFL with 37.4 points-per-game at home. The Cowboys scored 299 total points at home in 2023, a single-season franchise record and the fifth-most home points in a single NFL regular season. Since Head Coach Mike McCarthy arrived in 2020, Dallas is

averaging 32.6 points-per-game at home, most in the NFL during that span: Points-Por-Gamo at Homo - NEL 2020-24

Points-Per-Game at Home - NFL 2020-24						
Team	PPG	Team	PPG			
		Baltimore				
Buffalo		Philadelphia				
		Green Bay				



### ★ AT&T STADIUM RECORD...

The Dallas Cowboys are in their 16th regular season calling AT&T Stadium home. Dallas' first game at the venue was on Sept. 20, 2009 - a 31-33 loss to the N.Y. Giants. The club's first win

came a week later with a 21-7 decision over Carolina. Dallas was 8-0 at AT&T Stadium in 2023, and before losing to New Orleans in Week 2 of 2024, they held a 16-game win streak at home, the second-longest home win streak in franchise history (18 from 1970, 81) Dallas issued the New England Dataiste as the (18 from 1979-81). Dallas joined the New England Patriots as the only teams since 2000 to win at least 16 straight regular season home games. Below is a breakdown of the club's record at AT&T Stadium:

Regular se Postseasor Overall	ason າ		Post
October November December			3-3
Playing at noon Playing at 3:30 Playing in prime ti	me		1-3 2-0
Saturday Sunday			2-0 1-3
Fully open stadiun Roof open, doors	n closed	50-30 12-11 2-5 10-3	3-3
Playing against th Playing against th Playing against th			1-0 2-3
TeamWArizona0Atlanta3Baltimore1Buffalo1Carolina2Chicago2Chicago2Cincinnati2Cleveland1Denver0Detroit5Green Bay0Houston2Indianapolis2	Team-b           Pct           3         .000           1         .750           1         .500           1         .667           2         .500           0         1.000           1         .500           1         .667           2         .000           1         .833           3         .000           0         1.000           0         1.000           0         1.000	y-team TeamWMinnesota.1New England.1New Orleans.2N.Y. Giants.10N.Y. Jets.1Philadelphia.9Pittsburgh.1San Francisco.1Seattle.3Tampa Bay.3Tennessee.0Washington.11	L Pct 1 .500 3 .400 5 .667 1 .500 6 .600 1 .500 1 .500 2 .600 1 .750 2 .000 4 .733
Jacksonville1 Kansas City1 LA Chargers0 LA Rams4 Las Vegas2 Miami2	1 .500 0 1.000 2 .000 1 .800 1 .667 0 1.000	Postseason Detroit1 Green Bay0 Philadelphia1 Seattle1 San Francisco0	0 1.000 2 .000 0 1.000 0 1.000 1 .000

Dallas finished 2023 with an 8-0 record at AT&T Stadium in 2023. It marked just the fourth time in franchise history that Dallas went undefeated at home, joining the 1980, 1981 and 1969 teams.

### Undefeated Seasons at Home – Dallas Cowboys

<b>Season</b> 2023 1981 1980	Wins 8 8 8	Wins 8 8 8		
1969	8 6	8 4	8-0 6-0-1	

Dallas' offense has averaged 400.6 yardsper-game at AT&T Stadium since 2020, most in the NFL.



The Cowboys have intercercepted 39 passes at home since 2020, tied for most in the NFL.

Dallas is average ing 281.1 passing yards-per-game at

home since 2020, first in the NFL.

### $\star$ THE DALLAS COWBOYS - A CHAMPIONSHIP TRADITION $\star$

SUPER BOWL CHAMPIONSHIPS	
New England Patriots	
San Francisco 49ers5	
Green Bay Packers 4	
New York Giants 4	
Denver Broncos3	
Kansas City Chiefs 3	
Oakland Raiders3	
Washington Commanders 3	

POSTSEASON GAMES	
DALLAS COWBOYS67Pittsburgh Steelers64Green Bay Packers63San Francisco 49ers62New England Patriots59StL/LA Rams54Minnesota Vikings52	

### SUPER BOWL APPEARANCES

New England Patriots	. 11
DALLAS COWBOYS	
Pittsburgh Steelers	8
Denver Broncos	8
San Francisco 49ers	8
Kansas City Chiefs	6
Green Bay Packers	5
Miami Dolphins	
New York Giants	
Oakland Raiders	
Washington Commanders.	5

#### CONSEC. POSTSEASON APPEARANCES

New England Patriots (2009-19)..11 DALLAS COWBOYS (1975-83) ..9 Indianapolis Colts (2002-10) .....9 DALLAS COWBOYS (1966-73) ..8 Pittsburgh Steelers (1972-79)..8 Los Angeles Rams (1973-80) ...8 San Francisco 49ers (1983-90)....8

### POSTSEASON VICTORIES

Sall Flancisco 49615	
New England Patriots	37
Green Bay Packers	
DALLAS COWBOYS	.36
Pittsburgh Steelers	36
StL/LA Řams	
Oak/LV Raiders	25
New York Giants	25
Philadelphia Eagles	25
1 0 0	

### CONSECUTIVE WINNING SEASONS

DALLAS COWBOYS (1966-85) ...20 New England Patriots (2001-19) .19 Oakland Raiders (1965-80) ... 16 San Francisco 49ers (1983-98). 16 Chicago Bears (1930-44) ..... 15 Green Bay Packers (1934-47)...14

### POSTSEASON APPEARANCES

DALLAS COWBOYS	.36
Green Bay Packers	36
Pittsburgh Steelers	34
New York Giants	
Cle./StL/LA Rams	32
Minnesota Vikings	31
Philadelphia Eagles	30
Indianapolis Colts	
San Francisco 49ers	
New England Patriots	28
Chicago Bears	27

#### ALL-TIME REGULAR SEASON WINNING %

DALLAS COWBOYS	0.577
Green Bay Packers	0.572
Baltimore Ravens	0.569
Chicago Bears	0.556
New England Patriots	0.554
Miami Dolphins	0.553
Kansas City Chiefs	0.550

40 SEASO .500-OR	NS C		POSTS	36 EASON RANCES	2( DIVIS TITI	ION	NF Cham Game		SHIP	8 NF Champic	C	5 SUPER Champio	BOWL
1966         19           1967         11           1968         19           1969         19           1970         19           1971         19           1972         19           1973         19           1975         19           1976         19           1977         20           1978         20           1980         20	992 993 994 995 996 998	2009 2011 2012 2013 2014 2016 2017 2018 2019 2021 2022 2023	1966 1967 1968 1969 1970 1971 1972 1973 1975 1976 1977 1978 1979 1980 1981 1982 1983 1983	1991 1992 1993 1994 1995 1996 1998 1999 2003 2006 2007 2009 2014 2016 2018 2021 2022 2023	1966 1967 1968 1970 1971 1973 1976 1977 1978 1979 1981 1985	1992 1993 1994 1995 1996 1998 2007 2009 2014 2016 2018 2021 2023	1966 1967 1970 1971 1972 1973	1975 1977 1978 1980 1981 1982	1992 1993 1994 1995	1970 1971 1975 1977 1978	1992 1993 1995	1971 1977	1992 1993 1995



### PRO BOWL COWBOYS

 $\star$ 

Over the last decade, Dallas has selected 15 players in the NFL Draft that have gone on to make at least one Pro Bowl - the most in the NFL over that span. Baltimore has selected the second-most with 12 Pro Bowl draft picks since 2014. Since 1989 Dallas has sent 61 different players to the Pro Bowl, and of those, Dallas drafted 43.

### COWBOYS PRO BOWL DRAFT PICKS SINCE 2014 (BY YEAR DRAFTED)

2014: Zack Martin (9)\* 2014: DeMarcus Lawrence (4) 2015: Byron Jones (1)\* 2016: Dak Prescott (3) 2016: Ezekiel Elliott (3)\* 2016: Jaylon Smith (1) 2018: Leighton Vander Esch (1)\* 2019: Tony Pollard (1) \*First round picks



2020: Tyler Biadasz (1) 2020: Trevon Diggs (2) 2020: CeeDee Lamb (3)\* 2021: Micah Parsons (3)\* 2022: DaRon Bland (1) 2022: Jake Ferguson (1) 2022: Tyler Smith (1)\*

 $\star$ 

### DAK PRESCOTT NOTES





### ★ 30K CLUB ★

In Week Three against Baltimore (9/22), Dak Prescott surpassed 30,000 career passing yards. Prescott has the seventh-most passing yards in an NFL player's first 119 career games:

#### Most Passing Yards in First 119 Career Games NFL History

NFL HISTOLY				
Player, Team	PassYds			
Matthew Stafford, Det	33,063			
Dan Marino, Mia	31,416			
Kurt Warner, StL	31,309			
Kirk Cousins, Was/Min	31,147			
Peyton Manning, Ind	30,993			
Jared Goff, LAR/Det	30,953			
Dak Prescott, Dal	30,883			
Matt Ryan, Atí	30,868			

### MOVING UP THE CHARTS

Dak Prescott has thrown for 300-plus yards in two games during 2024. Prescott's 28 career games with at least 300 yards through the air are second in Cowboys history:

Player Tony Romo	Games
Dak Prescott	28
Troy Aikman Danny White	13

Prescott has two 300-yard games in 2024 and is one-of-four quarterbacks in 2024 to have multiple 300-yard passing games, joining C.J. Stroud, Joe Burrow and Caleb Williams.

### 🛧 DOWN FIELD DAK 🖈

Dak Prescott pushed the ball down the field in 2023, tying for fourth in the league with 62 big play (20+ yards) passes. Through five games in 2024, Prescott has continued to seek out big plays in the passing game, as his 16 completions of 20-plus yards are tied for third in the NFL:

Big Play Passes - NFL 2024

Player	20+ Comp	Player	20+ Comp
Brock Purdy, SF	20 ·	Kirk Cousins, Atl	
Sam Darnold, Min		Trevor Lawrence,	
Dak Prescott, Dal		Matthew Stafford,	LAR 15
Josh Allen, Buf		C.J. Stroud, Hou.	15

### 🖌 DAK TO THE FUTURE 🔸

Now in his ninth pro season, Dak Prescott ranks first in completion percentage (66.9%), second in passing touchowns (210), third in completions (2,720), attempts (4,064), passing yards (30,883) and fourth in wins (76) in team history:

All-Time QB Chart

Dallas Cow	boys
WINS AS STARTER	2
Troy Aikman	94
Roger Staubach	85
Tony Romo	78
Dak Prescott	76
Danny White	62

PASSING YAR	DS
Tony Romo	. 34,183
Troy Aikman	32,942
Dak Prescott	30,883
Roger Staubach	22,700
Danny White	21,959

PASSING TOUCHDOWNS

#### ATTEMPTS

4,715
4,335
4,064
2,958
2,950

COMPLETIONS				
Troy Aikman	2,898			
Tony Romo	2,829			
Dak Prescott 2,720				
Danny White	1,761			
Roger Staubach	1,685			

Dak Prescott	66.9%
Tony Romo	65.3%
Troy Aikman	61.5%
Danny White	59.7%
Roger Staubach	57.0%

### LEADING THE CHARGE

Over the last four seasons, the Cowboys are scoring 27.3 offensive points-per-game when Dak Prescott is under center, second-most in the NFL by any quarterback with 25-or-more starts since 2021:

### Offensive Points-Per-Game With Starting Quarterback

NFL - 2021-24				
QB, Team	GS	PPG		
Brock Purdy, SF	26	28.5		
Dak Prescott, Dal	50	27.3		
Josh Allen, Buf	55	26.7		
Lamar Jackson, Bal	45	25.8		
Patrick Mahomes, KC	55	25.4		



Dak Prescott completed four passes of 25-plus yards in Week Five at Pittsburgh (10/6), tied for the second-most completions of 25-plus yards in Week Five, trailing only Chicago's Caleb Williams (five).

### DAK PRESCOTT NOTES, CONT.

### ★ DAK'S RECORD WHEN... 🕆

Since taking over as Dallas' starting quarterback in 2016, Dak Prescott has compiled a 76-43 regular season record in 119 career starts, and he is 2-5 in the postseason. Below is a look at Prescott's record under several different circumstances:

Playing at home: Playing on the road:	<b>Regular</b> 43-17 33-26	<b>Post</b> 1-3 1-2
Playing indoors: Playing outdoors:	40-17	1-3 1-2
Playing against the NFC East: Playing against the NFC (non- Playing against the AFC:		2-5
Playing on Thursday: Playing on Saturday Playing on Sunday: Playing on Sunday night Playing on Monday night:		1-1 0-4 1-0
Playing on artificial turf: Playing on natural grass:		1-3 1-2
Offense totals over 400 yards: Throws for over 300 yards: Throws for 200-299 yards: Attempts 30 passes-or-more		1-2 1-2 1-3 2-5
Throws only one touchdown: . Throws more than one touchdo Completes 65.0%-or-more of h Averages more than 7.0 yards- Has more than one Big Play (2)	own:	1-3 1-2 2-1 1-2 2-2
Throws no interceptions: Throws one interception: Throws more than one interception at least 100.0 passer		1-1 1-2 0-2 1-1
Commits no turnovers	43-10	1-1
Against teams with winning red Against teams with .500 record Against teams with losing reco	cord:	1-5 1-0
Has between one-five rush attempts Has five-or-more rush attempts	empts 49-34 s 26-9	0-4 2-1
Sacked one time-or-less: Sacked more than once:		2-2 0-3
September: October: November: December: January:		2-5
Team-team-team-team W L Pct	oy-team Team W	L Pct
Arizona       1       2       .333         Atlanta       3       1       .750         Baltimore       1       1       .500         Buffalo       0       2       .000         Carolina       2       1       .667         Chicago       2       1       .667         Cincinnati       1       0       1.000         Cleveland       2       1       .667         Denver       0       2       .000         Detroit       5       0       1.000         Green Bay       1       3       .250         Houston       1       1       .500         Jacksonville       1       1       .500         Kansas City       1       1       .500         LA Chargers       2       1       .667         LA Rams       2       .500       Las Vegas	Minnesota       2         New England       2         New Orleans       2         N.Y. Giants       13         N.Y. Jets       1         Philadelphia       9         Pittsburgh       2         San Francisco       2         Seattle       1         Tampa Bay       2         Tennessee       1         Washington       11         Postseason       0         Green Bay       0         L.A. Rams       0         San Francisco       1	1         .667           1         .667           2         .500           2         .867           1         .500           4         .692           0         1.000           1         .667           3         .250           2         .500           1         .500           2         .500           1         .500           2         .846           2         .000           1         .000           2         .000           1         .000           2         .000           1         .000           2         .000
Miami 1 1 .500	Tampa Bay 1	0 1.000

### 🛛 QB WINS ★

In his ninth season as the Dallas Cowboys quarterback, Dak Prescott has proven to be a winner, as his 76 regular season victories are fourth in team history and rank third among NFL quarterbacks since 2016:

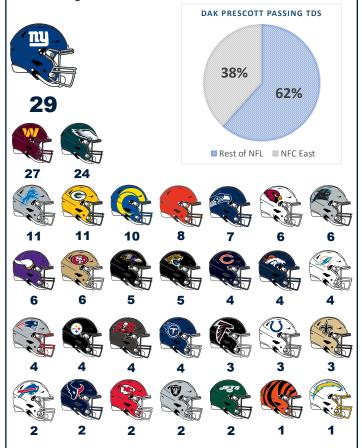
Wins by Starting NFL QB - 2016-23				
Player	W	L	Т	Win%
Tom Brady, NE/TB	79	31	0	.718
Patrick Mahomes, KC	79	22	0	.782
Dak Prescott, Dal	76	43	0	.639
Aaron Rodgers, GB/NYJ	70	39	1	.641
Jared Goff, LAR/Det	69	51	1	.574
Russell Wilson, Sea/Den	69	54	1	.560

Since 2016, Prescott has more wins against his division than any other NFL quarterback, going 33-8 in games he has started against the NFC East:

Player Wins	Player Wins
Dak Prescott, Dal 33	Patrick Mahomes, KC 31
Tom Brady, NE/TB 31	Aaron Rodgers, GB/NYJ 27

### PRESCOTT TDs BY TEAM

Dak Prescott has thrown a touchdown pass against all 31 NFL teams in the regular season. He is the 30th quarterback in NFL history to throw at least one touchdown pass against 31-or-more opponents. Below is a team-by-team breakdown of his touchdowns through the air:



Prescott has added 14 passing touchdowns in his postseason career. Below is a team-by-team breakdown of his postseason touchdowns through the air:



### DAK PRESCOTT NOTES, CONT.

### $\star$ LEADING THE WAY $\gamma$

Dak Prescott has aired it out early in 2024, as his 191 pass attempts are second in the NFL. Prescott has also racked up a plethora of yards, also second in the NFL with 1,424 passing yards in 2024:

#### NFL Passing Yards - 2024

QB, Team	Comp	Att	Comp%	PsYds	
Geno Smith, Sea	143	199	71.9%	1,466	
Dak Prescott, Dal	125	191	65.4%	1,424	
C.J. Stroud, Hou	122	177	68.9%	1,385	
Brock Purdy, SF	103	157	65.6%	1,374	
Kirk Cousins, Atl		177	67.2%	1,373	

### r QB RATINGS AT 100.0 $^\circ$

In 2023 Prescott had 11 games with a 100.0 rating, most in the NFL. Thus far in 2024, Prescott has recorded a 100.0 passer rating in one contest. Overall, he has 62 career games with a 100.0 passer rating, second in team history:

100.0 QB Rating Games - Cowboys History				
Player Ga	mes	Player	Games	
Tony Romo	67	Roger Staubach	37	
Dak Prescott		Danny White	33	
Troy Aikman		2		

Prescott's 11 games in 2023 also tied his franchise record that he set in 2016 for the most 100.0 rating games in a season.

Prescott's 62 career games with a least a 100.0 rating from 2016-24 are the second-most 100.0 rating games by a quarterback in his first nine seasons in NFL history:

100.0 QB Rating Games - First Nine Seasons				
Player	Games	Seasons		
Russell Wilson	74	2012-20		
Dak Prescott	62	2016-24		
Matt Ryan	61	2008-16		
Patrick Mahomes	54	2018-24		

### PRESSURE IS PRIVELEGE

When opponents bring five-or-more pass rushers in 2024, Dak Prescott has completed 58.1% of his passes for 209 yards and two touchdowns, a 95.5 passer rating against the blitz that ranks fifth in the NFL, per *Pro Football Focus*:

Passer Rating Against the Blitz - NFL 2024							
QB, Team	Čomp	Att	Comp%	TD	INT	Rtng	
Joe Burrow, Cin	23	35	65.7%	2	0	121.4	
Jayden Daniels, Was	14	25	56.0%	1	0	110.8	
C.J. Stroud, Hou	29	46	63.0%	1	0	102.5	
Kyler Murray, Ari	21	34	61.8%	2	0	99.9	
Dak Prescott, Dal		43	58.1%	2	0	95.5	

Prescott's 58.1 completion percentage against the blitz in 2024 is also seventh in the NFL. He led the league in completion percentage against the blitz in 2023 (60.1%).

### THIRD DOWN DARLING

Dak Prescott's ability to make the play that extends the drive on third down should not be overlooked, especially in passing situations. In 2023 Prescott led all NFL quarterbacks in completion percentage (69.0%) and passer rating (116.7) on third down.

In 2024 Prescott has the fourth-highest passer rating (110.7) on third down (min. 20 third down pass attempts):

### Third Down Passer Rating - 2024 NFL QBs

min. 20 third down pass attempts						
Player	Att.	Comp	Pct%	TD	INT	Rtng
Joe Burrow, Cin	39	27	69.2%	5	1	125.5
Kirk Cousins, Atl	42	29	69.0%	3	0	114.4
Jayden Daniels, Was	37	27	73.0%	2	1	112.2
Dak Prescott, Dal		29	65.9%	2	0	110.7
Kyler Murray, Ari	31	21	67.7%	2	0	109.6

### TOUCHDOWNS GALORE

Dak Prescott led the NFL with 36 touchdown passes in 2023, becoming the first quarterback in Cowboys history to lead the NFL in passing touchdowns outright. Roger Staubach tied the league lead (23) in 1973.

Through five games in 2024, Prescott's eight touchdown passes are tied for fifth in the NFL:

Passing Touchdowns - NFL 2024							
Player, Team	Pass TD	Player, Team	Pass TD				
Joe Burrow, Cin	12	Josh Allen, Buf	8				
Sam Darnold, Min	11	Kirk Cousins, Atl	8				
Baker Mayfield, TB	11	Derek Carr, NO	8				
Lamar Jackson, Ba	9	Jordan Love, GB					
Dak Prescott, Dal.	8						

### C QBS MULTIPLE TOUCHDOWNS

Dak Prescott had 11 multi-passing touchdown games in 2023, tied with Jordan Love for most in the NFL and tied for second in single-season franchise history:

### Multi-Passing Touchdown Games in a Season

Player, Season	Games	Player, Season	Games
Tony Romo, 2007		Tony Romo, 2014	11
Dak Prescott, 2023 11		Tony Romo, 2011	11
Dak Prescott, 2021.	11	-	

Prescott has three multi-touchdown game in 2024, and his 66 career games with two-or-more touchdown passes rank second in team history behind Tony Romo (79).

Prescott also recorded three-or-more touchdown passes in six games in 2023, most in the NFL. Prescott's 36 career three-touchdown games rank second in franchise history:

Three Passing Touchdown Games - Dallas Cowboys						
Player	Games	Player	Games			
Tony Romo	40	Roger Staubach Don Meredith	17			
Dak Prescott	36	Don Meredith	14			
Danny White		Troy Aikman	20			

Prescott threw four touchdowns in four games in 2023, most in the NFL. His 11 career games with four scores through the air are the most in franchise history:

Four Passing Touchdown Games - Dallas Cowboys						
Player Dak Prescott	Games	Player Don Meredith	Games			
Dak Prescott		Don Meredith	6			
Tony Romo		Trov Aikman	3			
Danny White	8	Craig Morton	2			

### 🕇 COMPLETE CONTROL ★

Dak Prescott led the league with a 69.5 completion percentage in 2023. In Week Four at the New York Giants (9/26), Prescott completed 81.5% of his pass attempts, the eighth game since 2021 where he completed at least 80.0% of his attempts, most in the NFL since the 2021 season:

#### Games with 80.0% Completion Percentage - NFL 2021-24 Player, Team Games | Player, Team Games

Trevor Lawrence, Jax ......5 Lamar Jackson, Bal ......5

Joe Burrow, Cin.....5

Player, Team Games Dak Prescott, Dal			
Tua Tagovailoa, Mia6 Kyler Murray, Ari5	Player, Team		
Tua Tagovailoa, Mia6 Kyler Murray, Ari5	Dak Prescott, Dal	8	
Kyler Murray, Ari5	l Tua Tagovailoa. Mia.	6	
	Kvler Murrav. Ari	5	
Jared Goff, Det	Jared Goff, Det	5	

### DAK PRESCOTT NOTES, CONT.

### $\star$ AIR IT OUT $\star$

Dak Prescott started out the year aggressive in his decision making in 2024, pushing the ball downfield in an effort to pick up chunk plays for the offense. Prescott is averaging 8.1 air yardsper-attempt in 2024, the ninth-highest mark in the NFL and the fourth-highest in his career:

Air Yards-Per-Attempt - NFL 2024

min. 80 attempts					
Player	AY/Att	Player	AY/Att		
Player Brock Purdy, SF	10.2	Kyler Murray, Ari	8.5		
Jordan Love, GB	9.6	Caleb Williams, Chi	8.2		
Trevor Lawrence, Jax .	9.5	Derek Carr, NO	8.2		
Sam Darnold, Min	9.1	Dak Prescott, Dal	8.1		
Josh Allen, Buf	8.9	Will Levis, Ten	7.7		

Below is a year-by-year breakdown of Prescott's air yards-perattempt:

#### Dak Prescott Air Yards-Per-Attempt, Career Breakdown

Year	Att	Air Yds	AY/Att
2016	459	3.743	8.2
2017	490	3,950	8.1
2018		3,973	7.6
2019		5,587	9.4
2020 (five games	s)222	1,762	7.9
2021	<u>596</u>	4,629	7.8
2022		3.223	8.2
2023		4,579	7.8
2024		1,549	8.1

### **PRIMETIME PRESCOTT**

Dak Prescott has shined under the lights in crucial primetime games. Prescott has a 26-11 (.703) career record in primetime games, one-of-four quarterbacks with a winning percentage of .700-or-higher in primetime starts since 1970 (minimum 25 starts):

All-Time Win Percentage in Primetime - NFL QBs

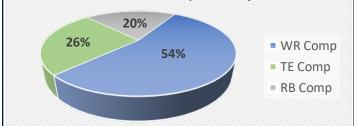
Since 1970						
Player V	V L	Т	Win%			
Steve Young, SF 2	3 7	0	.767			
Joe Montana, SF 2		0	.733			
Peyton Manning, Ind/Den 4	7 18	0	.723			
Dak Prescott, Dal 2	6 11	0	.703			

### $\star$ pass distribution $\star$

In 2024 Dak Prescott has completed 125-of-191 passes for 1,424 yards, eight touchdowns and four interceptions. Below is a breakdown of Prescott's targets by position and player in 2024:

<b>Com</b>   WR67 TE32	' E	<b>Pos</b> i <b>'ds</b> 883 805	ition E TD 6 0	RB	<b>omp.</b> 25	<b>Yds</b> 236	<b>TD</b> 2
	Cmp 25 22 20 11 9 9	r Brea Yds 378 229 247 101 91 105 56	<b>kdow</b> <b>TD</b> 2 0 2 2 1 1 0	n by Comple Player H. Luepke E. Elliott J. Brooks B. Spann-F D. Vaughn T. Smith	Cmp 7 6 4 ord2 1	<b>Yds</b> 91 36 62 20 8 0	<b>TD</b> 00000000





### 🕆 RUSH + PASS TDs ★

Dak Prescott threw two touchdowns and rushed for a score in Week Three against Baltimore (9/22). It was his 21st game with a rushing touchdown and passing touchdown in the same game, most in franchise history:

Games with Rushing TD + Passing TD - Cowboys History					
Player	Games	Player	Games		
Dak Prescott	21	Don Meredith	10		
Roger Staubach	14	Danny White	8		

Prescott's 21 career games with a rushing touchdown and passing touchdown are also the second-most since he was drafted in 2016:

Games with Rushing TD + Passing TD - NFL Since 2016					
Player	Games	Player	Games		
Josh Allen, Buf	37	Kyler Murray, Ari	19		
Dak Prescott, Dal	21	Lamar Jackson, Bal			
Jalen Hurts, Phi	19	Russell Wilson, Sea/I	Den15		

### $\star$ FOURTH QUARTER WINS $\star$

Since taking over as the Dallas Cowboys starting quarterback in 2016, Dak Prescott has engineered his share of fourth quarter wins for the club. Included in his 76 regular season wins as a starter are 23 occasions in which he led the team to victory when the club was tied or trailing in the fourth quarter or overtime. Prescott's 23 wins are the second-most by a Dallas signal caller:

4th	Quarter/OT	Wins - Co	wboys

Quarterback	Wins	Quarterback	
Tony Romo	24	Roger Staubach	
Dak Prescott	<b>23</b>	Danny White	
Troy Aikman			

Below is a look at each of Prescott's 23 games in which the game was tied or the team trailed in the fourth quarter to pull out the win and his fourth quarter/overtime stats:

Date 9/18/16 10/30/16 11/13/16 12/1/16 12/1/16 9/25/17 12/10/17 12/10/17 12/1717 12/31/17 9/30/18 11/11/18 12/9/18 12/9/18 12/9/18 12/30/18 9/20/20 9/19/21 10/17/21 12/11/22 12/24/22 10/16/23 11/30/23	Opp @Was PHJit @Min TB @Ari @Oak @Phi DET @Atl PHI @Atl PHI & Atl Atl Atl Atl Atl Phi atl Atl Atl Atl Atl Atl Atl Atl Atl Atl A	Score 20-23 23-23 29-30 7-9 20-20 14-14 10-10 17-17 0-0 23-24 20-20 19-19 23-23 28-32 24-36 17-17 29-29 20-23 34-34 17-17 30-35	Time Left 10:35 10:00 0:42 14:11 9:29 6:30 15:00 2:17 7:27 1:52 10:00 3:21 1:49 7:53 3:20 4:19 7:53 3:20 4:11 7:04	<b>Att</b> 654422366146592557565	553222353734541556334	<b>Yds</b> 5662260147724599458554457245733455	0101101000110010001	Int 0 0 0 0 0 0 0 0 0 0 0 0 0 0 0 0 0 0 0	Final Score 27-23 29-23 35-30 17-15 26-20 28-17 30-10 20-17 6-0 26-24 27-20 22-19 29-23 36-35 40-39 20-17 35-29 27-23 40-35 40-37 40 40-37 40-37 40 40-37 40 40-37 40 40-37 40 40-37 40 40-37 40 40 40-37 40 40 40-37 40 40 40 40 40 40 40 40 40 40 40 40 40
				6	3				

\*italics indicate overtime and are reflected in the stats totals

Amongst all NFL quarterbacks, Prescott has the fifth-most game-winning drives from 2016-24:

Game-Winning Drives - NFL (2016-24)						
Player	Drives	Player	Drives			
Player Derek Carr Kirk Cousins Russell Wilson	29 26 25	Matthew Stafford Dak Prescott Tannehill/Roethlisbe				

\*Game Winning Drive = Fourth quarter drive that puts team ahead for the final time \*4th Quarter Comeback = Offense overcomes a deficit to win the game

### **CEEDEE LAMB NOTES**

# **Career Statistics**

**Receptions** \*most by Cowboys player in first 70 games

Receiving Yards \*most by Cowboys player in first 70 games

Games with 100 Receiving Yds \*tied for sixth in Cowboys history

# 2021 2022 2023

### 🖈 NO SILENCING THIS LAMB 🗲

CeeDee Lamb was named first-team All-Pro in 2023 after a breakout season. His 135 receptions and 1,749 receiving yards both set single-season franchise records, and he is the first player in Cowboys history with multiple seasons of 100-plus catches:

**Receptions in a Season - Cowboys History** 

Player		Season	Rec
CeeDee	Lamb	2023	135
Michael	Irvin		111
Jason W	itten		110
CeeDee	Lamb	2022	107

In addition to setting the franchise record, Lamb's 135 receptions ranked sixth in single-season NFL history:

#### **Receptions in a Season - NFL History**

Player, Team	Season	Rec
Michael Thomas, NO	2019	149
Cooper Kupp, LAR	2021	145
Marvin Harrison, Ind	2002	143
Antonio Brown, Pit	2015	136
Julio Jones, Atl	2015	136
CeeDee Lamb, Dal	2023	135

Since the start of the 2022 season, Lamb's first as the Cowboys No. 1 receiver, he leads the NFL in receptions (267) and ranks second in receiving yards (3,424) over that span.

Receptions Leaders - NFL 2022-24						
Player, Team Rec	Player, Team Rec					
CeeDee Lamb, Dal 267	Stefon Diggs, Buf/Hou 246					
Tyreek Hill, Mia 261	Michael Pittman Jr, Ind 230					
Amon-Ra St. Brown, Det. 252	Travis Kelce, KC 227					

### ★ CEEDEE's TDs ★

CeeDee Lamb is no stranger when it comes to big plays. Lamb reeled in a career-high 29 receptions of 20-plus yards in 2023, tied with Tyreek Hill for the most in the NFL.

In 2024 both of Lamb's touchdown receptions have come from 50-plus yards. Since 2023, Lamb has three touchdowns from 50-plus yards, tied for third in the NFL over that span:

50-Yard Touchdown Receptions - NFL 2023-24							
Player	50-Yd TD	Player	50-Yd TD				
Tyreek Hill, Mia			, Sea3				
Ja'Marr Chase, Cin		George Pick	ens, Pit3				
CeeDee Lamb, Dal.	3	Rashid Shah	need, NO3				
Nico Collins, Hou	3	Alec Pierce,	Ind3				

### ★ ON THE LAMB 🗲

CeeDee Lamb quickly rose to the No. 1 receiver spot for the Dallas Cowboys. Lamb had eight 100-yard performances in 2023, a single-season career-high and the second-most by a Cowboys player in a single season.

Lamb has 18 games with at least 100 receiving yards, the thirdmost 100-yard performances by a Cowboys player in his first 70 career games:

100-Yard Receiving Games Through First 71 Career Contests Cowboys History

oowboys mistory					
Player	100-Yd Gms	Player	100-Yd Gms		
Bob Hayes	20	Dez Bryant			
Michael Irvin	19	Miles Austin.			
CeeDee Lam	b18	Drew Pearso	on 10		

Below are all 18 of Lamb's 100-yard performances:

#### CeeDee Lamb Career 100-Yard Rec Games

		TUU-Tatu Nec Gaine	53
Opp, Date	Rec Yds	Opp, Date	Rec Yds
vs. Det, 12/30/23	227	vs. Phi, 12/24/22	120
at Phi, 11/5/23		at Mia, 12/24/23	
vs. LAR, 10/29/23	158	at LAC, 10/16/23	117
vs. NYG, 11/12/23.		vs. Sea, 11/30/23	
at GB, 11/13/22	150	at Min, 10/31/21	112
at NE, 10/17/21	149	vs. Atl, 9/20/20	106
vs. NÝJ, 9/17/23	143	vs. NYG, 11/24/22	106
at Jax, 12/18/22	126	at TB, 9/9/21	
vs. NYG. 10/11/20.		at Ten, 12/29/22	

### CEEDEE'S STREAKING 🕇

CeeDee Lamb has recorded at least four receptions and 50 receiving yards in 12 consecutive games, becoming the only Cowboy to produce a 12-game streak of four receptions and 50-plus yards (1991-92). Lamb's 12-game streak is also the longest active streak in the NFL:

Consecutive	Games w NFL Activ	c. + 50 Rec. Yo ks	ls

Player, Team Gam	nes	Player, Season	Games
CeeDee Lamb, Dal 12	2	Justin Jefferson, Min .	9
T.J. Hockenenson, Min1	1	Chris Godwin, TB	6

Lamb has also recorded at least four receptions in 38 consecutive games, tied for the second-longest such streak in NFL history:

Consecutive Games with Four Receptions - NFL History				
Player, Team	Games	Player, Season	Games	
Michael Thomas, NO.	43	Antonio Brown, Pit	36	
CeeDee Lamb, Dal	38	Davante Adams, GB.	35	
Julio Jones, Atl	38	Sterling Sharpe, GB.	34	

### CEEDEE LAMB NOTES, CONT.

### ★ LAMB CHOP ★

CeeDee Lamb has also racked up yards in his career. Lamb's 5,463 career scrimmage yards are the fourth-most by a wide receiver in NFL history in a player's first four seasons, trailing only Randy Moss (5,486), Michael Thomas (5,503) and Justin Jeffer-son (5,927).

Lamb led all wide receivers in 2023 with 1,862 scrimmage yards, tied for the fifth-most in a season by any NFL wide receiver:

### Scrimmage Yards by Wide Receiver in a Season

Scrm Yds
1,965
1,964
1,884
1,871
1,862
1,862

Lamb has 5,876 career scrimmage yards, tied for the eighthmost scrimmage yards by an NFL wide receiver in his first 71 career games:

### Most Scrimmage Yards in First 71 Career Games

NFL Wide Receivers			
Player			
Julio Jones	6,951	Michael Thomas	5,999
Justin Jefferson		Torry Holt	
Odell Beckham Jr	6,365	A.J. Green	5,876
Jerry Rice	6,306	CeeDee Lamb	5,876
Randy Moss	6,027	Anquan Boldin	5,835

### $\star$ Ceedee FOR 400 $\star$

CeeDee Lamb reeled in his 400th career reception Week 1 at Cleveland (9/8), becoming just the 10th player in NFL history first in Cowboys history - with 400 receptions in his first 67 career games. Lamb has the ninth-most receptions (420) through a player's first 71 games in NFL history:

Most Receptions in First 71 Career Games- NFL History				
Player, Team Rec	Player, Team Řec			
Michael Thomas, NO515	Anguan Boldin, Ari430			
Odell Beckham Jr., NYG447	Keenan Allen, LAC428			
Julio Jones, Atl445	Christian McCaffrey, Car425			
Jarvis Landry, Mia/Cle441	CeeDee Lamb, Dal420			
Cooper Kupp, LAR433	Justin Jefferson, Min418			

### YAC ATTACK

CeeDee Lamb has a dynamic ability to make defenders miss after the catch. Lamb led the NFL with 680 yards after the catch in 2023, per TruMedia, and he currently ranks 12th in 2024 with 175 yards after the catch:

### Yards After Catch - NFL 2024

Player, Team	YAC	Player, Team	YAC
Ja'Marr Chase, Cin	. 233	Alvin Kamara, NO	186
Chris Godwin, TB		Rashee Rice, KC	
De'Von Achane, Mia		Tucker Kraft, GB	180
Bijan Robinson, Atl	. 207	Justice Hill, Bal	177
Nico Collins, Hou	. 195	Javden Reed, GB	177
Rachaad White, TB	. 191	CeeDee Lamb, Dal	175

### SLOT VS. OUT WIDE ★

CeeDee Lamb has been a versatile weapon as he enters his fifth NFL season. Head Coach Mike McCarthy moves Lamb all over the field, seeing time in the slot and on the outside.

#### CeeDee Lamb - Slot vs. Outside 2024 <u>utside</u>

Slot	<u>Outside</u>
Targets: 16	Targets: 22
Receptions: 9	Receptions: 16
Receiving Yards: 88	Receiving Yards: 290
TD: 0	TD: 2

**10-PIECE** 

CeeDee Lamb reeled in at least 10 receptions seven times in 2023, most in the NFL, a single-season franchise record and tied for the second-most such games in a season in NFL history:

Games with 10	Receptions i		
Player	Games	Player	Games
Michael Thomas, 20 CeeDee Lamb, 2023		Wes Welker, 20 Andre Johnsor	

Lamb has 10 career games with double-digit catches, tied for the fourth-most 10-catch games in an NFL player's first 71 career contests:

Games with Double-Digit Catches in First 71 Career Games NFL History

Player	Games	Player	Games
Player Michael Thomas, NO	18	CeeDee Lamb, Da	al 10
Christian McCaffrey, S	SF 11	Brandon Marshall,	Den10
Julio Jones, Atl	11		

Lamb's 10 career games with at least 10 receptions rank second in franchise history:

#### Games with 10 Receptions - Cowboys History Playe

Player	Games		Player	Games
Jason Witten	11	1	Amari Cooper	6
CeeDee Lamb	10		Miles Austin	5
Michael Irvin	7		Dez Bryant	4

Below are Lamb's 10 career games with 10-plus receptions:

#### **CeeDee Lamb Games with 10-Plus Receptions**

		ido itoopti
Opp/Date	Rec.	Yds
Det, 12/30/23	13	227
@Was, 1/7/24		98
LAR, 10/29/23	12	158
Sea, 11/30/23	12	116
@Phi, 11/5/23	11	191
NYG, 11/12/23	11	151
NYJ, 9/17/23	11	143
@GB, 11/13/22	11	150
@Ten, 12/29/22	11	100
Phi, 12/24/22	10	120

### **CEEDEE'S BREAKDOWN**

Below is a chart detailing CeeDee Lamb's receptions in 2024, Pro Football Focus:

Outside Left	Between Numbers	Outside Right
0/0 (0) 60,	0 0/1 (0) 59.3	0/0 (0) 96.1
0 (0)	0 (0)	0 (0)
0 TD, 0 INT	0 TD, 0 INT	0 TD, 0 INT
0 NFL	39.6 NFL	20
2/4 (0) 92	8 0/1 (0) 59.3	1/2 (0) 92.4
66 (36)	0 (0)	65 (50)
1 TD, 1 INT	0 TD, 1 INT	1 TD, 0 INT
95.8 NFL	0 NFL	135.4 NFL 10
2/3 (0) <b>73</b>	9 12/18 (3) 62.8	2/2 (0) 74.1
13 (6)	105 (36)	22 (10)
0 TD, 0 INT	0 TD, 0 INT	0 TD, 0 INT
75.7 NFL	81.9 NFL	112.5 NFL
0/0 (0)	2/2 (0) ● 77.2	1/1 (0) 61.1
0 (0)	11 (19)	4 (7)
0 TD, 0 INT	0 TD, 0 INT	0 TD, 0 INT
0 NFL	89.6 NFL	83.3 NFL

YDS (YAC)



In addition to his playmaking ability on the perimeter, CeeDee Lamb has shown his versatility as a runner in 2024. Lamb's seven rush attempts rank third among NFL wide receivers behind only Deebo Samuel (12) and Jayden Reed (eight). Lamb's 33 rushing yards rank fourth among NFL wideouts.

### **OFFENSIVE NOTES**

### $\star$ 400-YARD GAMES $\star$

Dallas recorded has recorded 400 yards twice in 2024, most recently its season-high 445 total yards at Pittsburgh (10/6). Since 2021 Dallas has totaled 400-plus yards in 24 games, most in the NFL over that span:

#### Games with 400 Total Yards - NFL 2021-24

Team	Games		Games
Dallas	24	Philadelphia	21
Buffalo	22	Kansas City	20
San Francisco	22	Baltimore	19

### TAKE CARE (FT. COWBOYS)

One portion of Dallas' complementary football formula is its ability to take care of the ball on offense. Dallas has six turnovers in 2024.

Since the start of the 2023 season, Dallas' 22 giveaways are tied for the fourth-fewest giveaways in the NFL:

Fewest Turnovers - NFL 2023-24				
Team	то	Team	то	
Houston	20	Dallas	22	
Pittsburgh	20	Tampa Bay	22	
Cincinnati	21			

### $\star$ HALFTIME LEADS = WINS $\star$

In 2024 Dallas is 3-0 when they lead at the break and 0-2 when trailing at the half. Since 2021, the Cowboys are 31-2 when they lead at halftime, the most wins and highest win percentage (.939) when leading at half in the last three-plus seasons:

#### Most Wins When Leading at Halftime - NFL 2021-24

Team W Dallas31	L	Win%	Team W	L	Win%
Dallas31	2	.939	Kansas City27	5	.884
Buffalo28	6	.824	Baltimore26	10	.722
San Francisco 28	8	.778	Minnesota25	4	.862

### $\star$ PASS PROTECTION $\gamma$

The Cowboys offensive line includes two rookies, first round draft pick Tyler Guyton at left tackle and third round center Cooper Beebe. Despite the youth up front, Dallas' offensive line, which includes All-Pro guards in Tyler Smith and Zack Martin, have kept Dak Prescott upright.

Per *Pro Football Focus*, Dallas is allowing a pressure rate of 26.9%, third in the NFL in 2024:

Allowed Pressure Rate - PFF 2024

7				
Team	Pressures	Dropbacks	Prsr%	
Cincinnati	51	192	26.6%	
Indianapolis		165	26.7%	
Dallas		208	<b>26.9%</b>	
Carolina		190	27.4%	
New York Jets	60	212	28.3%	

### $\star$ sustaining success $\star$

The Dallas Cowboys led the league with 47 10-play drives in 2023, the most by any NFL team since the stat was tracked in 1995. Through five games in 2024, Dallas is tied for 11th in the NFL with nine 10-play drives.

While Dallas' number of 10-play drives is down in 2024, the Cowboys efficiency has improved. Dallas has scored points on all 10-play drives in 2024, a 100% scoring rate on 10-play drives that is tied for tops in the league:

	Efficiency on 1 10-Play Drvs				
Arizona		6	3	9	100.0%
Buffalo		4	3	7	100.0%
Las Vegas		4	1	5	100.0%
Minnesota	4	1	3	4	100.0%
Baltimore	9	5	3	8	88.9%
New Orleans	8	4	3	7	87.5%

### FERGALICIOUS ★

Third-year tight end Jake Ferguson excelled in his first season as the No. 1 tight end for the Dallas Cowboys in 2023. He has continued to be one of Dak Prescott's primary targets in 2024, catching 16 passes for 159 yards. Ferguson's 22 receptions are fifth among NFL tight ends in 2024, and his 229 receiving yards are third:

Receiving Yards Among Tight Ends - NFL 2024					
Player	Rec Yds	Player	Rec Yds		
Brock Bowers, LV	313	George Kittle, SF	225		
Dallas Goedert, Phi	301	Cole Kmet, Chi	219		
Jake Ferguson, Dal	229	Tucker Kraft, GB			
Travis Kelce, KĆ	228	Kyle Pitts, Atl	193		

Ferguson's 112 career receptions are also the second-most catches by a Cowboys tight end through the first 37 games of a career:

Receptions in First 37 Career Games - Cowboys TEs					
PlayerRecPlaJason Witten150Bla	<b>/er Rec</b> ke Jarwin				

Lastly, Ferguson has the second-most receiving yards by a Cowboys tight end through the first 37 games of a career:

Receiving Yds in First 37 Career Games - Cowboys TEs				
Player Yds				
Jason Witten 1,644	Blake Jarwin755			
Jake Ferguson 1,164	Eric Bjornson711			
Billy Joe Dupree	1			

### THIRD DOWN SUCCESS

The Cowboys were second with a 48.3% third down conversion rate in 2023. After a slow start in 2024, Dallas has rebounded the last couple of games and improved its third down conversion rate to 44.6%, eighth in the NFL:

Third Down Co			
Team		3DConv.	3DPct
Washington	60	31	51.7%
New Orleans		29	50.9%
Baltimore	58	29	
Cincinnati	61	29	47.5%
San Francisco		27	46.6%
Detroit	48	22	45.8%
Tampa Bay	58	26	44.8%
Dallas		29	44.6%

Below is a breakdown of the Cowboys third down conversions by distance in 2024:

Cowboys Third Down Offense in 2024			
3rd & Short	3rd & Med	3rd & Long	3rd & 10+
(<4 Yds)	(4-6 Yds)	(>6 Yds)	
13-15 (86.7%)	11-20 (55.0%)	5-30 (16.7%)	3-21 (14.3%)
Rank: 2nd	Rank: 6th	Rank: t-25th	Rank: 20th

### RACKING UP YARDS

Despite ranking 13th in the NFL in touches (242), the Dallas Cowboys have still found a way to move the ball effectively, as their 7.6 yards-per-touch are 10th in the NFL:

Yards-Per-Touch - NFL 2024					
Team	Touches	ScrimYds	Yds/Touch		
Indianapolis Jacksonville	214	1,831	8.6		
		1,753	8.4		
Baltimore		2,263	8.4		
Atlanta		1,857	8.2		
Green Bay San Francisco	249	2,021	8.1		
San Francisco	258	2,094	8.1		
Seattle		1,993	8.0		
Cincinnati		1,850	7.8		
Houston		1,998	7.7		
Dallas	242	1,840	7.6		

### TREVON DIGGS/DaRON BLAND NOTES

INT

INT

### COWBOYS SECONDARY **SINCE 2021**

Interceptions \*1st in the NFL

**Passer Rating Against** \*3rd in the NFL

### ★ CAN YOU DIGG(S) IT?

Trevon Diggs tallied an interception in the season opener at Cleveland (9/8), bringing his career total to 19. Diggs' 19 interceptions are the second-most by a Cowboys player through the first 52 career games, trailing Everson Walls (25):

#### Most Interceptions in First 52 Career Games

**Cowboys History** Player

Player		NT
Everson Walls,	1981-84	25
Trevon Diggs,	2020-24	19
Charlie Waters,	, 1970-73	18

COWBOYS

### ★ NOT SO BLAND ★

The Dallas Cowboys selected cornerback DaRon Bland in the fifth round (167th overall) of the 2022 NFL Draft. As a rookie, Bland filled in as a starter at both nickel corner and outside corner due to injuries. Bland stepped up for the Dallas secondary, tying for second among NFL rookies with five interceptions, and his five picks were the most by a Cowboys rookie since 2002 (Roy Williams and Derek Ross).

Bland was up to the task once again in 2023, as he led the NFL with nine interceptions. He also has more interceptions (14) than any other player since entering the league in 2022: Interceptions - NFL 2022-24

#### Plaver

#### INT Player

DaŔon Bland, Dal ......14 Jessie Bates III, Cin/Atl .... 11

Kerby Joseph, Det......11 Justin Simmons, Den/Atl..10

Michael Downs, 1981-84..16 DaRon Bland, 2022-23....14

### TO THE HOUSE ★

DaRon Bland led the NFL with nine interceptions in 2023. Bland returned five of his interceptions for touchdowns, a single-season NFL record and the most all-time in Cowboys history:

		on - NFL History
Player, Season DaRon Bland, 2023 Eric Allen, 1993	INT TD	Player, Season   Ken Houston, 19
Eric Allen, 1993	4	Jim Kearney, 197

	Player, Season	INT TD
5	Ken Houston, 1971.	4
.	Jim Kearney, 1972	4

Bland also became one-of-five defensive players since the NFL merger to record five touchdowns in a season:

### Non-Offensive TDs in a Season - NFL History

Player, Season	Def TD	Player, Season	Def TD
Devin Hester, 2007	8	Devin Hester, 2006.	5
DaRon Bland, 2023	5	Roy Green, 1981	5
J.J. Watt, 2014	5	Ken Houston, 1971.	5

### NO FLY ZONE ★

Dallas is currently tied for eighth in the NFL with four interceptions in 2024. Despité being without All-Pro corner DaRon Bland for the first five games, the Cowboys have limited opposing passing attacks to 194.4 pass yards-per-game, 11th in the NFL in 2024:

Interceptions - NFL 2024				
Team	Pass Yds/Game	Team	Pass Yds/Game	
Tennessee		Seattle		
N.Y. Jets		Cleveland		
Houston		Atlanta		
Miami	159.6	LA Chargers.		
Denver		Dallas	194.4	
Chicago	174.0	San Francisc	o197.0	

Since 2021, the Cowboys lead the league in interceptions (63), while Dallas' secondary has allowed an 81.1 passer rating, the third-lowest mark in the NFL during that span:

### Passer Rating Allowed - NFL 2021-24

Team		PSRtingAg
Buffalo Bills	59	77.2
New Orleans Saints	50	80.7
Dallas Cowboys	63	81.1
New England Patriots	s 54	82.6

### DYNAMIC DUO 🛧

Spurred by his franchise record 11 interceptions in 2021, Diggs leads the league in interceptions (16) since 2021. Standing on the opposite side of Diggs is third-year corner DaRon Bland, who is tied for the third-most interceptions since 2021:

Interceptions - NFL 2021-2	4
Player, Team	INTs
Trevon Diggs, Dal	16
Justin Simmons, Den/Atl	15
DaRon Bland, Dal	14
Rasul Douglas, GB/Buf	14
Xavier McKinney, NYG/GB	13

### NEXT MAN UP ★

Due to injuries in the secondary, the Dallas Cowboys have played seven different players at cornerback in 2024. Despite the amount of turnover at corner, Dallas still ranks 11th in the NFL in net passing yards allowed-per-game (194.4). Below are the Cow-boys who have lined up at corner and their snap counts:

Dallas Cowboys Cornerback Snap Counts - 2024						
Player	Exp		Śnap%			
Trevon Diggs	5	315	96.9%	1	3	
Jourdan Lewis	9	218	67.1%	0	2	
Caelen Carson	R	153	47.1%	0	2	
Amani Oruwariye	5	91	28.0%	1	2	
Andrew Booth	3	27	7.4%	0	0	
Israel Mukuamu	4	24	8.3%	0	0	
C.J. Goodwin	9	4	1.2%	0	0	

### **MICAH PARSONS NOTES**



# **BY THE NUMBERS**

1.5

Career Sacks \*5th in the NFL since 2021

Career Pressures \*3rd in the NFL since 2021, per PFF



M

Multi-Sack Games \*T-4th since 2021

### $\star$ THE LIONBACKER $\star$

Micah Parsons showed his explosiveness off the edge in 2023. Parsons tallied a career-best 103 pressures, per *Pro Football Focus*, which led the league. Parsons tied Aidan Hutchison for the most pressures in the NFL in Week One (11), and in 2024 Parsons is tied for eighth in the NFL in pressures per PFF:

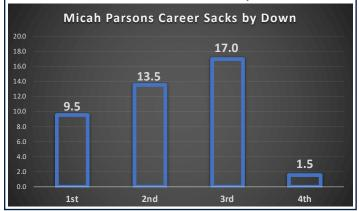
Quarterback Pressures, PFF 2024				
Player	Pressures	Ps Rush	Prsr%	
Aidan Hutchison, Det	40	174	23.0%	
Jonathan Greenard, Min	29	192	15.1%	
Chase Young, NO	25	164	15.2%	
Yaya Diaby, TB		135	17.8%	
Carl Granderson, NO		168	14.3%	
Myles Garrett, Cle	23	134	17.2%	
Trey Hendrickson, Cin		127	17.3%	
Micah Parsons, Dal	21	120	17.5%	
Five others tied		-	-	

In 2023 Parsons became one-of-four players since 2006 with at least 100 pressures in a season, per *PFF*:

Pressures in a Season, <i>PFF</i> - NFL Since 2006			
Player, Team	Season	Pressures	
J.J. Watt, Hou	2014	119	
Aaron Donald, LAR	2015	106	
Micah Parsons, Dal	2023	103	
Maxx Crosby, LV	2021	100	

### ★ PARSONS SACKS BY DOWN →

Micah Parsons has recorded 41.5 career sacks in the regular season. Below is a breakdown of his sacks by down:



### ★ THE LION IS ALWAYS HUNGRY

Micah Parsons has been a game wrecker for opposing defenses since he was drafted in 2021, and is coming off a career-high 14.0 sacks in 2023.

Parsons' career sack total is up to 41.5, tied for the 11th-most sacks in a NFL player's first 53 career games since sacks became official in 1982:

ost Sacks Through First 5		
Player/Team	Seasons	
Reggie White, Phi	1985-88	65.0
Derrick Thomas, KC	1989-92	49.0
Von Miller, Den	2011-14	48.0
Dwight Freeney, Ind	2002-05	45.0
Aldon Smith, SF	2011-15	44.0
Myles Garrett, Cle		43.5
Shawne Merriman, SD		43.5
Nick Bosa, SF	2019-22	43.0
John Abraham, NYJ	2000-04	42.0
Joey Bosa, LAC	2016-20	42.0
Micah Parsons, Dal	2021-24	41.5
Leslie O'Neal, SD	1986-90	41.5
Richard Dent, Chi	1983-86	41.5

Parsons has 13 career multi-sack games, tied for the sixthmost multi-sack games in an NFL player's first 53 career games:

#### Most Multi-Sack Games Through First 53 Career Games

Since 1982				
Player/Team	Multi-Sack Gms	Seasons		
Reagie White. Phi	21	1985-88		
Aldon Smith, SF	17	2011-14		
Richard Dent, Chi		1983-86		
Andre Tippett, NE Shawne Merriman, SD	14			
Shawne Merriman, SD	)14	2005-09		
Micah Parsons, Dal		2021-23		
Von Miller, Den		2011-14		

### ★ SACK KING ★

Micah Parsons had 14.0 sacks in 2023 and is the first player in Cowboys history with double-digit sacks in each of his first three seasons. Parsons became the second NFL player since 1982 with at least 12.0 sacks in each of his first three seasons, joining Hall of Famer Reggie White:

Parsons Sacks by	Season
Season	Sacks
2021	13.0
2022	13.5
2023	14.0
2024	1.0

### **DEFENSIVE NOTES**

### \* SACK ATTACK \*

Dallas was effective in rushing opposing passers in 2023, as Dallas' 46 sacks tied for 13th in the NFL. In 2024 the Cowboys have 11 sacks.

Below are all of Dallas' 2024 sacks broken down by player:

Dallas Cowboys Sack Leaders - 2024			
	Player Sacks		
DeMarcus Lawrence3.0	Micah Parsons1.0		
Eric Kendricks2.0	Carl Lawson0.5		
Chauncey Golston1.5	Osa Odighizuwa0.5		
Linval Joseph1.0	Tyrus Wheat0.5		
DeMarvion Overshown1.0			

In Week One at Cleveland (9/8), Dallas recorded five sacks, its 12th game with five-plus sacks since the 2021 season - most in the NFL over that span:

Most Games with 5.0-Plus Sacks - NFL 2021-24			
Team	Games	Team	Games
Dallas	12	N.Y. Jets	
Philadelphia	11	Minnesota	10
Kansas City	11	Buffalo	9

### $\star$ STOP RIGHT THERE $\star$

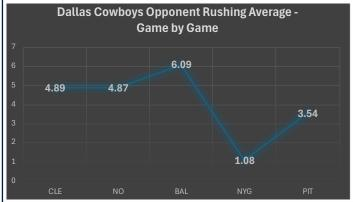
In Week Four at the N.Y. Giants (9/26), the Dallas defense held the Giants rush attack to 1.08 yards-per-carry, the sixth-lowest opponent rushing average in franchise history:

### Lowest Opponent Rushing Average in a Game

	Cowboys History - min. To carries			
Opp, Date	Att	Yds	OppRushAvg.	
Ind, 12/21/14	10	1	0.10	
at Phi, 9/20/15		7	0.41	
Pit, 10/30/66	12	7	0.58	
at Cle, 9/17/67	17	11	0.65	
at Was, 10/8/67	19	16	0.84	
at NYG, 9/26/24	24	26	1.08	

The last time the Cowboys allowed less than 1.08 yards-percarry was in Week Two of the 2015 season against Philadelphia (0.58; 9/20).

Below is a game-by-game breakdown of Dallas' opponents yards-per-carry:



### 🛧 TEXAS HOLD 'EM 🕇

Dallas has allowed less than 20 points in three of its five games in 2024 (Cleveland, N.Y. Giants and Pittsburgh). Since 2021, the Cowboys have held their opponents to 20 points-or-less in 33 contests, third in the NFL over that span:

Games Allowing 20 Points-or-Less - NFL 2021-24			
Team	Games	Team	Games
Pittsburgh	35	Denver	
San Francisco	34	Buffalo	
Dallas	33		

### 🕆 THIRD-AND-I GOT THIS 🗲

In 2024 under Defensive Coordinator Mike Zimmer, the Cowboys are allowing their opponents to convert 31.7% of third downs, sixth in the NFL:

### **Opponent Third Down Conversion Percentage - NFL 2024**

Team	3DAtt	3DConv.	3DPct	
Miami	55	14	25.5%	
Tennessee	51	14	27.5%	
Chicago	63	18	28.6%	
Las Vegas	60	18	30.0%	
Minnesota	71	22	31.0%	
Dallas		19	31.7%	

Below is a breakdown of the Cowboys opponent third down conversions by distance in 2024:

Cowboys Third Down Defense in 2024			
3rd & Short	3rd & Med	3rd & Long	3rd & 10+
(<4 Yds)	(4-6 Yds)	(>6 Yds)	
11-15 (73.3%)	5-15 (33.3%)	3-30 (10.0%)	1-17 (5.9%)
Rank: 30th	Rank: t-10th	Rank: 1st	Rank: 4th

### ★ KENDRICKS MOTOR SPEEDWAY 🕚

Eric Kendricks signed a one-year contract with Dallas in 2024 free agency, reuniting with Defensive Coordinator Mike Zimmer, who was his head coach in Minnesota from 2015-21.

Kendricks had quite the debut in his first game wearing the star, tallying 2.0 sacks and an interception at Cleveland (9/8). He became the third player in Cowboys history to have 2.0 sacks and an interception in the same game:

Cowboys with Multiple Sacks + Interception in a Game			
Player	Game, Date	Sacks	INT
Jim Jeffcoat	@NYĠ, 12/15/85	2.0	1
Tommy Haynes.	@NYJ, 10/04/87	2.0	1
Eric Kendricks.	@CLE, 09/08/24	2.0	1

Kendricks was also the third NFL player in the last 30 years to have multiple sacks and an interception in his debut for a team:

Players with Multiple Sacks + Interception in a Debut

	NFL 1994-2024			
Player	Game, Date	Sacks	INT	
T.J. Watt	IND, 9/11/22	2.0	1	
Jerry Hughes	@CĹE, 9/10/17	2.0	1	
Eric Kendricks.	@CLE, 09/08/24	2.0	1	

### TAKEAWAYS IN BUNCHES ★

The Cowboys led the NFL in takeaways in both 2021 (34) and 2022 (33), becoming the first team to lead the NFL in takeaways in back-to-back seasons since the Pittsburgh Steelers from 1972-74 (three straight seasons).

Since 2021, the Cowboys lead the NFL in both takeaways (98) and interceptions (63):

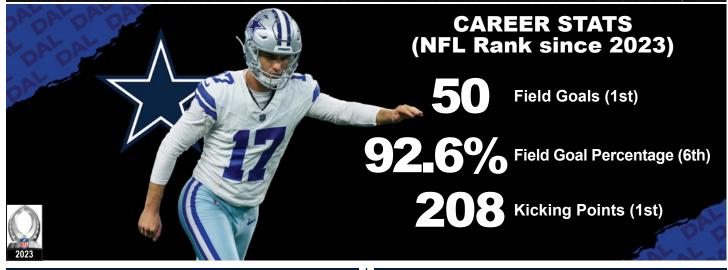
#### Takeaways in the NFL - 2021-24

Team Dallas	INT 63	FR 35	Takeaways 98
Buffalo		37	96
San Francisco		31	86
Indianapolis		39	86
New England	54	30	84
Minnesota	53	31	84



During the last two weeks, Dallas has allowed just two touchdowns, both at Pittsburgh (10/6), tied for the second-fewest touchdowns allowed during Weeks 4-5.

### **SPECIAL TEAMS NOTES**



### $\star$ butter aubrey $\star$

Brandon Aubrey, who spent his collegiate athletic career as a soccer player at Notre Dame, led the NFL in field goals made (36 - franchise record) in his first NFL season. After Aubrey made a game-winning field goal at the LA Chargers in 2023, Dak Prescott called Aubrey "Butter Aubrey" in reference to his historic start and how he played "as smooth as butter."

Aubrey made his first 35 field goal attempts in 2023, an NFL record for field goals made without a miss to start a career. Aubrey has made 14-of-16 field goal attempts in 2024 - most

made field goals in the NFL this season:

WOST FIELD GOALS WALE - IN	FL 2024	+
Player, Team	FGM	FGA
Brandon Aubrey, Dal	14	16
Jake Moody, SF	13	14
Chris Boswell, Pit	12	13

### ★ LONG BALL BRANDON 🤈

Aubrey has made seven field goals from 50-plus yards in 2024, most in the NFL. Before missing his first 50-plus yarder of his career at the N.Y. Giants (9/26), Aubrey made the most field goals from 50-or-more yards (16) to start a career in NFL history. Aubrey's 17 makes from 50-plus yards are the third-most 50yard makes in Cowboys history:

Most 50-Yard Field Goals Made in a Career - Cowboys History

	50+ Y	dFG
Player, Season	FGM	FGA
Dan Bailey, 2011-17	27	40
Brett Maher, 2018-22	19	26
Brandon Aubrey, 2023-24		18

Against Baltimore (9/22) Aubrey nailed a 65-yard field goal, the longest made field goal in franchise history and the second-longest in NFL history:

Longest Field Goals - NFL History				
Player, Team	Opp, Date	FG Length		
Justin Tucker, Bal	.@Det, 9/26/21	66		
Brandon Aubrey, Dal		65		
Matt Prater, Den		64		

Aubrey has three field goals from 60-plus yards in his career, becoming the fourth kicker in NFL history with three-or-more field goals from 60-plus yards:

Kickers with Multiple 60-Yard Field Goals - NFL History							
Player 60YdFG	Player 60YdFGs						
Brett Maher4	Harrison Butker2						
Matt Prater3	Jake Elliott2						
Greg Zuerlein3	Sebastian Janikowski2						
Brandon Aubrey3	Justin Tucker2						

### 🛧 POINT PERSON 🛧

Along with precision, Brandon Aubrey racked up points thanks to touchdowns from all three phases. Aubrey's 157 kicking points led the league in 2023, set a franchise record and were the most points scored in a player's first season in NFL history. Through five games in 2024, Aubrey is tied for the league lead with 51 points scored:

Kicking	Points	- NFL	2024

Player, Team Pt	S 1	Player, Team Pts Harrison Butker, KC46	
	1	Younghoe Koo, Atl45	

Aubrey has 208 career kicking points, the third-most through a player's first 22 career games in NFL history:

Points Scored in First 22 Career Games - NFL History									
		FGA	FG%	PAT	Pts				
Harrison Butker, 2017-18.	52	57	91.2%	67	223				
Younghoe Koo, 2017-20	55	62	88.7%	76	211				
Brandon Aubrey, 2023-24 .	50	54	<b>92.6%</b>	58	208				

### $\star$ ACCURATE AUBREY $\star$

Aubrey's career 92.6 field goal percentage is the second-highest field goal percentage in NFL history through 22 career games (min. 20 attempts):

Field Goal Percentage in First 2	22 Care	er Game	s - NFL Histo	ry
Player	FGM	FGA	FG%	-
Cameron Dicker, 2022-23	37	39	94.9%	
Brandon Aubrey, 2023-24	50	54	<b>92.6%</b>	
Harrison Butker, 2017-18	52	57	91.2%	

Aubrey has made 50-of-54 career field goal attempts in just 22 career games. His 50 made field goals are the third-most by an NFL player in their first 22 career contests:

Nost Field Goals Made In First 22 Career	Games	s - NFL I	History
	FGM	FGA	-
Younghoe Koo, 2017-20	55	62	
Harrison Butker, 2017-18		57	
Brandon Aubrey, 2023-24	50	54	



Ν

Brandon Aubrey has made a field goal from 50-plus yards in seven consecutive games, an NFL record. The previous record was five, held by Dustin Hopkins (9/18/23 - 10/22/23) and Justin Tucker (12/27/15 - 9/25/16).



Brandon Aubrey has made two field goals from 60plus yards in 2024, the second player in NFL history to make multiple field goals from 60 yards out in the same season. Former Cowboy Brett Maher was the only other kicker to accomplish this feat in 2019.

### SPECIAL TEAMS NOTES, CONT.

### 🖈 THE PUNT-ISHER ★

Bryan Anger had a career season in 2023, recording a net average of 44.9, second in the NFL and a single-season franchise record. Anger also led the NFL and set the single-season franchise record in gross punting average (51.4)

Thus far in 2024, Anger is seventh in the NFL in gross punting average (51.1):

### 2024 Punting Average Leaders - NFL

Player	Punts	Yds	Avg.	
Ryan Rehkow, Cin	14	779	55.6	
A.J. Cole, LV	22	1,153	52.4	
Corey Bojorquez, Cle	30	1,558	51.9	
Braden Mann, Phi		519	51.9	
Logan Cooke, Jax	18	931	51.7	
Bryce Baringer, NE	26	1,343	51.7	
Bryan Anger, Dal	15	766	51.1	
Matt Araiza, KC	13	657	50.5	

### $\star$ onside Kick incoming $\star$

The Dallas Cowboys were looking to spark a fourth quarter comeback against Baltimore (9/22). With over eight minutes remaining in the game, Dallas tried its first onside kick since the new kickoff rule was implemented, which notifies the opponent that an onside kick will be incoming.

Brandon Aubrey's onside kick was recovered by special teams ace C.J. Goodwin, the only onside kick recovery by any NFL team in 2024. Since the start of 2023, Dallas is one-of-three teams to recover an onside kick, joining Arizona and Houston.

### 🕆 TURPIN TIME ★

Dallas Cowboys return man KaVontae Turpin returned a punt 60 yards for a touchdown in Week One at Cleveland (9/8), the only punt return for a touchdown in the NFL. The score marked Dallas' first punt return for a touchdown since Ryan Switzer had an 83-yard return in 2017.

With the touchdown, Turpin also became the fourth player in Cowboys history to record a punt return TD, a rushing TD and a receiving TD over the course of a career. Only Bob Hayes, Kevin Williams and Wane McGarity have accomplished all three.

### BLOCK PARTY

The Cowboys were one-of-three teams in the NFL in 2023 with three blocked kicks, joining Cleveland and Pittsburgh. In 2024 Dallas has blocked one extra point.

Since John "Bones" Fassel arrived as Dallas' special teams coordinator in 2020, the Cowboys 11 blocked kicks lead the NFL (punts, field goals and PATs):

	Blocked Kick	s - NFL 2	020-24	
Team Dellas		BlkFG	BlkPunt	BlkKck
Dallas Pittsburgh		<b>∠</b> 3	<b>0</b> 4	9
Cleveland	2	6	Ō	8
Indianapolis.	1	1	6	8
Minnesota	2	3	3	8



## 2024 DALLAS COWBOYS UNOFFICIAL DEPTH CHART

		(As of Octo	ber 8, 2024)	
		OFF	ENSE	
WR	88 CeeDee Lamb	83 Jalen Brooks		
LT	60 Tyler Guyton	76 Asim Richards		
LG	73 Tyler Smith	66 T.J. Bass		
С	<u>56 Cooper Beebe</u>	67 Brock Hoffman		
RG	70 Zack Martin	66 T.J. Bass		
RT	78 Terence Steele	79 Matt Waletzko		
TE	87 Jake Ferguson	86 Luke Schoonmaker	89 Brevyn Spann-Ford	81 John Stephens
WR	9 KaVontae Turpin			
WR	1 Jalen Tolbert	<u>80 Ryan Flournoy</u>		
QB	4 Dak Prescott	10 Cooper Rush	19 Trey Lance	
RB	15 Ezekiel Elliott	23 Rico Dowdle	40 Hunter Luepke	42 Deuce Vaughn
		DEF	ENSE	
DE	99 Chauncey Golston	91 Tyrus Wheat	52 KJ Henry	
NT	58 Mazi Smith	93 Linval Joseph		
DT	97 Osa Odighizuwa	92 Carlos Watkins		
DE	11 Micah Parsons	<u>94</u> Marshawn Kneeland		
LB	<u>35_Marist Liufau</u>	18 Damone Clark		
LB	50 Eric Kendricks	41 Nick Vigil		
LB	13 DeMarvion Overshown	57 Buddy Johnson		
СВ	7 Trevon Diggs	29 C.J. Goodwin		
NCB	2 Jourdan Lewis	24 Israel Mukuamu		
СВ	21 Caelen Carson	25 Andrew Booth		
S	6 Donovan Wilson	14 Markquese Bell		
S	28 Malik Hooker	30 Juanyeh Thomas		
		SPECI	ALISTS	
K	17 Brandon Aubrey			
Ρ	5 Bryan Anger			
LS	44 Trent Sieg			
Н	5 Bryan Anger			
KR	9 KaVontae Turpin	30 Juanyeh Thomas	23 Rico Dowdle	
PR	9 KaVontae Turpin	42 Deuce Vaughn		

#### **PRONUNCIATION GUIDE**

Markquese Bell	mar-KEESE	Osa Odighizuwa	oh-DIGGY-zoowa
Damone Clark	duh-MONE	DeMarvion Overshown	de-MAR-vee-on over-SHOWN
Trevon Diggs	TRAY-von	Asim Richards	AH-sum
Rico Dowdle	DOWD-ill	Luke Schoonmaker	SKOON-maker
Ryan Flournoy	fla-NOY	Trent Sieg	SIG
Linval Joseph	LIN-vahl	Mazi Smith	MAH-zee
Marist Liufau	MARE-ist LEE-oo-FOW		ONE-vay
Hunter Luepke	LIP-key	KaVontae Turpin	kuh-VON-ťaý
Israel Mukuamu	MOO-kwah-moo	·	,

### **COACHING STAFF**

### HEAD COACH: Mike McCarthy

ASSISTANTS: Jeff Blasko (Running Game Coordinator/Running Backs), Ramon Chinyoung (Asst. Offensive Line/Quality Control), Greg Ellis (Asst. Defensive Line/Quality Control), John Fassel (Special Teams Coordinator), Ryan Feder (Asst. Quarterbacks/Game Management), Cristian Garcia (Asst. Defensive Backs/Quality Control), Paul Guenther (Def. Run Game Coordinator), Evan Harrington (Offensive Assistant/Minority Fellowship), Al Harris (Asst. Head Coach/Defensive Backs), Chase Haslett (Pass Game Specialist), Cannon Matthews (Safeties), Scott McCurley (Linebackers), Harold Nash (Strength & Conditioning Coordinator), Robert Prince (Pass Game Coordinator/Wide Receivers), Justin Rudd (Coaching Operations Manager/Football Analytics), Brian Schottenheimer (Offensive Coordinator), Steve Shimko (Offensive Assistant/Quality Control), Cedric Smith (Assistant Strength & Conditioning), Kendall Smith (Assistant Strength & Conditioning), Mike Solari (Offensive Line), Rayna Stewart (Assistant Special Teams), Darian Thompson (Asst. Linebackers/Quality Control), Scott Tolzien (Quarterbacks), Lunda Wells (Tight Ends), Jeff Zgonina (Defensive Line), Mike Zimmer (Defensive Coordinator).

# 2024 DALLAS COWBOYS ALPHABETICAL ROSTER

10. 5	NAME	POS	HT	WT	DOB	EXP	COLLEGE	HOMETOWN
	Anger, Bryan	Р	6-3	214	10/6/1988	13	California	Camarillo, Calif.
	Aubrey, Brandon	K	6-3	208	3/14/1995	2	Notre Dame	St. Louis, Mo.
	Bass, T.J.	G	6-4	315	3/31/1999	2	Oregon	Deming, Wash.
	Beebe, Cooper	G/C	6-3	322	5/19/2001	R	Kansas State	Kansas City, Kansas
	Bell, Markquese	<u>S</u>	6-2	218	12/31/1999	3	Florida A&M	Bridgeton, Ń.J.
	Booth, Andrew Brooks, Jalen	CB WR	6-0 6-1	200 203	9/28/2000 5/7/2000	3 2	Clemson South Carolina	Lawrenceville, Ga. Harrisburg, N.C.
	Carson, Caelen	CB	6-0	203 193	3/3/2002	R	Wake Forest	Waldorf, Maryland
,		LB	6-0 6-2		6/28/2002			Baton Rouge, La.
}	Clark, Damone	CB	6-2 6-1	245 204	9/20/1998	3 5	Louisiana State Alabama	Gaithersburg, Md.
}	Diggs, Trevon Dowdle, Rico	RB	5-11	204	6/14/1998	5	South Carolina	Asheville. N.C.
5	Elliott, Ezekiel	RB	6-0	216	7/22/1995	9	Ohio State	St. Louis, Mo.
7	Ferguson, Jake	TE	6-5	252	1/18/1999	3	Wisconsin	Madison, Wisc.
1	Flournoy, Ryan	WR	6-5 6-1	202	10/27/1999	R	Southeast Missouri State	Hazelcrest, III.
	Golston, Chauncey	DE	6-5	285	2/10/1998	4	lowa	Detroit, Mich.
	Goodwin, C.J.	CB	<u>6-3</u>	195	2/4/1990	9	California (PA)	Wheeling, W.V.
	Guyton, Tyler	T	6-7	322	6/11/2002	R	Oklahoma	Austin, TX
	Henry, KJ	DE	6-4	255	1/27/1999	2	Clemson	Winston-Salem, N.C.
,	Hoffman, Brock	C	6-4	315	7/2/1999	2	Virginia Tech	Statesville, N.C.
	Hooker, Malik	S	6-1	215	4/2/1996	8	Ohio State	New Castle, Pa.
	Johnson, Buddy	LB	6-2	240	2/27/1999	2	Texas A&M	Dallas, TX
	Joseph, Linval	NT	6-4	329	10/10/1988	15	East Carolina	Christiansted, U.S. Virgin Islands
	Kendricks. Eric	LB	6-0	232	2/29/1992	10	UCLA	Fresno, Calif.
	Kneeland, Marshawn	DE	6-3	232	7/8/2001	R	Western Michigan	Grand Rapids, Mich.
	Lamb, CeeDee	WR	6-2	197	4/8/1999	5	Oklahoma	Richmond, Texas
	Lance, Trey	QB	6-4	226	5/9/2000	4	North Dakota State	Marshall, Minn.
	Lewis, Jourdan	CB	5-10	190	8/31/1995	8	Michigan	Detroit Mich.
	Liufau, Marist	LB	6-2	234	2/9/2001	R	Notre Dame	Kalihi, Hawaii
	Luepke, Hunter	FB	6-1	234	2/28/2000	2	North Dakota State	Spencer. Wisc.
	Martin, Zack	G	6-4	315	11/20/1990	11	Notre Dame	Indianapolis, Ind.
	Mukuamu, Israel	S	6-4	215	11/28/1990	4	South Carolina	Charlotte, N.C.
	Odighizuwa, Osa	DT	6-2	294	8/13/1998	4	UCLA	Dayton, Ohio
	Overshown, DeMarvion	LB	6-3	230	8/13/2000	2	Texas	Arp, Texas
,	Parsons, Micah	DE	6-3	250	5/26/1999	4	Penn State	Harrisburg, Pa.
	Prescott, Dak	QB	6-2	228	7/29/1993	9	Mississippi State	Haughton, La.
, ,	Richards, Asim	<u>UB</u>	6-4	315	10/2/2000	2	North Carolina	Philadelphia, Pa.
	Rush, Cooper	QB	6-3	224	11/21/1993	7	Central Michigan	Charlotte, Mich.
	Schoonmaker, Luke	TE	6-5	255	9/28/1998	2	Michigan	Hamden, Conn,
, 	Sieg, Trent	LS	6-3	240	5/19/1995	7	Colorado State	Eaton, Colo.
	Smith, Mazi	DT	6-3	328	6/16/2001	2	Michigan	Grand Rapids, Mich.
, }	Smith, Tyler	G/T	6-5	320	4/3/2001	3	Tulsa	Fort Worth, Texas
, )	Spann-Ford, Brevyn	TE	6-6	260	12/27/1999	R	Minnesota	St. Cloud, Minn.
3	Steele, Terence	T	6-6	320	6/4/1997	5	Texas Tech	Cibolo, Texas
í	Stephens, John	ŤĒ	6-6	245	9/23/1999	2	Louisiana-Lafayette	Logansport, LA.
)	Thomas, Juanyeh	S	6-1	215	6/24/2000	2	Georgia Tech	Niceville, Fla.
·	Tolbert, Jalen	WR	6-1	200	2/27/1999	3	South Alabama	Mobile, Ala.
	Turpin, KaVontae	WR	5-7	155	8/2/1996	3	TCU	Monroe, La.
2	Vaughn, Deuce	RB	5-5	180	11/2/2001	2	Kansas State	Round Rock, Texas
-	Vigil, Nick	LB	6-2	230	8/20/1993	9	Utah State	Plain City, Utah
	Waletzko, Matt	Ť	6-8	320	12/15/1999	3	North Dakota	Cold Spring, Minn.
2	Watkins, Carlos	DT	6-3	305	12/5/1993	8	Clemson	Mooresboro, N.C.
-	Wheat, Tyrus	DE	6-2	263	12/8/1999	2	Mississippi State	Amite, La.
	Wilson, Donovan	S	6-0	205	2/21/1995	6	Texas A&M	Shreveport, La.
		5	00	200	212111333	0		onereport, Eu.
	ICE SQUAD	-		000	E /4 E /4 000			
	Ball, Josh	T	6-8	320	5/15/1998	4	Marshall	Fredericksburg, Va.
	Butler, Josh	CB	6-0	186	11/25/1996	1	Michigan State	Mesquite, Texas
	Cook, Dalvin	RB	5-10	210	8/10/1995	8	Florida State	Opa-locka, FL
	Cropper, Jalen	WR	5-11	180	5/3/2001	1	Fresno State	Parlier, Calif.
	Davis, Malik	RB	5-10	205	11/26/1998	2	Florida	Tamp, Fla.
	Daxon, Denzel	DT	6-2	304	3/27/1999	R	Illinois	Nassau, Bahamas
	Fant, Princeton	TE	6-2	250	3/11/1999	1	Tennessee	Nashville, Tenn.
}	Hall, Kemon	CB	5-11	190	6/2/1997	2	North Texas	Calhoun City, Miss.
	Harmon, Kelvin	WR	6-2	215	12/15/1996	3	North Carolina State	Palmyra, N.J.
	Harris, Darius	LB	6-2	238	1/17/1996	5	Middle Tennessee	Horn Lake, Miss.
	Hoskins, Phil	DT	6-5	315	1/2/1997	4	Kentucky	Toledo, OH
	Johnson, Emany	S	6-2	218	11/17/2000	R	Nevada	Richmond, Calif.
i	Lawson, Carl	DE	6-2	265	6/29/1995	8	Auburn	Alpharetta, GA
	Mogensen, Brock	LB	6-2	234	2/9/2001	R	South Dakota	Farmington, Minn.
	Oruwariye, Amani	CB	6-2	202	2/9/1996	5	Penn State	Tampa, Fla.
	Shepley, Dakoda	G	6-4	290	12/27/1994	3	British Columbia	Windsor, Ontario
SER	VE/INJURED							
	Bland, DaRon	CB	6-2	202	7/12/1999	3	Fresno State	Modesto, Calif.
ļ	Bostick, Earl	T	6-6	315	12/31/1998	1	Kansas	Barnwell, S.C.
	Cooks, Brandin	WR	5-10	193	9/25/1993	11	Oregon State	Stockton, Calif.
l	Edoga, Chuma	OL	6-4	315	5/25/1997	6	Southern California	Atlanta, Ga.
	Johnson, Durrell	DE	6-3	260	6/26/1998	1	Liberty	Baltimore, Md.
)	Lawrence, DeMarcus	DE	6-3	254	4/28/1992	11	Boise State	Aiken, S.C.
}	Phillips, Jordan	DE	6-5 6-6	254 341	9/21/1992	10	Oklahoma	Towanda, Kan.
2	Thomas, Nate	G/T	6-5	332	8/22/2001	R	Louisiana	New Orleans, La.
			6-4	262	3/31/1999			
1	Williams, Sam	DE			3/31/1000	3	Mississippi	Montgomery, Ala.

# 2024 DALLAS COWBOYS NUMERICAL ROSTER

0.	NAME	POS	HT	WT	AGE	EXP	COLLEGE	HOW ACQ
	Jalen Tolbert	WR	6-1	200	25	3	South Alabama	D3-'22
	Jourdan Lewis	CB	5-10	190	29	8	Michigan	D3-'17
	Dak Prescott	QB	6-2	228	31	9	Mississippi State	D4b-'16
	Bryan Anger	Р	6-3	214	36	13	California	FA-'21
	Donovan Wilson	S	6-0	205	29	6	Texas A&M	D6-'19
	Trevon Diggs	CB	6-1 5-7	204 155	26 28	5	Alabama TCU	D2-'20 UDFA-'22
	KaVontae Turpin Cooper Rush	WR QB	5-7 6-3	224	28 30	3 7	Central Michigan	FA-'20
	Micah Parsons	DE	6-3	224	25	4	Penn State	D1-'21
	DeMarvion Overshown	LB	6-3	230	23	2	Texas	D3-'23
	Markquese Bell	LBS	6-2	230	24	3	Florida A&M	UDFA-'22
	Ezekiel Elliott	RB	6-0	216	24	9	Ohio State	FA-'24
	Brandon Aubrey	K	6-3	208	29	2	Notre Dame	FA-'23
	Damone Clark	LB	6-2	208	29	3	Louisiana State	D5c-'22
	Trey Lance	QB	6-4	243	24	4	North Dakota State	T(SF)-'23
	Caelen Carson	CB	6-0	193	22	R	Wake Forest	D5-'24
	Rico Dowdle	RB	5-11	218	26	5	South Carolina	UDFA-'20
	Israel Mukuamu	S	6-4	215	24	4	South Carolina	D6b-'21
	Andrew Booth	СВ	6-0	200	24	3	Clemson	T(MIN)-'24
	Malik Hooker	S	6-1	215	28	8	Ohio State	FA-'21
	C.J. Goodwin	CB	6-3	195	34	9	California (PA)	PS(Cin)-'18
	Juanyeh Thomas	S	6-1	215	24	2	Georgia Tech	UDFA-'22
	Marist Liufau	LB	6-2	234	23	Ŕ	Notre Dame	D3b-'24
	Hunter Luepke	FB	6-1	245	24	2	North Dakota State	UDFA-'23
	Nick Vigil	LB	6-2	230	31	9	Utah State	FA-'24
-	Deuce Vaughn	RB	5-5	180	22	2	Kansas State	D6b-'23
	Trent Sieg	LS	6-3	240	29	7	Colorado State	FA-'23
	Eric Kendricks	LB	6-0	232	32	10	UCLA	FA-'24
	KJ Henry	DE	6-4	255	25	2	Clemson	PS(Cin)-'24
	Cooper Beebe	G/C	6-3	322	23	R	Kansas State	D3à-'24
	Buddy Johnson	LB	6-2	240	25	2	Texas A&M	FA '23
	Mazi Smith	DT	6-3	328	23	2	Michigan	D1-'23
	Tyler Guyton	Т	6-7	322	22	R	Oklahoma	D1-'24
	T.J. Bass	G	6-4	315	25	2	Oregon	UDFA-'23
	Brock Hoffman	С	6-4	315	25	2	Virginia Tech	FA-'22
	Zack Martin	G	6-4	315	33	11	Notre Dame	D1-'14
	Tyler Smith	G/T	6-5	320	23	3	Tulsa	D1-'22
	Asim Richards	Т	6-4	315	24	2	North Carolina	D5-'23
	Terence Steele	Т	6-6	320	27	5	Texas Tech	UDFA-'20
	Matt Waletzko	Т	6-8	320	24	3	North Dakota	D5a-'22
	Ryan Flournoy	WR	6-1	202	24	R	Southeast Missouri State	D6-'24
	John Stephens	TE	6-6	245	25	2	Louisiana-Lafayette	UDFA-'23
	Jalen Brooks	WR	6-1	203	24	2	South Carolina	D7-'23
	Luke Schoonmaker	TE	6-5	255	26	2	Michigan	D2-'23
	Jake Ferguson	TE	6-5	252	25	3	Wisconsin	D4-'22
	CeeDee Lamb	WR	6-2	197	25	5	Oklahoma	D1-20
	Brevyn Spann-Ford	TE	6-6	260	24	R	Minnesota	UDFA-'24
	Tyrus Wheat	DE	6-2	263	24	2	Mississippi State	UDFA-'23
	Carlos Watkins Linval Joseph	DT	6-3	305	30	8	Clemson	(PS)WAS-'24
	Marshawn Kneeland	NT DE	<u>6-4</u> 6-3	<u>329</u> 267	35	15	East Carolina	FA-'24 D2-'24
		DE DT		207	23 26	R	Western Michigan	D3a-'21
	Osa Odighizuwa		6-2			4	UCLA	
	Chauncey Golston	DE	6-5	285	26	4	lowa	D3b-'21
ACTIC	E SQUAD							
	Jalen Cropper	WR	5-11	180	23	1	Fresno State	UDFA-'23
	Dalvin Cook	RB	5-10	210	29	8	Florida State	FA-'24
	Amani Oruwariye	CB	6-2	202	28	5	Penn State	FA-'24
	Josh Butler	CB	6-0	186	27	1	Michigan State	FA-'23
	Emany Johnson	S	6-2	218	23	R	Nevada	UDFA-'24
	Malik Davis	RB	5-10	205	25	2	Florida	UDFA-'22
	Kemon Hall	CB	5-11	190	27	2	North Texas	W(SF)-'24
	Darius Harris	LB	6-2	238	28	5	Middle Tennessee	FA-'24
	Carl Lawson	DE	6-2	265	29	8	Auburn	FA-'24
	Brock Mogensen	LB	6-2	234	23	R	South Dakota	UDFA-'24
	Dakoda Shepley	G	6-4	290	29	3	British Columbia	FA-'23
	Josh Ball Kalvin Harmon	T	6-8	320	26	4	Marshall North Carolina State	D4b-'21
	Kelvin Harmon	WR	6-2	215	27	3	North Carolina State	FA-'24
	Princeton Fant	TE	6-2	250	25 25	1 P	Tennessee	UDFA-'23 UDFA-'24
	Denzel Daxon Phil Hoskins	DT DT	<u>6-2</u> 6-5	<u>304</u> 315	25	R	Illinois Kentucky	0DFA-24 FA-'24
		וט	0-0	313	21	4	пенциску	r H- 74
SERVE	E/INJURED							
	Brandin Cooks	WR	5-10	193	31	11	Oregon State	T(Hou)-'23
	DaRon Bland	CB	6-2	202	25	3	Fresno State	D5b-'22
	Durrell Johnson	DE	6-3	260	26	1	Liberty	UDFA-'23
	Sam Williams	DE	6-4	262	25	3	Mississippi	D2-'22
	Nate Thomas	G/T	6-5	332	23	R	Louisiana	D7a-'24
_	Earl Bostick	Т	6-6	315	25	1	Kansas	UDFA-'23
	Chuma Edoga	OL	6-4	315	27	6	Southern California	UFA(Atl)-'23
			6-3	254	32	11	Boise State	D2-'14
	DeMarcus Lawrence Jordan Phillips	DE DT	6-6	341	32	10	Oklahoma	T(NYG)-'24

# 2024 DALLAS COWBOYS POSITIONAL ROSTER

0.	NAME	POS.	HT.	WT.	AGE	EXP.	COLLEGE	HOW ACQ.
				OUARTI	RBACKS (3)			
	Dak Prescott	QB	6-2	228	31	9	Mississippi State	D4b-'16
)	Cooper Rush	QB	6-3	224	30	7	Central Michigan	FA-'20
)	Trey Lance	QB	6-4	226	24	4	North Dakota State	T(SF)-'23
					G BACKS (4)			.(,
	Ezekiel Elliott	RB	6-0	226	29	9	Ohio State	FA-'24
	Rico Dowdle	RB	5-11	218	26	5	South Carolina	UDFA-'20
, )	Hunter Luepke	FB	6-1	245	24	2	North Dakota State	UDFA-'23
	Deuce Vaughn	RB	5-5	180	22	2	Kansas State	D6b-'23
	Deuce vaugini	NB	0.0			L	Kalisas State	D00-23
	Jalen Tolbert	WR	6-1	200	CEIVERS (5) 25	3	South Alabama	D3-'22
	KaVontae Turpin	WR	5-7	155	28	3	TCU	UDFA-'22
	•	WR	5-7 6-1	202	28	R	Southeast Missouri State	D6-'24
	Ryan Flournoy Jalen Brooks	WR	6-1	202	24	2	South Carolina	D7-'23
		WR	6-2	197	24	5	Oklahoma	D7-23 D1-20
	CeeDee Lamb	WK	0-2		-	3	Okianoma	D1-20
		тс	6.6		ENDS (4)	0		
	John Stephens	TE	6-6	245	25	2	Louisiana-Lafayette	UDFA-'23
	Luke Schoonmaker	TE TE	6-5 6-5	255 252	26 25	2	Michigan	D2-'23
	Jake Ferguson					3	Wisconsin	D4-'22
	Brevyn Spann-Ford	TE	6-6	260	24	R	Minnesota	UDFA-'24
		0.40	( )		IVE LINE (9)			
ò	Cooper Beebe	G/C	6-3	322	23	R	Kansas State	D3a-'24
	Tyler Guyton	Т	6-7	322	22	R	Oklahoma	D1-'24
	T.J. Bass	G	6-4	315	25	2	Oregon	UDFA-'23
	Brock Hoffman	С	6-4	315	25	2	Virginia Tech	FA-'22
	Zack Martin	G	6-4	315	33	11	Notre Dame	D1-'14
	Tyler Smith	G/T	6-5	320	23	3	Tulsa	D1-'22
)	Asim Richards	T	6-4	315	24	2	North Carolina	D5-'23
	Terence Steele	T	6-6	320	27	5	Texas Tech	UDFA-'20
	Matt Waletzko	Т	6-8	320	24	3	North Dakota	D5a-'22
					IVE LINE (9)		<b>D</b>	D1-'21
	Micah Parsons	DF	6-3	250	25	4	Donn Stato	
	Micah Parsons	DE	6-3 6-4	250 255	25 25	4	Penn State	
	KJ Henry	DE	6-4	255	25	2	Clemson	PS(Cin)-'24
	KJ Henry Mazi Smith	DE DT	6-4 6-3	255 328	25 23	2 2	Clemson Michigan	PS(Cin)-'24 D1-'23
• • •	KJ Henry Mazi Smith Tyrus Wheat	DE DT DE	6-4 6-3 6-2	255 328 263	25 23 24	2 2 2	Clemson Michigan Mississippi State	PS(Cin)-'24 D1-'23 UDFA-'23
<u>.</u>	KJ Henry Mazi Smith Tyrus Wheat Carlos Watkins	DE DT DE DT	6-4 6-3 6-2 6-3	255 328 263 305	25 23 24 30	2 2 2 8	Clemson Michigan Mississippi State Clemson	PS(Cin)-'24 D1-'23 UDFA-'23 (PS)WAS-'24
	KJ Henry Mazi Smith Tyrus Wheat Carlos Watkins Linval Joseph	DE DT DE DT NT	6-4 6-3 6-2 6-3 6-4	255 328 263 305 329	25 23 24 30 35	2 2 2 8 15	Clemson Michigan Mississippi State Clemson East Carolina	PS(Cin)-'24 D1-'23 UDFA-'23 (PS)WAS-'24 FA-'24
	KJ Henry Mazi Smith Tyrus Wheat Carlos Watkins Linval Joseph Marshawn Kneeland	DE DT DE DT NT DE	6-4 6-3 6-2 6-3 6-4 6-3	255 328 263 305 329 267	25 23 24 30 35 23	2 2 2 8 15 R	Clemson Michigan Mississippi State Clemson East Carolina Western Michigan	PS(Cin)-'24 D1-'23 UDFA-'23 (PS)WAS-'24 FA-'24 D2-'24
	KJ Henry Mazi Smith Tyrus Wheat Carlos Watkins Linval Joseph Marshawn Kneeland Osa Odighizuwa	DE DT DE DT NT DE DT	6-4 6-3 6-2 6-3 6-4 6-3 6-2	255 328 263 305 329 267 294	25 23 24 30 35 23 26	2 2 8 15 R 4	Clemson Michigan Mississippi State Clemson East Carolina Western Michigan UCLA	PS(Cin)-'24 D1-'23 UDFA-'23 (PS)WAS-'24 FA-'24 D2-'24 D3a-'21
	KJ Henry Mazi Smith Tyrus Wheat Carlos Watkins Linval Joseph Marshawn Kneeland	DE DT DE DT NT DE	6-4 6-3 6-2 6-3 6-4 6-3	255 328 263 305 329 267 294 285	25 23 24 30 35 23 26 26 26	2 2 2 8 15 R	Clemson Michigan Mississippi State Clemson East Carolina Western Michigan	PS(Cin)-'24 D1-'23 UDFA-'23 (PS)WAS-'24 FA-'24 D2-'24
	KJ Henry Mazi Smith Tyrus Wheat Carlos Watkins Linval Joseph Marshawn Kneeland Osa Odighizuwa Chauncey Golston	DE DT DT NT DE DT DE	6-4 6-3 6-2 6-3 6-4 6-3 6-2 6-5	255 328 263 305 329 267 294 285 LINEB/	25 23 24 30 35 23 26 26 26 ACKERS (6)	2 2 8 15 R 4 4	Clemson Michigan Mississippi State Clemson East Carolina Western Michigan UCLA Iowa	PS(Cin)-'24 D1-'23 UDFA-'23 (PS)WAS-'24 FA-'24 D2-'24 D3a-'21 D3b-'21
	KJ Henry Mazi Smith Tyrus Wheat Carlos Watkins Linval Joseph Marshawn Kneeland Osa Odighizuwa Chauncey Golston DeMarvion Overshown	DE DT DT NT DE DT DE LB	6-4 6-3 6-2 6-3 6-4 6-3 6-2 6-5 6-5	255 328 263 305 329 267 294 285 LINEB/ 230	25 23 24 30 35 23 26 26 26 26 <b>ACKERS (6)</b>	2 2 8 15 R 4 4 2	Clemson Michigan Mississippi State Clemson East Carolina Western Michigan UCLA Iowa Texas	PS(Cin)-'24 D1-'23 UDFA-'23 (PS)WAS-'24 FA-'24 D2-'24 D3a-'21 D3b-'21 D3-'23
	KJ Henry Mazi Smith Tyrus Wheat Carlos Watkins Linval Joseph Marshawn Kneeland Osa Odighizuwa Chauncey Golston DeMarvion Overshown Damone Clark	DE DT DT NT DE DT DE LB LB	6-4 6-3 6-2 6-3 6-4 6-3 6-2 6-5 6-3 6-2	255 328 263 305 329 267 294 285 LINEB 230 245	25 23 24 30 35 23 26 26 26 <b>ACKERS (6)</b> 24 24	2 2 8 15 R 4 4 2 3	Clemson Michigan Mississippi State Clemson East Carolina Western Michigan UCLA Iowa Texas Louisiana State	PS(Cin)-'24 D1-'23 UDFA-'23 (PS)WAS-'24 FA-'24 D2-'24 D3a-'21 D3b-'21 D3-'23 D5c-'22
	KJ Henry Mazi Smith Tyrus Wheat Carlos Watkins Linval Joseph Marshawn Kneeland Osa Odighizuwa Chauncey Golston DeMarvion Overshown Damone Clark Marist Liufau	DE DT DE DT DE DT DE LB LB LB	6-4 6-3 6-2 6-3 6-4 6-3 6-2 6-5 6-3 6-2 6-2 6-2	255 328 263 305 329 267 294 285 LINEB 230 245 234	25 23 24 30 35 23 26 26 26 <b>ACKERS (6)</b> 24 24 24 23	2 2 8 15 R 4 4 2 3 R	Clemson Michigan Mississippi State Clemson East Carolina Western Michigan UCLA Iowa Texas Louisiana State Notre Dame	PS(Cin)-'24 D1-'23 UDFA-'23 (PS)WAS-'24 FA-'24 D2-'24 D3a-'21 D3b-'21 D3b-'21 D3-'23 D5c-'22 D3b-'24
	KJ Henry Mazi Smith Tyrus Wheat Carlos Watkins Linval Joseph Marshawn Kneeland Osa Odighizuwa Chauncey Golston DeMarvion Overshown Damone Clark Marist Liufau Nick Vigil	DE DT DT DT DE DT DE LB LB LB LB	6-4 6-3 6-2 6-3 6-4 6-3 6-2 6-5 6-5 6-3 6-2 6-2 6-2 6-2	255 328 263 305 329 267 294 285 LINEB 230 245 234 230	25 23 24 30 35 23 26 26 26 <b>ACKERS (6)</b> 24 24 24 23 31	2 2 8 15 R 4 4 2 3 R 9	Clemson Michigan Mississippi State Clemson East Carolina Western Michigan UCLA Iowa Texas Louisiana State Notre Dame Utah State	PS(Cin)-'24 D1-'23 UDFA-'23 (PS)WAS-'24 FA-'24 D2-'24 D3a-'21 D3b-'21 D3b-'21 D3-'23 D5c-'22 D3b-'24 FA-'24
	KJ Henry Mazi Smith Tyrus Wheat Carlos Watkins Linval Joseph Marshawn Kneeland Osa Odighizuwa Chauncey Golston DeMarvion Overshown Damone Clark Marist Liufau Nick Vigil Eric Kendricks	DE DT DT DT DE DT DE LB LB LB LB LB	6-4 6-3 6-2 6-3 6-4 6-3 6-2 6-5 6-5 6-2 6-2 6-2 6-2 6-0	255 328 263 305 329 267 294 285 <b>LINEB</b> 230 245 234 230 245 234 230 232	25 23 24 30 35 23 26 26 26 <b>ACKERS (6)</b> 24 24 24 23 31 32	2 2 8 15 R 4 4 2 3 R 9 10	Clemson Michigan Mississippi State Clemson East Carolina Western Michigan UCLA Iowa Texas Louisiana State Notre Dame Utah State UCLA	PS(Cin)-'24 D1-'23 UDFA-'23 (PS)WAS-'24 FA-'24 D2-'24 D3a-'21 D3b-'21 D3b-'21 D3-'23 D5c-'22 D3b-'24 FA-'24 FA-'24
	KJ Henry Mazi Smith Tyrus Wheat Carlos Watkins Linval Joseph Marshawn Kneeland Osa Odighizuwa Chauncey Golston DeMarvion Overshown Damone Clark Marist Liufau Nick Vigil	DE DT DT DT DE DT DE LB LB LB LB	6-4 6-3 6-2 6-3 6-4 6-3 6-2 6-5 6-5 6-3 6-2 6-2 6-2 6-2	255 328 263 305 329 267 294 285 <b>LINEB</b> 230 245 234 230 232 232 240	25 23 24 30 35 23 26 26 26 <b>ACKERS (6)</b> 24 24 24 23 31 32 25	2 2 8 15 R 4 4 2 3 R 9	Clemson Michigan Mississippi State Clemson East Carolina Western Michigan UCLA Iowa Texas Louisiana State Notre Dame Utah State	PS(Cin)-'24 D1-'23 UDFA-'23 (PS)WAS-'24 FA-'24 D2-'24 D3a-'21 D3b-'21 D3b-'21 D3-'23 D5c-'22 D3b-'24 FA-'24
	KJ Henry Mazi Smith Tyrus Wheat Carlos Watkins Linval Joseph Marshawn Kneeland Osa Odighizuwa Chauncey Golston DeMarvion Overshown Damone Clark Marist Liufau Nick Vigil Eric Kendricks Buddy Johnson	DE DT DE DT NT DE DT DE LB LB LB LB LB LB LB LB	6-4 6-3 6-2 6-3 6-4 6-3 6-2 6-5 6-5 6-5 6-2 6-2 6-2 6-2 6-2 6-2	255 328 263 305 329 267 294 285 <b>LINEB</b> 230 245 234 230 232 234 230 232 240 <b>DEFENSIV</b>	25 23 24 30 35 23 26 26 <b>ACKERS (6)</b> 24 24 24 23 31 32 25 <b>TE BACKS (10)</b>	2 2 8 15 R 4 4 2 3 R 9 10 2	Clemson Michigan Mississippi State Clemson East Carolina Western Michigan UCLA Iowa Texas Louisiana State Notre Dame Utah State UCLA Texas A&M	PS(Cin)-'24 D1-'23 UDFA-'23 (PS)WAS-'24 FA-'24 D2-'24 D3a-'21 D3b-'21 D3b-'21 D3-'23 D5c-'22 D3b-'24 FA-'24 FA-'24 FA-'24 FA-'23
	KJ Henry Mazi Smith Tyrus Wheat Carlos Watkins Linval Joseph Marshawn Kneeland Osa Odighizuwa Chauncey Golston DeMarvion Overshown Damone Clark Marist Liufau Nick Vigil Eric Kendricks Buddy Johnson	DE DT DE DT NT DE DT DE UB LB LB LB LB LB LB LB CB	6-4 6-3 6-2 6-3 6-4 6-3 6-2 6-5 6-5 6-2 6-2 6-2 6-2 6-2 6-2 6-2 6-2 5-10	255 328 263 305 329 267 294 285 LINEB 230 245 234 230 232 234 230 232 240 DEFENSIV 190	25 23 24 30 35 23 26 26 <b>ACKERS (6)</b> 24 24 24 23 31 32 25 <b>FE BACKS (10)</b> 29	2 2 8 15 R 4 4 4 2 3 R 9 10 2 8	Clemson Michigan Mississippi State Clemson East Carolina Western Michigan UCLA Iouva Texas Louisiana State Notre Dame Utah State UCLA Texas A&M Michigan	PS(Cin)-'24 D1-'23 UDFA-'23 (PS)WAS-'24 FA-'24 D2-'24 D3a-'21 D3b-'21 D3b-'21 D3-'23 D5c-'22 D3b-'24 FA-'24 FA-'24 FA-'24 FA-'23 D3-'17
	KJ Henry Mazi Smith Tyrus Wheat Carlos Watkins Linval Joseph Marshawn Kneeland Osa Odighizuwa Chauncey Golston DeMarvion Overshown Damone Clark Marist Liufau Nick Vigil Eric Kendricks Buddy Johnson Jourdan Lewis Donovan Wilson	DE DT DE DT NT DE DT DE UB LB LB LB LB LB LB CB S	6-4 6-3 6-2 6-3 6-4 6-3 6-2 6-5 6-5 6-2 6-2 6-2 6-2 6-2 6-2 6-2 6-2 6-2 7-10 6-0	255 328 263 305 329 267 294 285 LINEB 230 245 234 230 232 240 DEFENSIV 190 205	25 23 24 30 35 23 26 26 <b>ACKERS (6)</b> 24 24 24 23 31 32 25 <b>TE BACKS (10)</b> 29 29	2 2 8 15 R 4 4 2 3 R 9 10 2 8 6	Clemson Michigan Mississippi State Clemson East Carolina Western Michigan UCLA Iouva Texas Louisiana State Notre Dame Utah State UCLA Texas A&M Michigan Texas A&M	PS(Cin)-'24 D1-'23 UDFA-'23 (PS)WAS-'24 FA-'24 D2-'24 D3a-'21 D3b-'21 D3b-'21 D3-'23 D5c-'22 D3b-'24 FA-'24 FA-'24 FA-'24 FA-'24 FA-'23 D3-'17 D6-'19
	KJ Henry Mazi Smith Tyrus Wheat Carlos Watkins Linval Joseph Marshawn Kneeland Osa Odighizuwa Chauncey Golston DeMarvion Overshown Damone Clark Marist Liufau Nick Vigil Eric Kendricks Buddy Johnson Jourdan Lewis Donovan Wilson Trevon Diggs	DE DT DE DT NT DE DT DE CB S CB	6-4 6-3 6-2 6-3 6-4 6-3 6-2 6-5 6-5 6-2 6-2 6-2 6-2 6-2 6-2 6-2 6-2 6-2 6-2	255 328 263 305 329 267 294 285 LINEB 230 245 234 230 232 240 DEFENSIV 190 205 204	25 23 24 30 35 23 26 26 26 <b>ACKERS (6)</b> 24 24 23 31 32 25 <b>FE BACKS (10)</b> 29 29 29 26	2 2 8 15 R 4 4 4 2 3 R 9 10 2 8 6 5	Clemson Michigan Mississippi State Clemson East Carolina Western Michigan UCLA Iowa Texas Louisiana State Notre Dame Utah State UCLA Texas A&M Michigan Texas A&M Alabama	PS(Cin)-'24 D1-'23 UDFA-'23 (PS)WAS-'24 FA-'24 D2-'24 D3a-'21 D3b-'21 D3b-'21 D3-'23 D5c-'22 D3b-'24 FA-'24 FA-'24 FA-'24 FA-'24 FA-'24 FA-'24 FA-'21 D3-'17 D6-'19 D2-'20
	KJ Henry Mazi Smith Tyrus Wheat Carlos Watkins Linval Joseph Marshawn Kneeland Osa Odighizuwa Chauncey Golston DeMarvion Overshown Damone Clark Marist Liufau Nick Vigil Eric Kendricks Buddy Johnson Jourdan Lewis Donovan Wilson Trevon Diggs Markquese Bell	DE DT DT DT DE DT DE CB S CB S	6-4 6-3 6-2 6-3 6-4 6-3 6-2 6-2 6-2 6-2 6-2 6-2 6-2 6-2 6-2 6-2	255 328 263 305 329 267 294 285 <b>LINEB</b> 230 245 234 230 232 240 <b>DEFENSIV</b> 190 205 204 218	25 23 24 30 35 23 26 26 26 26 24 24 23 31 32 25 7E BACKS (10) 29 29 29 26 24	2 2 8 15 R 4 4 4 2 3 R 9 10 2 8 6 5 3	Clemson Michigan Mississippi State Clemson East Carolina Western Michigan UCLA Iowa Texas Louisiana State Notre Dame Utah State UCLA Texas A&M Michigan Texas A&M Alabama Florida A&M	PS(Cin)-'24 D1-'23 UDFA-'23 (PS)WAS-'24 FA-'24 D2-'24 D3a-'21 D3b-'21 D3b-'21 D3b-'21 D3b-'24 FA-'24 FA-'24 FA-'24 FA-'24 FA-'24 FA-'24 FA-'23 D3-'17 D6-'19 D2-'20 UDFA-'22
	KJ Henry Mazi Smith Tyrus Wheat Carlos Watkins Linval Joseph Marshawn Kneeland Osa Odighizuwa Chauncey Golston DeMarvion Overshown Damone Clark Marist Liufau Nick Vigil Eric Kendricks Buddy Johnson Jourdan Lewis Donovan Wilson Trevon Diggs Markquese Bell Caelen Carson	DE DT DE DT NT DE DT DE U U U U U U U U U U U U U U U U U U	6-4 6-3 6-2 6-3 6-4 6-3 6-2 6-5 6-2 6-2 6-2 6-2 6-2 6-2 6-2 6-2 6-2 6-0 6-2 5-10 6-0 6-1 6-2 6-2 6-0	255 328 263 305 329 267 294 285 LINEB 230 245 234 230 245 234 230 232 240 DEFENSIV 190 205 204 218 193	25 23 24 30 35 23 26 26 26 26 24 24 23 31 32 25 7E BACKS (10) 29 29 29 29 26 24 22	2 2 8 15 R 4 4 2 3 R 9 10 2 8 6 5 3 8 R	Clemson Michigan Mississippi State Clemson East Carolina Western Michigan UCLA Iowa Texas Louisiana State Notre Dame Utah State UCLA Texas A&M Michigan Texas A&M Alabama Florida A&M Wake Forest	PS(Cin)-'24 D1-'23 UDFA-'23 (PS)WAS-'24 FA-'24 D2-'24 D3a-'21 D3b-'21 D3b-'21 D3b-'21 D3b-'24 FA-'24 FA-'24 FA-'24 FA-'24 FA-'24 FA-'24 FA-'24 D3-'17 D6-'19 D2-'20 UDFA-'22 D5-'24
	KJ Henry Mazi Smith Tyrus Wheat Carlos Watkins Linval Joseph Marshawn Kneeland Osa Odighizuwa Chauncey Golston DeMarvion Overshown Damone Clark Marist Liufau Nick Vigil Eric Kendricks Buddy Johnson Jourdan Lewis Donovan Wilson Trevon Diggs Markquese Bell Caelen Carson Israel Mukuamu	DE DT DT DT DE DT DE DT DE LB LB LB LB LB LB LB CB S S CB S S CB S S	6-4 6-3 6-2 6-3 6-4 6-3 6-2 6-2 6-2 6-2 6-2 6-2 6-2 6-2 6-2 6-2	255 328 263 305 329 267 294 285 <b>LINEB</b> 230 245 234 230 245 234 230 232 240 <b>DEFENSIV</b> 190 205 204 218 193 215	25 23 24 30 35 23 26 26 26 24 24 23 31 32 25 <b>F BACKS (10)</b> 29 29 29 29 29 26 24 24	2 2 8 15 R 4 4 4 2 3 R 9 10 2 8 6 5 3 8 6 5 3 8 8 4	Clemson Michigan Mississippi State Clemson East Carolina Western Michigan UCLA Iowa Texas Louisiana State Notre Dame Utah State UCLA Texas A&M Michigan Texas A&M Alabama Florida A&M Wake Forest South Carolina	PS(Cin)-'24 D1-'23 UDFA-'23 (PS)WAS-'24 FA-'24 D2-'24 D3a-'21 D3b-'21 D3b-'21 D3b-'21 D3b-'24 FA-'24 FA-'24 FA-'24 FA-'24 FA-'24 FA-'24 FA-'24 FA-'24 FA-'22 D3-'17 D6-'19 D2-'20 UDFA-'22 D5-'24 D6b-'21
	KJ Henry Mazi Smith Tyrus Wheat Carlos Watkins Linval Joseph Marshawn Kneeland Osa Odighizuwa Chauncey Golston DeMarvion Overshown Damone Clark Marist Liufau Nick Vigil Eric Kendricks Buddy Johnson Jourdan Lewis Donovan Wilson Trevon Diggs Markquese Bell Caelen Carson Israel Mukuamu Andrew Booth	DE DT DT DT DE DT DE DT DE LB LB LB LB LB LB CB S CB S CB S CB	6-4 6-3 6-2 6-3 6-4 6-3 6-2 6-2 6-2 6-2 6-2 6-2 6-2 6-2 6-2 6-2	255 328 263 305 329 267 294 285 <b>LINEB</b> 230 245 234 230 232 240 <b>DEFENSIV</b> 190 205 204 218 193 215 200	25 23 24 30 35 23 26 26 26 24 24 23 31 32 25 <b>FE BACKS (10)</b> 29 29 29 29 29 26 24 24 22 24 22	2 2 8 15 R 4 4 4 2 3 R 9 10 2 8 6 5 3 8 6 5 3 8 8 6 5 3 8 8 4 3	Clemson Michigan Mississippi State Clemson East Carolina Western Michigan UCLA Iowa Texas Louisiana State Notre Dame Utah State UCLA Texas A&M Michigan Texas A&M Alabama Florida A&M Wake Forest South Carolina Clemson	PS(Cin)-'24 D1-'23 UDFA-'23 (PS)WAS-'24 FA-'24 D2-'24 D3a-'21 D3b-'21 D3b-'21 D3b-'21 D3b-'24 FA-'24 FA-'24 FA-'24 FA-'24 FA-'24 FA-'24 FA-'24 D3-'17 D6-'19 D2-'20 UDFA-'22 D5-'24 D6b-'21 T(MIN)-'24
	KJ Henry Mazi Smith Tyrus Wheat Carlos Watkins Linval Joseph Marshawn Kneeland Osa Odighizuwa Chauncey Golston DeMarvion Overshown Damone Clark Marist Liufau Nick Vigil Eric Kendricks Buddy Johnson Jourdan Lewis Donovan Wilson Trevon Diggs Markquese Bell Caelen Carson Israel Mukuamu Andrew Booth Malik Hooker	DE DT DT DT DE DT DE DT DE LB LB LB LB LB LB LB CB S CB S CB S CB	6-4 6-3 6-2 6-3 6-4 6-3 6-2 6-2 6-5 6-2 6-2 6-2 6-2 6-2 6-2 6-2 6-2 6-2 6-2	255 328 263 305 329 267 294 285 <b>LINEB</b> 230 245 234 230 232 240 <b>DEFENSIV</b> 190 205 204 218 193 215 200 215	25 23 24 30 35 23 26 26 26 24 24 23 31 32 25 <b>E BACKS (10)</b> 29 29 29 29 29 29 29 26 24 22 24 22 24 22	2 2 8 15 R 4 4 4 2 3 R 9 10 2 8 6 5 3 8 6 5 3 8 8	Clemson Michigan Mississippi State Clemson East Carolina Western Michigan UCLA Iowa UCLA Iowa UCLA Texas Louisiana State Notre Dame Utah State UCLA Texas A&M Michigan Texas A&M Michigan Florida A&M Wake Forest South Carolina Clemson Ohio State	PS(Cin)-'24 D1-'23 UDFA-'23 (PS)WAS-'24 FA-'24 D2-'24 D3a-'21 D3b-'21 D3b-'21 D3b-'21 D3b-'24 FA-'24 FA-'24 FA-'24 FA-'24 FA-'24 FA-'24 D3-'17 D6-'19 D2-'20 UDFA-'22 D5-'24 D6b-'21 T(MIN)-'24 FA-'21
	KJ Henry Mazi Smith Tyrus Wheat Carlos Watkins Linval Joseph Marshawn Kneeland Osa Odighizuwa Chauncey Golston DeMarvion Overshown Damone Clark Marist Liufau Nick Vigil Eric Kendricks Buddy Johnson Jourdan Lewis Donovan Wilson Trevon Diggs Markquese Bell Caelen Carson Israel Mukuamu Andrew Booth Malik Hooker C.J. Goodwin	DE DT DT DT DE DT DE DT DE LB LB LB LB LB LB LB CB S CB S CB S CB	6-4 6-3 6-2 6-3 6-4 6-3 6-2 6-5 6-2 6-2 6-2 6-2 6-2 6-2 6-2 6-2 6-2 6-2	255 328 263 305 329 267 294 285 <b>LINEB</b> 230 245 234 230 245 234 230 245 234 230 245 234 230 245 234 230 232 240 <b>DEFENSIV</b> 190 205 204 218 193 215 200 215 200 215 195	25 23 24 30 35 23 26 26 26 24 24 23 31 32 25 <b>E BACKS (10)</b> 29 29 29 29 29 29 29 29 29 29 29 20 29 29 29 29 29 20 24 24 22 24 24 22 24 24 31 31 32 32 31 32 32 31 32 32 31 32 32 32 32 32 32 32 32 32 32 32 32 32	2 2 8 15 R 4 4 4 2 3 R 9 10 2 8 6 5 3 8 6 5 3 8 8 9	Clemson Michigan Mississippi State Clemson East Carolina Western Michigan UCLA Iowa Texas Louisiana State Notre Dame Utah State UCLA Texas A&M Michigan Texas A&M Michigan Florida A&M Wake Forest South Carolina Clemson Ohio State California (PA)	PS(Cin)-'24 D1-'23 UDFA-'23 (PS)WAS-'24 FA-'24 D2-'24 D3a-'21 D3b-'21 D3b-'21 D3b-'21 D3b-'24 FA-'24 FA-'24 FA-'24 FA-'24 FA-'24 FA-'24 FA-'24 FA-'24 FA-'24 FA-'24 FA-'24 FA-'24 FA-'21 D5-'24 D6b-'21 T (MIN)-'24 FA-'21 PS(Cin)-'18
	KJ Henry Mazi Smith Tyrus Wheat Carlos Watkins Linval Joseph Marshawn Kneeland Osa Odighizuwa Chauncey Golston DeMarvion Overshown Damone Clark Marist Liufau Nick Vigil Eric Kendricks Buddy Johnson Jourdan Lewis Donovan Wilson Trevon Diggs Markquese Bell Caelen Carson Israel Mukuamu Andrew Booth Malik Hooker	DE DT DT DT DE DT DE DT DE LB LB LB LB LB LB LB CB S CB S CB S CB	6-4 6-3 6-2 6-3 6-4 6-3 6-2 6-2 6-5 6-2 6-2 6-2 6-2 6-2 6-2 6-2 6-2 6-2 6-2	255 328 263 305 329 267 294 285 LINEB 230 245 234 230 232 240 DEFENSIV 190 205 204 218 193 215 200 215 195 215	25 23 24 30 35 23 26 26 26 24 24 23 31 32 25 <b>* BACKS (10)</b> 29 29 29 29 29 26 24 29 29 29 26 24 24 22 24 24 22 24 24 28 34 24	2 2 8 15 R 4 4 4 2 3 R 9 10 2 8 6 5 3 8 6 5 3 8 8	Clemson Michigan Mississippi State Clemson East Carolina Western Michigan UCLA Iowa UCLA Iowa UCLA Texas Louisiana State Notre Dame Utah State UCLA Texas A&M Michigan Texas A&M Michigan Florida A&M Wake Forest South Carolina Clemson Ohio State	PS(Cin)-'24 D1-'23 UDFA-'23 (PS)WAS-'24 FA-'24 D2-'24 D3a-'21 D3b-'21 D3b-'21 D3b-'21 D3b-'24 FA-'24 FA-'24 FA-'24 FA-'24 FA-'24 FA-'24 D3-'17 D6-'19 D2-'20 UDFA-'22 D5-'24 D6b-'21 T(MIN)-'24 FA-'21
	KJ Henry Mazi Smith Tyrus Wheat Carlos Watkins Linval Joseph Marshawn Kneeland Osa Odighizuwa Chauncey Golston DeMarvion Overshown Damone Clark Marist Liufau Nick Vigil Eric Kendricks Buddy Johnson Jourdan Lewis Donovan Wilson Trevon Diggs Markquese Bell Caelen Carson Israel Mukuamu Andrew Booth Malik Hooker C.J. Goodwin Juanyeh Thomas	DE DT DT DT DE DT DE DT DE CB CB CB CB S CB S CB S CB S CB S CB S	6-4 6-3 6-2 6-3 6-2 6-2 6-2 6-2 6-2 6-2 6-2 6-2 6-2 6-2	255 328 263 305 329 267 294 285 LINEB 230 245 234 230 245 234 230 232 240 DEFENSIV 190 205 204 218 193 215 200 215 195 215 SPECI	25 23 24 30 35 23 26 26 26 24 24 23 31 32 25 <b>TE BACKS (10)</b> 29 29 29 29 26 24 29 29 26 24 22 24 24 22 24 24 22 24 24 24 24 24	2 2 8 15 R 4 4 4 2 3 R 9 10 2 8 6 5 3 R 4 3 8 9 2	Clemson Michigan Mississippi State Clemson East Carolina Western Michigan UCLA Iowa Texas Louisiana State Notre Dame Utah State UCLA Texas A&M Michigan Texas A&M Michigan Texas A&M Alabama Florida A&M Wake Forest South Carolina Clemson Ohio State California (PA) Georgia Tech	PS(Cin)-'24 D1-'23 UDFA-'23 (PS)WAS-'24 FA-'24 D2-'24 D3a-'21 D3b-'21 D3b-'21 D3b-'21 D3b-'24 FA-'24 FA-'24 FA-'24 FA-'24 FA-'24 FA-'24 FA-'24 FA-'24 FA-'24 FA-'22 D5-'24 D6b-'21 T (MIN)-'24 FA-'21 PS(Cin)-'18 UDFA-'22
	KJ Henry Mazi Smith Tyrus Wheat Carlos Watkins Linval Joseph Marshawn Kneeland Osa Odighizuwa Chauncey Golston DeMarvion Overshown Damone Clark Marist Liufau Nick Vigil Eric Kendricks Buddy Johnson Jourdan Lewis Donovan Wilson Trevon Diggs Markquese Bell Caelen Carson Israel Mukuamu Andrew Booth Malik Hooker C.J. Goodwin	DE DT DT DT DE DT DE DT DE LB LB LB LB LB LB LB CB S CB S CB S CB	6-4 6-3 6-2 6-3 6-4 6-3 6-2 6-5 6-2 6-2 6-2 6-2 6-2 6-2 6-2 6-2 6-2 6-2	255 328 263 305 329 267 294 285 LINEB 230 245 234 230 232 240 DEFENSIV 190 205 204 218 193 215 200 215 195 215	25 23 24 30 35 23 26 26 26 24 24 23 31 32 25 <b>* BACKS (10)</b> 29 29 29 29 29 29 26 24 22 24 22 24 22 24 22 24 22 24 22 24 22 24 22 24 22 24 22 24 22 24 24	2 2 8 15 R 4 4 4 2 3 R 9 10 2 8 6 5 3 8 6 5 3 8 8 9	Clemson Michigan Mississippi State Clemson East Carolina Western Michigan UCLA Iowa Texas Louisiana State Notre Dame Utah State UCLA Texas A&M Michigan Texas A&M Michigan Florida A&M Wake Forest South Carolina Clemson Ohio State California (PA)	PS(Cin)-'24 D1-'23 UDFA-'23 (PS)WAS-'24 FA-'24 D2-'24 D3a-'21 D3b-'21 D3b-'21 D3b-'21 D3b-'24 FA-'24 FA-'24 FA-'24 FA-'24 FA-'24 FA-'24 FA-'24 FA-'24 FA-'24 FA-'24 FA-'24 FA-'24 FA-'21 D5-'24 D6b-'21 T (MIN)-'24 FA-'21 PS(Cin)-'18

# HOW THE COWBOYS WERE BUILT/CONTRACT STATUS

YEAR	DRAFT PICKS (32)	FREE AGENTS (11)	COLLEGE FREE AGENTS (12)	TRADES/WAIVERS (4)	PRACTICE SQUAD (3)
2014	Z. Martin (1st) D. Lawrence (2nd) *		(1)		
2016	E. Elliott (1st) D. Prescott (4th)				
2017	J. Lewis (3rd)				
2018					C. Goodwin (PS Cin -'18)
2019	D. Wilson (6th)				
2020	C. Lamb (1st) T. Diggs (2nd)	C. Rush (FA-'20)	R. Dowdle (UDFA-'20) T. Steele (UDFA-'20)		
2021	M. Parsons (1st) O. Odighizuwa (3rd-a) C. Golston (3rd-b) I. Mukuamu (6th-b)	B. Anger (FA-'21) M. Hooker (FA-'21)			
2022	T. Smith (1st) S. Williams (2nd) * J. Tolbert (3rd) J. Ferguson (4th) D. Bland (5th) * D. Clark (5th) M. Waletzko (5th)	B. Hoffman (FA-'22)	M. Bell (UDFA-'22) J. Thomas (UDFA-'22) K. Turpin (UDFA-'22)		
2023	M. Smith (1st) L. Schoonmaker (2nd) D. Overshown (3rd) A. Richards (5th) D. Vaughn (6th) J. Brooks (7th)	B. Aubrey (FA-'23) C. Edoga (UFA Atl -'23) * B. Johnson (FA '23) T. Sieg (FA-'23)	T. Bass (UDFA-'23) E. Bostick (UDFA-'23) * D. Johnson (UDFA-'23) * H. Luepke (UDFA-'23) J. Stephens (UDFA-'23) T. Wheat (UDFA-'23)	B. Cooks (T Hou -'23) * T. Lance (T SF -'23)	
2024	T. Guyton (1st) M. Kneeland (2nd) C. Beebe (3rd-a) M. Liufau (3rd-b) C. Carson (5th) R. Flournoy (6th) N. Thomas (7th-a) *	L. Joseph (FA-'24) E. Kendricks (FA-'24) N. Vigil (FA-'24)	B. Spann-Ford (UDFA-'24)	A. Booth (T MIN -'24) J. Phillips (T NYG -'24) *	K. Henry (PS Cin -'24) C. Watkins (PS WAS-'24)

Key: \* Reserve/Injured

		CONTRACT	STATUS		
PLAYER	SIGNED THROUGH	PLAYER	SIGNED THROUGH	PLAYER	SIGNED THROUGH
Bryan Anger	2024	KJ Henry	2025	Asim Richards	
Brandon Aubrey	2025	Brock Hoffman	2024	Cooper Rush	2024
T.J. Bass	2025	Malik Hooker	2026	Luke Schoonmaker	
Cooper Beebe	2027	Buddy Johnson		Trent Sieg	2024
	2024	Durrell Johnson *		Mazi Smith	
	2025	Linval Joseph		Tyler Smith	202
Andrew Booth	2025	Eric Kendricks		Brevyn Spann-Ford	2024
Earl Bostick *	2025	Marshawn Kneeland	2027	Terence Steele	2028
Jalen Brooks		CeeDee Lamb		John Stephens	
Caelen Carson	2027	Trey Lance	2024	Juanyeh Thomas	
Damone Clark		DeMarcus Lawrence *		Nate Thomas *	
Brandin Cooks *	2024	Jourdan Lewis		Jalen Tolbert	
Trevon Diggs		Marist Liufau	2027	KaVontae Turpin	2024
Rico Dowdle		Hunter Luepke	2025	Deuce Vaughn	
Chuma Edoga *		Zack Martin		Nick Vigil	2024
		Israel Mukuamu		Matt Waletzko	
Jake Ferguson	2025	Osa Odighizuwa		Carlos Watkins	
Ryan Flournoy	2027	DeMarvion Overshown		Tyrus Wheat	
		Micah Parsons	2024	Sam Williams *	
		Jordan Phillips *		Donovan Wilson	
		Dak Prescott			

# 2024 DALLAS COWBOYS CONTRACT ANALYSIS

	OFFENSE	2024	2025	2026	2027	2028	2029	2030
~	Lance, Trey		UFA					
QB	Prescott, Dak						UFA	
Ŭ	Rush, Cooper		UFA					
	Dowdle, Rico		UFA					
RB	Elliott, Ezekiel		UFA					
2	Luepke, Hunter			RFA	UFA			
	Vaughn Deuce				UFA			
	Brooks, Jalen				UFA			
	Cooks, Brandin (IR-R)*		UFA					
WR	Flournoy, Ryan					UFA		
3	Lamb, CeeDee						UFA	
	Tolbert, Jalen			UFA				
	Turpin, KaVontae		RFA	UFA				
	Ferguson, Jake			UFA				
ш	Schoonmaker, Luke				UFA			
F	Spann-Ford, Brevyn				RFA	UFA		
	Stephens, John			RFA	UFA			
	Bass, T.J.			RFA	UFA			
	Beebe, Cooper					UFA		
	Bostick, Earl (IR)*			ERFA	RFA	UFA		
	Edoga, Chuma (IR)*		UFA					
	Guyton, Tyler					OPTION	UFA	
<b>_</b>	Hoffman, Brock		ERFA	RFA	UFA			
0	Martin, Zack		UFA					
	Richards, Asim				UFA			
	Smith, Tyler			OPTION	UFA			
	Steele, Terence						UFA	
	Thomas, Nate (IR)*					UFA		
	Waletzko, Matt			UFA				

	DEFENSE	2024	2025	2026	2027	2028	2029	2030
	Golston, Chauncey		UFA					
	Henry, KJ			RFA	UFA			
	Johnson, Durrell (IR)*			ERFA	RFA	UFA		
	Joseph, Linval		UFA					
	Kneeland, Marshawn					UFA		
	Lawrence, DeMarcus (IR-R)*		UFA					
Б	Odighizuwa, Osa		UFA					
	Parsons, Micah		OPTION	UFA				
	Philips, Jordan (IR)*		UFA					
	Smith, Mazi				OPTION	UFA		
	Watkins, Carlos		UFA					
	Wheat, Tyrus		ERFA	RFA	UFA			
	Williams, Sam (IR)*			UFA				
	Clark, Damone			UFA				
	Johnson, Buddy			UFA				
B	Kendricks, Eric		UFA					
	Liufau, Marist					UFA		
	Overshown, DeMarvion				UFA			
	Vigil, Nick		UFA					
	Bell, Markquese		RFA	UFA				
	Bland, DaRon (IR-R)*			UFA				
	Booth, Andrew			UFA				
	Carson, Caelen					UFA		
~ ~	Diggs, Trevon						UFA	
DB	Goodwin, C.J.		UFA					
_	Hooker, Malik				UFA			
	Lewis, Jourdan		UFA					
	Mukuamu, Israel		UFA					
	Thomas, Juanyeh		RFA	UFA				
	Wilson, Donovan			UFA				

	SPECIAL TEAMS	2024	2025	2026	2027	2028	2029	2030
	Anger, Bryan		UFA					
ST S	Aubrey, Brandon			RFA	UFA			
••	Sieg, Trent		UFA					

Player is under contract for season

Player will be an exclusive rights free agent

Player will be an unrestricted free agent

Player will be a restricted free agent

Player has a club option available

### WHEN BUILT AND WHEN THEY GOT TO THE COWBOYS

**1st Round (10)** [16] Zack Martin (2014) [20] Brandin Cooks (2014-NO)\* [4] Ezekiel Elliott (2016) [15] Malik Hooker (2017-IND) [17] CeeDee Lamb (2020) [3] Trey Lance (2021-SF) [12] Micah Parsons (2021) [24] Tyler Smith (2022) [26] Mazi Smith (2023) [29] Tyler Guyton (2024)

- 2nd Round (10) [46] Linval Joseph (2010-NYG) [34] DeMarcus Lawrence (2014)\* [34] DeMarcus Lawrence (2014)<sup>2</sup>
  [45] Eric Kendricks (2015-MIN)
  [52] Jordan Phillips (2015-MIA)\*
  [41] Dalvin Cook (2017-MIN)^
  [51] Trevon Diggs (2020)
  [42] Andrew Booth (2022-MIN)
  [56] Sam Williams (2022)\*
  [58] Luke Schoonmaker (2023)
  [56] Marshawn Kneeland (2024)

#### Key: \* Reserve/Injured, ^ Practice Squad

#### 2014 (2) Zack Martin, Round 1 DeMarcus Lawrence, Round 2\*

2016 (2) Ezekiel Elliott, Round 1 Dak Prescott, Round 4

2017 (1) Jourdan Lewis, Round 3

<u>2018 (1)</u> C.J. Goodwin, Practice Squad (CIN)

2019 (1) Donovan Wilson, Round 6

2020 (5) CeeDee Lamb, Round 1 Trevon Diggs, Round 2 Rico Dowdle, UDFA Cooper Rush, FA **Terence Steele, UDFA** 

2021 (7) Micah Parsons, Round 1 Chauncey Golston, Round 3 Osa Odighizuwa, Round 3 Josh Ball, Round 4<sup>A</sup> Israel Mukuamu, Round 6 Bryan Anger, FA Malik Hooker, FA

2022 (12) Tyler Smith, Round 1 Sam Williams, Round 2\* Jalen Tolbert, Round 3 Jake Ferguson, Round 4 DaRon Bland, Round 5\* Damone Clark, Round 5 Matt Waletzko, Round 5 Matrkquese Bell, UDFA Malik Davis, UDFA^ Brock Hoffman. FA Brock Hoffman, FA Juanyeh Thomas, UDFA KaVontae Turpin, UDFA

 
 3rd Round (10)

 [70] Bryan Anger (2012-JAX)

 [87] Nick Vigil (2016-CIN)

 [92] Jourdan Lewis (2017)

 [92] Chuma Edoga (2019-NYJ)\*

 [75] Osa Odighizuwa (2021)

 [84] Chauncey Golston (2021)

 [88] Jalen Tolbert (2022)

 [90] DeMarvion Overshown (2022)
 [90] DeMarvion Overshown (2023) [73] Cooper Beebe (2024) [87] Marist Liufau (2024)

**4th Round (6)** [135] Dak Prescott (2016) [116] Carl Lawson (2017-CIN)^ [142] Carlos Watkins (2017-HOU) [138] Josh Ball (2021)^ [140] Buddy Johnson (2021-PIT) [129] Jake Ferguson (2022)

 Sth Round (7)

 Amani Oruwariye (2019-DET)^

 [155] Matt Waletzko (2022)

 [167] DaRon Bland (2022)\*

 [176] Damone Clark (2022)

 [137] KJ Henry (2023-WAS)

 [169] Asim Richards (2023)

 [174] Caelen Carson (2024)

6th Round (5) [206] Kelvin Harmon (2019-WAS)<sup>A</sup> [213] Donovan Wilson (2019) [227] Israel Mukuamu (2021) [212] Deuce Vaughn (2023) [216] Ryan Flournoy (2024)

7th Round (3) [232] Phil Hoskins (2021-CAR)^ [244] Jalen Brooks (2023) [233] Nate Thomas (2024)\*

[233] Nate Thomas (2024)\* Undrafted (27) C.J. Goodwin (2014-PIT) Cooper Rush (2017) Dakoda Shepley (2018)\* Trent Sieg (2018) Kemon Hall (2019)\* Darius Harris (2019)\* Rico Dowdle (2020) Terence Steele (2020) Markquese Bell (2022) Malik Davis (2022)\* Brock Hoffman (2022) Juanyeh Thomas (2022) Brandon Aubrey (2023) T.J. Bass (2023)\* Josh Butler (2023)\* Jalen Cropper (2023)\* Durrell Johnson (2023)\* Hunter Luepke (2023) Tyrus Wheat (2023) Tyrus Wheat (2023) Emany Johnson (2024)\* Brock Mogensen (2024)\* Brock Mogensen (2024)\*

#### WHEN THEY GOT TO THE COWBOYS

WHEN THEY GOT TO TH 2023 (22) Mazi Smith, Round 1 Luke Schoonmaker, Round 2 DeMarvion Overshown, Round 3 Asim Richards, Round 5 Deuce Vaughn, Round 6 Jalen Brooks, Round 7 Brandon Aubrey, FA T.J. Bass, UDFA Earl Bostick, UDFA\* Josh Butler, FA^ Brandin Cooks, Trades (HOU)\* Jalen Cropper, UDFA^ Chuma Edoga, UFA (ATL)\* Princeton Fant, UDFA^ Buddy Johnson, FA Durrell Johnson, UDFA\* Trey Lance, Trades (SF) Hunter Luepke, UDFA Dakoda Shepley, FA Trent Sieg, FA Trent Sieg, FA John Stephens, UDFA Tyrus Wheat, UDFA

2024 (25) Tyler Guyton, Round 1 Marshawn Kneeland, Round 2 Cooper Beebe, Round 3 Marist Liufau, Round 3 Caelen Carson, Round 5 Ryan Flournoy, Round 6 Nate Thomas, Round 7\* Andrew Booth, Trades (MIN) Dalvin Cook, FA\* Denzel Daxon, UDFA\* Kemon Hall, Waivers (SF)\* Kelvin Harmon, FA\* Darius Harris, FA\* 2024 (25) Darius Harris, FA<sup>^</sup> KJ Henry, Practice Squad (CIN) Phil Hoskins, FA<sup>^</sup> Emany Johnson, UDFA<sup>^</sup> Linval Joseph, FA Eric Kendricks, FA Carl Lawson, FA<sup>^</sup> Carl Lawson, FA\* Brock Mogensen, UDFA\* Amani Oruwariye, FA\* Jordan Phillips, Trades (NYG)\* Brevyn Spann-Ford, UDFA Nick Vigil, FA Carlos Watkins, Practice Squad (WAS)

### **2024 TRANSACTIONS BY DATE**

- Jan. 15......Signed Earl Bostick, Josh Butler, Jalen Cropper, Princeton Fant, Buddy Johnson, Durrell Johnson, Racey McMath and Sheldrick Redwine as Reserve/Future.
- Jan. 16...... Signed Dakoda Shepley as Reserve/Future.
- Jan. 17 ...... Signed Martavis Bryant, Snoop Conner and Malik Davis as Reserve/Future.
- March 6..... Signed Carl Davis.
- March 14... Signed Jourdan Lewis and Trent Sieg.
- March 15... Signed C.J. Goodwin and Eric Kendricks.
- March 19...Signed Rico Dowdle.
- April 11.....Signed Chuma Edoga.
- April 16 ..... Signed Royce Freeman.
- April 29 ..... Signed Damien Wilson.
- April 30 ..... Signed **Tyron Billy-Johnson**. May 8 ...... Released **Martavis Bryant**.
- May 10......Signed Cooper Beebee, Caelen Carson, Corey Crooms, Denzel Daxon, Josh DeBerry, Ryan Flournoy, Tyler Guyton, Alec Holler, Cam Johnson, Emany Johnson, Jason Johnson, Marist Liufau, Brock Mogensen, Nathaniel Peat, Justin Rogers, Brevyn Spann-Ford, Nate Thomas, Byron Vaughns and Julius Wood.
- June 11 ..... Signed Marshawn Kneeland.
- June 18.....Signed Gareon Conley and Willie Harvey.
- July 25 ..... Placed Trevon Diggs on Active/PUP.
- July 27 ..... Signed Deontay Burnett and Kelvin Harmon and released Gareon Conley.
- July 28 ..... Acquired Kemon Hall off waivers from San Francisco.
- July 30 ..... Trevon Diggs passed his physical and was removed from Active/PUP.
- Aug. 1 ...... Signed AI-Quadin Muhammad and Shaka Toney and waived/injured Corey Crooms.
- Aug. 6 ...... Waived Byron Vaughns, placed CeeDee Lamb on Reserve/Did Not Report, placed Sam Williams on Reserve/Injured and signed Darius Harris, Albert Huggins and Nick Vigil.
- Aug. 9 ...... Traded Nahshon Wright to Minnesota for Andrew Booth.
- Aug. 14 ..... Waived/Injured Shaka Toney and signed Cohl Cabral.
- Aug. 15 ..... Released Carl Davis and acquired Jordan Phillips via trade from the N.Y. Giants.
- Aug. 18 ..... Placed Earl Bostick on Reserve/Injured and signed Carl Lawson.
- Aug. 20 ..... Released Sheldrick Redwine.
- Aug. 26 ..... Waived Deontay Burnett, Cohl Cabral, Josh DeBerry, Willie Harvey, Alec Holler, Cam Johnson, Jason Johnson, Nathaniel Peat and Eric Scott. Waived/Injured David Durden, Viliami Fehoko and Durrell Johnson. Released Tyron Billy-Johnson, Albert Huggins and Damien Wilson. Signed CeeDee Lamb to a four-year contract extension.
- Aug. 27 ..... Waived Josh Ball, Josh Butler, Snoop Conner, Jalen Cropper, Malik Davis, Denzel Daxon, Princeton Fant, Kemon Hall, Kelvin Harmon, Emany Johnson, Racey McMath, Brock Mogensen, Justin Rogers, Julius Wood. Released Royce Freeman, Darius Harris, Carl Lawson, Dakoda Shepley and Nick Vigil. Placed DaRon Bland on Reserve/Injured - Designated for Return and Nate Thomas on Reserve/Injured. Signed Linval Joseph. Signed CeeDee Lamb to a four-year contrract extension and placed him on Reserve/Exempt.
- Aug. 28 ..... Signed Josh Ball, Josh Butler, Jalen Cropper, Malik Davis, Denzel Daxon, Princeton Fant, Kemon Hall, Darius Harris, Kelvin Harmon, Emany Johnson, Carl Lawson, Brock Mogensen, Dakoda Shepley and Nick Vigil to the practice squad. Released Al-Quadin Muhammad.
- Aug. 29 ..... Signed Dalvin Cook, Amani Oruwariye and Phil Hoskins to the practice squad and placed Chuma Edoga on Reserve/Injured.
- Sept. 7 ..... Activated CeeDee Lamb from Reserve/Exempt.
- Sept. 9 ..... Signed **Dak Prescott** to a four-year contract extension.
- Sept. 18 .... Placed Jordan Phillips on Reserve/Injured and signed Carlos Watkins.
- Oct. 1 ...... Placed DeMarcus Lawrence on Reserve/Injured and signed KJ Henry.
- Oct. 5 ...... Placed Brandin Cooks on Reserve/Injured and signed Nick Vigil to the active roster.

### 2024 TRANSACTIONS BY PLAYER

**BEEBEE.** Cooper - G/C 5/10.....Signed BILLY-JOHNSON, Tyron - WR 4/30.....Signed 8/26.....Released **BOOTH, Andrew - CB** 8/9.....Acquired via trade from Minnesota **BOSTICK. Earl - T** 1/15.....Signed as a Reserve/Future 8/18......Placed on Reserve/Injured **BRYANT, Martavis - WR** 1/17......Signed as a Reserve/Future 5/8.....Released **BURNETT, Deontay - WR** 7/27.....Signed 8/26......Waived BALL, Josh - T 8/27......Waived 8/28......Signed to practice squad BLAND, DaRon - CB 8/27......Placed on Reserve/Injured-DFR BUTLER, Josh - CB 1/15......Signed as a Reserve/Future 8/27......Waived 8/28......Signed to practice squad CABRAL, Cohl - C 8/14.....Śigned 8/26......Waived CARSON, Caelen - CB 5/10.....Signed CONNER, Snoop - RB 1/17......Signed as a Reserve/Future 8/27......Waived **CONLEY, Gareon - CB** 6/18.....Signed 7/27.....Released COOK, Dalvin - RB 8/29.....Signed top practice squad COOKS, Brandin - WR 10/5......Placed on Reserve/Injured **CROOMS, Corey - WR** 5/10.....Signed 8/1.....Waived/injured CROPPER, Jalen - WR 1/15......Signed as a Reserve/Future 8/27......Waived 8/28...... Signed to practice squad DAVIS, Carl - DT 3/6.....Signed 8/15.....Released DAVIS, Malik - RB 1/17......Signed as a Reserve/Future 8/27......Waived 8/28......Signed to practice squad DAXON, Denzel - DT 5/10.....Signed 8/27......Waived 8/28......Signed to practice squad DEBERRY, Josh- CB 5/10.....Signed 8/26......Waived **DIGGS**, Trevon - CB 7/25......Placed on Active/PUP 7/30..... Passed physical DOWDLE, Rico - RB 3/19.....Signed DURDEN, David - WR 8/26......Waived/Injured EDOGA, Chuma - T 4/11.....Signed 8/29......Placed on Reserve/Injured

FANT. Princeton- TE 1/15......Signed as a Reserve/Future 8/27......Waived 8/28......Signed to practice squad FEHOKO, Viliami - DE 8/26......Waived/Injured FLOURNOY, Ryan -WR 5/10.....Signed FREEMAN, Royce - RB 4/16.....Signed 8/27......Released GOODWIN, C.J.- CB 3/15.....Signed GUYTON, Tyler - T 5/10......Signed HALL, Kemon - CB 7/28.....Acquired off waivers 8/27......Waived 8/28.....Signed to practice squad HARRIS, Darius - LB 8/6.....Signed 8/27.....Released 8/28......Signed to practice squad HARMON, Kelvin - WR 7/27.....Signed 8/27......Waived 8/28......Signed to practice squad HARVEY, Willie - LB 6/18.....Signed 8/26......Waived HENRY, KJ - DE 10/1.....Signed HOLLER, Alec - TE 5/10.....Signed 8/26......Waived HOSKINS, Phil - DT 8/29......Signed top practice squad HUGGINS, Albert - DT 8/6.....Signed 8/26.....Released JOHNSON, Buddy - LB 1/15......Signed as a Reserve/Future JOHNSON, Cam - WR 5/10.....Signed 8/26......Waived JOHNSON. Durrell - DE 1/15......Signed as a Reserve/Future 8/26......Waived/Injured JOHNSON, Emany - S 5/10.....Signed 8/27......Waived 8/28.....Signed to practice squad JOHNSON, Jason - LB 5/10.....Signed 8/26......Waived JOSEPH, Linval - NT 8/27.....Signed **KENDRICKS**, Eric- LB 3/15.....Signed KNEELAND, Marshawn - DE 6/11.....Signed LAMB, CeeDee - WR 8/6.....Placed on Reserve/DNR 8/27......Placed on Reserve/Exempt 9/7.....Activated 8/26......Signed a four-year extension LAWRENCE, DeMarcus - DE 10/1.....Placed on Reserve/Injured LAWSON, Carl - DE 8/18.....Signed 8/27.....Released 8/28......Signed to practice squad

LEWIS, Jourdan - CB 3/14.....Signed LIUFAU, Marist - LB 5/10.....Signed McMATH, Racey - WR 1/15.....Signed as a Reserve/Future 8/27......Waived MOGENSEN, Brock - LB 5/10..... Signed 8/27......Waived 8/28......Signed to practice squad MUHAMMAD, Al-Quadin - DE 8/1.....Signed 8/28.....Released **ORUWARIYE**, Amani - CB 8/29......Signed top practice squad PEAT, Nathaniel - RB 5/10.....Signed 8/26......Waived PHILLIPS, Jordan - DT 8/15......Acquired via trade from the N.Y. Giants 9/18..... Placed on Reserve/Injured PRESCOTT, Dak - QB 9/9.....Signed a four-year extension **REDWINE**, Sheldrick - S 1/15......Signed as a Reserve/Future 8/20.....Released **ROGERS**, Justin - DT 5/10.....Signed 8/27......Waived SCOTT, Eric - CB 8/26......Waived SHEPLEY, Dakoda - G 1/16......Signed as a Reserve/Future 8/27.....Released 8/28......Signed to practice squad SIEG, Trent - LS 3/14.....Signed SPANN-FORD, Brevyn - TE 5/10.....Signed THOMAS, Nate - T 5/10.....Signed 8/27......Placed on Reserve/Injured TONEY, Shaka - DE 8/1....Signed 8/14......Waived/Injured VAUGHNS, Byron - LB 5/10.....Signed 8/6.....Waived VIGIL, Nick - LB 8/6.....Signed 8/27.....Released 8/28.....Signed to practice squad 10/5.....Signed to active roster WATKINS, Carlos - DT 9/18.....Signed WILLIAMS, Sam - DE 8/6.....Placed on Reserve/Injured WILSON, Damien - LB 4/29.....Signed 8/26.....Released WOOD, Julius - S 5/10.....Signed 8/27......Waived WRIGHT, Nahshon - CB 8/9..... Traded to Minnesota



# **2024 DALLAS COWBOYS STATISTICS**

WON 3, LOST 2									
9/8 W	33	-17	a	t Clev	eland			67	431
9/15 L		-44			rleans				691
9/22 L	25	-28		altim					566
9/26 W		-15			Giants				425
10/6 W	20	-17	a	t Pitts	sburgh			67,	380
2024 TEAM STATISTI	CS						DAL	0	PP.
FIRST DOWNS Rushing						1	1 <b>00</b> 28		<b>96</b> 46
Passing							62		43
Penalty							10		7
Third Down-M	ade/A	tt				29	/65	19,	/60
Third Down Ef							.6%		.7%
Fourth Down-I							3/6		/11
Fourth Down E TOTAL NET YARDS	TTICIEI	псу					.0% <b>768</b>		.7% 5 <b>47</b>
Avg. Per Gam	e						3.6		9.4
Total Plays	<b>C</b>						322		308
Avg. Per Play							5.5		5.3
NET YARDS RUSHING							<b>410</b>		575
Avg. Per Gam	е						2.0		5.0
Total Rushes Avg. Per Rush							116 3.5		153
NET YARDS PASSING							3.5 358		4.4 9 <b>72</b>
Avg. Per Gam	е						1.6		4.4
Sacked/Yards	Lost					12	/72	11,	/53
Gross Yards							430		)25
Attempts/Con		ns				194/		144,	
Pct. of Compl Had Intercept						64	.9% 4	63.	.9% 4
PUNTS/AVERAGE	eu					15/5	•	18/4	-
Net Punting A	verage	<u>;</u>					1.5		0.4
PUNT RETURN/AVG.						5/1	9.2	8/1	5.4
KICKOFF RETURN/AVO		_					7.9	14/2	
INTERCEPTION RETUR	N/AV	G.					2.3	4/1	
PENALTIES/YARDS FUMBLES/BALL LOST						43/3	7/2	41/2	294 4/1
TOUCHDOWNS							11		14
Rushing							2		8
Passing							8		6
Returns							1		0
EXTRA POINTS/ATTER TWO POINT CONVERS		тт					9/9 0/2		/14 0/0
FIELD GOALS/ATTEMP		11.					0/2 /16		0/0 8/9
AVG. TIME OF POSSES							:08		:52
SCORE BY PERIODS		01	02		03	04		от	PTS
TEAM		23	39		16	39		0	117
OPPONENTS		37	34		30	20		0	121
SCORING	TD	RU	PA	RT	PAT	FG	2PT	S	PTS
B. Aubrey	0	0	0	0	9/9	14/16	0	0	51
R. Dowdle	2	0	2	0	0/0	0/0	0	0	12
C. Lamb J. Tolbert	2 2	0 0	2 2	0 0	0/0 0/0	0/0 0/0	0 0	0 0	12 12
K. Turpin	2	0	2	1	0/0	0/0	0	0	12
B. Cooks	1	0	1	0	0/0	0/0	0	Ö	6
E. Elliott	1	1	0	0	0/0	0/0	0	0	6
D. Prescott	1	1	0	0	0/0	0/0	0	0	6
TEAM OPPONENTS	11 14	2 8	8 6	<u>1</u> 0	9/9	14/16 8/0	0	0 0	117
		0	0	0	13/14	8/9	0	0	121
2-Dt Conv. TM 0-2 OD									

2-Pt Conv: TM 0-2, OPP 0-0

SACKS: D. Lawrence 3.0, E. Kendricks 2.0, C. Golston 1.5, M. Parsons 1.0, D. Overshown 1.0, L. Joseph 1.0, T. Wheat 0.5, C. Lawson 0.5, O. Odighizuwa 0.5, TM 11.0, OPP 11.0

FUM/LOST: D. Prescott 4/1, C. Lamb 1/1, R. Dowdle 1/0, J. Ferguson 1/0, TM 7/2, OPP 4/1

R. Dowdle       54       221       4.1       13       0         E. Elliott       30       98       3.3       9       7         C. Lamb       7       35       5.0       12       0         D. Prescott       8       24       3.0       8       7         D. Vaughn       7       20       2.9       4       0         H. Luepke       4       14       3.5       6       0         B. Cooks       2       2       1.0       5       0         C. Rush       1       -1       -1.0       -1       0         K. Turpin       3       -3       -1.0       2       0         TEAM       116       410       3.5       13       2         OPPONENTS       153       675       4.4       29       5         RECEIVING       NO.       YDS       AVG       LONG       TI         C. Lamb       25       378       15.1       65t       2         J. Ferguson       22       229       10.4       27       0         J. Tolbert       20       247       12.4       48       2
C. Lamb       7       35       5.0       12       0         D. Prescott       8       24       3.0       8       7         D. Vaughn       7       20       2.9       4       0         H. Luepke       4       14       3.5       6       0         B. Cooks       2       2       1.0       5       0         C. Rush       1       -1       -1.0       -1       0         K. Turpin       3       -3       -1.0       2       0         TEAM       116       410       3.5       13       2         OPPONENTS       153       675       4.4       29       8         RECEIVING       NO.       YDS       AVG       LONG       TU         J. Ferguson       22       229       10.4       27       0         J. Tolbert       20       247       12.4       48       24
D. Prescott         8         24         3.0         8           D. Vaughn         7         20         2.9         4         0           H. Luepke         4         14         3.5         6         0           B. Cooks         2         2         1.0         5         0           C. Rush         1         -1         -1.0         -1         0           K. Turpin         3         -3         -1.0         2         0           TEAM         116         410         3.5         13         2           OPPONENTS         153         675         4.4         29         8           RECEIVING         NO.         YDS         AVG         LONG         TI           C. Lamb         25         378         15.1         65t         2           J. Ferguson         22         229         10.4         27         0           J. Tolbert         20         247         12.4         48         24
D. Vaughn       7       20       2.9       4       0         H. Luepke       4       14       3.5       6       0         B. Cooks       2       2       1.0       5       0         C. Rush       1       -1       -1.0       -1       0         K. Turpin       3       -3       -1.0       2       0         TEAM       116       410       3.5       13       2         OPPONENTS       153       675       4.4       29       4         RECEIVING       No.       YDS       AVG       LONG       TE         J. Ferguson       22       229       10.4       27       0         J. Tolbert       20       247       12.4       48       24
H. Luepke       4       14       3.5       6       0         B. Cooks       2       2       1.0       5       0         C. Rush       1       -1       -1.0       -1       0         K. Turpin       3       -3       -1.0       2       0         TEAM       116       410       3.5       13       2         OPPONENTS       153       675       4.4       29       3         RECEIVING       NO.       YDS       AVG       LONG       TU         C. Lamb       25       378       15.1       65t       2         J. Ferguson       22       229       10.4       27       0         J. Tolbert       20       247       12.4       48       24
B. Cooks       2       2       1.0       5       0         C. Rush       1       -1       -1.0       -1       0         K. Turpin       3       -3       -1.0       2       0         TEAM       116       410       3.5       13       2         OPPONENTS       153       675       4.4       29       4         RECEIVING       NO.       YDS       AVG       LONG       TE         J. Ferguson       22       229       10.4       27       0         J. Tolbert       20       247       12.4       48       24
C. Rush 1 -1 -1.0 -1 (C. Rush 3 -3 -3 -1.0 2 (C. Rush 116 410 3.5 13 2 (C. REAM 116 410 3.5 13 2 (C. Lamb 25 378 15.1 65t 2 (C. Lamb 25 378 15.1 65t 2 (C. Lamb 22 229 10.4 27 (C. J. Ferguson 22 229 10.4 27 (C. J. Tolbert 20 247 12.4 48 22 (C. Lamb 20 247 12.4 48 22 (C. Lamb 20 247 12.4 48 (C. Lamb 20 247 12.4 (C. Lam
K. Turpin         3         -3         -1.0         2         0           TEAM         116         410         3.5         13         2           OPPONENTS         153         675         4.4         29         3           RECEIVING         NO.         YDS         AVG         LONG         TU           C. Lamb         25         378         15.1         65t         2           J. Ferguson         22         229         10.4         27         0           J. Tolbert         20         247         12.4         48         25
TEAM         116         410         3.5         13         22           OPPONENTS         153         675         4.4         29         29           RECEIVING         NO.         YDS         AVG         LONG         TU           C. Lamb         25         378         15.1         65t         22           J. Ferguson         22         229         10.4         27         00           J. Tolbert         20         247         12.4         48         22
OPPONENTS         153         675         4.4         29         40           RECEIVING         NO.         YDS         AVG         LONG         TT           C. Lamb         25         378         15.1         65t         22           J. Ferguson         22         229         10.4         27         00           J. Tolbert         20         247         12.4         48         22
RECEIVING         NO.         YDS         AVG         LONG         TT           C. Lamb         25         378         15.1         65t         2           J. Ferguson         22         229         10.4         27         0           J. Tolbert         20         247         12.4         48         22
C. Lamb2537815.165t2J. Ferguson2222910.4270J. Tolbert2024712.4482
J. Ferguson         22         229         10.4         27         0           J. Tolbert         20         247         12.4         48         22
J. Tolbert 20 247 12.4 48
B Cooks 9 01 10.1 201+ -
R. Dowdle 11 101 9.2 22t 2
K. Turpin 9 105 11.7 34
L. Schoonmaker 8 56 7.0 15 (
E. Elliott 6 36 6.0 15 (
H. Luepke 7 91 13.0 24 0 J. Brooks 4 62 15.5 24 0
B. Spann-Ford 2 20 10.0 13 (
D. Vaughn 2 14 7.0 8 (
T. Smith $1 0 0.0 0$
TEAM 126 1,430 11.3 65t
OPPONENTS 92 1,027 11.2 70t
INTERCEPTIONS NO. YDS AVG LONG TI
E. Kendricks 1 8 8.0 8 0
E. Kendricks 1 8 8.0 8 ( T. Diggs 1 1 1.0 1 (
E. Kendricks188.080T. Diggs111.010A. Oruwariye100.000
E. Kendricks         1         8         8.0         8         0           T. Diggs         1         1         1.0         1         0           A. Oruwariye         1         0         0.0         0         0           D. Wilson         1         0         0.0         0         0
E. Kendricks       1       8       8.0       8       0         T. Diggs       1       1       0.0       1       0         A. Oruwariye       1       0       0.0       0       0         D. Wilson       1       0       0.0       0       0         TEAM       4       9       2.3       8       0
E. Kendricks         1         8         8.0         8         0           T. Diggs         1         1         1.0         1         0           A. Oruwariye         1         0         0.0         0         0           D. Wilson         1         0         0.0         0         0
E. Kendricks       1       8       8.0       8       0         T. Diggs       1       1       0.0       1       0         A. Oruwariye       1       0       0.0       0       0         D. Wilson       1       0       0.0       0       0         TEAM       4       9       2.3       8       0
E. Kendricks       1       8       8.0       8       0         T. Diggs       1       1       1.0       1       0         A. Oruwariye       1       0       0.0       0       0         D. Wilson       1       0       0.0       0       0         TEAM       4       9       2.3       8       0         OPPONENTS       4       65       16.3       47       0
E. Kendricks       1       8       8.0       8       0         T. Diggs       1       1       1.0       1       0         A. Oruwariye       1       0       0.0       0       0         D. Wilson       1       0       0.0       0       0         TEAM       4       9       2.3       8       0         OPPONENTS       4       65       16.3       47       0
E. Kendricks       1       8       8.0       8       0         T. Diggs       1       1       1.0       1       0         A. Oruwariye       1       0       0.0       0       0         D. Wilson       1       0       0.0       0       0         TEAM       4       9       2.3       8       0         OPPONENTS       4       65       16.3       47       0         PUNTING       NO.       YDS       AVG       NET       TB       IN       LG       E         B. Anger       15       766       51.1       41.5       1       4       62       0
E. Kendricks       1       8       8.0       8       0         T. Diggs       1       1       1.0       1       0         A. Oruwariye       1       0       0.0       0       0         D. Wilson       1       0       0.0       0       0       0         D. Wilson       1       0       0.0       0       0       0       0         TEAM       4       9       2.3       8       0       0       0       0         PUNTING       NO.       YDS       AVG       NET       TB       IN       LG       E         B. Anger       15       766       51.1       41.5       1       4       62       0         TEAM       15       766       51.1       41.5       1       4       62       0
E. Kendricks       1       8       8.0       8       0         T. Diggs       1       1       1.0       1       0         A. Oruwariye       1       0       0.0       0       0         D. Wilson       1       0       0.0       0       0       0         TEAM       4       9       2.3       8       0       0       0       0         PUNTING       NO.       YDS       AVG       NET       TB       IN       LG       E         B. Anger       15       766       51.1       41.5       1       4       62       0         TEAM       15       766       51.1       41.5       1       4       62       0         PUNTING       NO.       YDS       AVG       NO       H       4       62       0         PUNT RETURNS       18       843       46.8       40.4       1       8       62       0
E. Kendricks       1       8       8.0       8       0         T. Diggs       1       1       1.0       1       0         A. Oruwariye       1       0       0.0       0       0         D. Wilson       1       0       0.0       0       0         TEAM       4       9       2.3       8       0         OPPONENTS       4       65       16.3       47       0         PUNTING       NO.       YDS       AVG       NET       TB       IN       LG       E         B. Anger       15       766       51.1       41.5       1       4       62       0         TEAM       15       766       51.1       41.5       1       4       62       0         PUNT RETURNS       18       843       46.8       40.4       1       8       62       0         PUNT RETURNS       RET       FC       YDS       AVG       LONG       TE         K. Turpin       5       5       96       19.2       60t       7
E. Kendricks       1       8       8.0       8       0         T. Diggs       1       1       1.0       1       0         A. Oruwariye       1       0       0.0       0       0         D. Wilson       1       0       0.0       0       0         TEAM       4       9       2.3       8       0         OPPONENTS       4       65       16.3       47       0         PUNTING       NO.       YDS       AVG       NET       TB       IN       LG       E         B. Anger       15       766       51.1       41.5       1       4       62       0         TEAM       15       766       51.1       41.5       1       4       62       0         PUNT RETURNS       18       843       46.8       40.4       1       8       62       0         PUNT RETURNS       RET       FC       YDS       AVG       LONG       TE         K. Turpin       5       5       96       19.2       60t       7
E. Kendricks       1       8       8.0       8       0         T. Diggs       1       1       1.0       1       0         A. Oruwariye       1       0       0.0       0       0         D. Wilson       1       0       0.0       0       0         TEAM       4       9       2.3       8       0         OPPONENTS       4       65       16.3       47       0         PUNTING       NO.       YDS       AVG       NET       TB       IN       LG       E         B. Anger       15       766       51.1       41.5       1       4       62       0         TEAM       15       766       51.1       41.5       1       4       62       0         PUNT RETURNS       18       843       46.8       40.4       1       8       62       0         PUNT RETURNS       RET       FC       YDS       AVG       LONG       TE         K. Turpin       5       5       96       19.2       60t       7
E. Kendricks       1       8       8.0       8       0         T. Diggs       1       1       1.0       1       0         A. Oruwariye       1       0       0.0       0       0         D. Wilson       1       0       0.0       0       0         D. Wilson       1       0       0.0       0       0         TEAM       4       9       2.3       8       0         OPPONENTS       4       65       16.3       47       0         PUNTING       NO.       YDS       AVG       NET       TB       IN       LG       E         B. Anger       15       766       51.1       41.5       1       4       62       0         TEAM       15       766       51.1       41.5       1       4       62       0         OPPONENTS       18       843       46.8       40.4       1       8       62       0         PUNT RETURNS       RET       FC       YDS       AVG       LONG       TI         K. Turpin       5       5       96       19.2       60t       7         OPPONENTS       8
E. Kendricks       1       8       8.0       8       0         T. Diggs       1       1       1.0       1       0         A. Oruwariye       1       0       0.0       0       0         D. Wilson       1       0       0.0       0       0         D. Wilson       1       0       0.0       0       0         TEAM       4       9       2.3       8       0         OPPONENTS       4       65       16.3       47       0         PUNTING       NO.       YDS       AVG       NET       TB       IN       LG       E         B. Anger       15       766       51.1       41.5       1       4       62       0         TEAM       15       766       51.1       41.5       1       4       62       0         OPPONENTS       18       843       46.8       40.4       1       8       62       0         PUNT RETURNS       RET       FC       YDS       AVG       LONG       TE         K. Turpin       5       5       96       19.2       60t       7         OPPONENTS       8
E. Kendricks       1       8       8.0       8       0         T. Diggs       1       1       1.0       1       0         A. Oruwariye       1       0       0.0       0       0         D. Wilson       1       0       0.0       0       0         D. Wilson       1       0       0.0       0       0         TEAM       4       9       2.3       8       0         OPPONENTS       4       65       16.3       47       0         PUNTING       NO.       YDS       AVG       NET       TB       IN       LG       E         B. Anger       15       766       51.1       41.5       1       4       62       0         TEAM       15       766       51.1       41.5       1       4       62       0         OPPONENTS       18       843       46.8       40.4       1       8       62       0         PUNT RETURNS       RET       FC       YDS       AVG       LONG       TE         K. Turpin       5       5       96       19.2       60t       60t         TEAM       5
E. Kendricks       1       8       8.0       8       0         T. Diggs       1       1       1.0       1       0         A. Oruwariye       1       0       0.0       0       0         D. Wilson       1       0       0.0       0       0         D. Wilson       1       0       0.0       0       0         TEAM       4       9       2.3       8       0         OPPONENTS       4       65       16.3       47       0         PUNTING       NO.       YDS       AVG       NET       TB       IN       LG       E         B. Anger       15       766       51.1       41.5       1       4       62       0         OPPONENTS       18       843       46.8       40.4       1       8       62       0         PUNT RETURNS       RET       FC       YDS       AVG       LONG       TE         K. Turpin       5       5       96       19.2       60t       60t         OPPONENTS       8       5       123       15.4       28       0         KICKOFF RETURNS       NO.       YDS
E. Kendricks       1       8       8.0       8       0         T. Diggs       1       1       1.0       1       0       1       0         A. Oruwariye       1       0       0.0       0       0       0       0         D. Wilson       1       0       0.0       0       0       0       0       0         D. Wilson       1       0       0.0       0       0       0       0       0       0         TEAM       4       9       2.3       8       0
E. Kendricks       1       8       8.0       8       0         T. Diggs       1       1       1.0       1       0         A. Oruwariye       1       0       0.0       0       0         D. Wilson       1       0       0.0       0       0         D. Wilson       1       0       0.0       0       0         TEAM       4       9       2.3       8       0         OPPONENTS       4       65       16.3       47       0         PUNTING       NO.       YDS       AVG       NET       TB       IN       LG       E         B. Anger       15       766       51.1       41.5       1       4       62       0         OPPONENTS       18       843       46.8       40.4       1       8       62       0         PUNT RETURNS       RET       FC       YDS       AVG       LONG       TE         K. Turpin       5       5       96       19.2       60t       60t         OPPONENTS       8       5       123       15.4       28       0         KICKOFF RETURNS       NO.       YDS
E. Kendricks       1       8       8.0       8       0         T. Diggs       1       1       1.0       1       0       1       0         A. Oruwariye       1       0       0.0       0       0       0       0         D. Wilson       1       0       0.0       0       0       0       0       0         D. Wilson       1       0       0.0       0       0       0       0       0       0         TEAM       4       9       2.3       8       0
E. Kendricks       1       8       8.0       8       0         T. Diggs       1       1       1.0       1       0         A. Oruwariye       1       0       0.0       0       0         D. Wilson       1       0       0.0       0       0         D. Wilson       1       0       0.0       0       0         TEAM       4       9       2.3       8       0         OPPONENTS       4       65       16.3       47       0         PUNTING       NO.       YDS       AVG       NET       TB       IN       LG       E         B. Anger       15       766       51.1       41.5       1       4       62       0         TEAM       15       766       51.1       41.5       1       4       62       0         OPPONENTS       18       843       46.8       40.4       1       8       62       0         PUNT RETURNS       RET       FC       YDS       AVG       LONG       TC         K. Turpin       5       5       96       19.2       60t       60t         COPPONENTS       8<
E. Kendricks       1       8       8.0       8       0         T. Diggs       1       1       1.0       1       0         A. Oruwariye       1       0       0.0       0       0         D. Wilson       1       0       0.0       0       0         D. Wilson       1       0       0.0       0       0         TEAM       4       9       2.3       8       0         OPPONENTS       4       65       16.3       47       0         PUNTING       NO.       YDS       AVG       NET       TB       IN       LG       E         B. Anger       15       766       51.1       41.5       1       4       62       0         TEAM       15       766       51.1       41.5       1       4       62       0         OPPONENTS       18       843       46.8       40.4       1       8       62       0         PUNT RETURNS       RET       FC       YDS       AVG       LONG       TE         K. Turpin       5       5       96       19.2       60t       0         OPPONENTS       8

**B. Aubrey:** (57, 40, 50, 46) (52, 38, 48, 40) (65, 51) (60, 40, 51WR) (55, 33, 38B) **OPP:** (51) (26) (46WL) (52, 41, 38, 22, 42) (41)

PASSING	ATT	СМР	YDS	CMP%	YDS/ATT	TD	TD%	INT	INT%	LONG	SACK/LOST	RATING
D. Prescott	191	125	1,424	65.4	7.5	8	4.2	4	2.1	65t	12/72	92.9
C. Rush	3	1	6	33.3	2.0	0	0.0	0	0.0	6	0/0	42.4

				2024 DALI	AS COWE	BOYS	STATIS	STICS				
TEAM	194	126	1,430	64.9	7.4	8	4.1	4	2.1	65t	12.0/72	92.1
OPPONENTS	144	92	1,025	63.9	7.1	6	4.2	4	2.8	70t	11.0/53	87.3

# 2024 DALLAS COWBOYS DEFENSIVE STATISTICS

RNK	PLAYER	TKL	AST	TOTAL	SACKS/YDS	TFL/YDS	QBPR	FR	FF	INT/YDS	PD
	Kendricks, Eric	24	28	52	2.0/-8	1/-2	3		1	1/8	2
2.	Overshown, DeMarvion	25	13	38	1.0/-3		3				2
3.	Wilson, Donovan	10	20	30		1/-1	1			1/0	2
4.	Hooker, Malik	17	6	23							2
5.	Diggs, Trevon	16	5	21						1/1	3
б.	Parsons, Micah	10	8	18	1.0/-5	1/-4	21				1
7.	Lewis, Jourdan	11	6	17				1			3
8.	Carson, Caelen	14	1	15							2
9.	Clark, Damone	9	6	15							
10.	Odighizuwa, Osa	7	7	14	0.5/-1	1/-2	10				1
11.	Lawrence, DeMarcus	4	9	13	3.0/-20	1/-2	8		1		
12.	Golston, Chauncey	2	11	13	1.5/-1		7				
13.	Smith, Mazi	8	4	12		1/-3	1				
14.	Liufau, Marist	7	4	11		1/-3	1				1
15.	Kneeland, Marshawn	6	5	11		1/-5	6				1
16.	Oruwariye, Amani	6	1	7		1/-1				1/0	2
17.	Wheat, Tyrus	3	3	6	0.5/0	1/-1	3				
18.	Joseph, Linval	2	3	5	1.0/-14		1		1		
19.	Booth, Andrew	4	0	4							
20.	Watkins, Carlos	0	2	2							
21.	Thomas, Juanyeh	1	0	1					1		
22.	Lawson, Carl	0	1	1	0.5/-1		6				
	Phillips, Jordan	0	1	1			2				
	Vigil, Nick	0	1	1							

Ast=Assist, TFL=Tackle for a Loss, QBPR=Pressures, Int=Interception, FR=Fumble Recovery, FF=Forced Fumble, PD=Pass Defense

	2024 COWBOYS S	SPE(	CIAL	TEAM	s			DEFENSIVE STATS BY RANK								
RNK	PLAYER	S	A	TOT	FF	FR	BL	PRESSURES		SACKS		TACKLES FOR LOSS		INTERCEPTIONS		
1.	Thomas, Juanyeh	4	1	5	1			PLAYER	NO	PLAYER	NO	PLAYER	NO	PLAYER	NO	
2.	Luepke, Hunter	2	3	5				1. M. Parsons	21	1. D. Lawrence	3.0	1. E. Kendricks	1	1. T. Diggs	1	
3.	Overshown, DeMarvion	2	2	4				2. O. Odighizuwa	10	2. E. Kendricks	2.0	M. Kneeland	1	E. Kendricks	1	
4.	Brooks, Jalen	2	1	3				3. D. Lawrence	8	3. C. Golston	1.5	D. Lawrence	1	A. Oruwariye	1	
5.	Bell, Markquese	2	0	2				4. C. Golston	7	4. L. Joseph	1.0	M. Liufau	1	D. Wilson	1	
	Sieg, Trent	2	0	2				5. M. Kneeland	6	D. Overshown	1.0	0. Odighizuwa	1			
	Vigil, Nick	2	0	2								J		1		
8.	Liufau, Marist	1	1	2				FORCED FUMBLES		FUMBLE RECOVERIES		PASSES DEFENSED				
9.	Clark, Damone	1	0	1				PLAYER	NC		NO		NO			
	Goodwin, C.J.	1	0	1				1. L. Joseph	1	1. J. Lewis		1. T. Diggs	3			
	Kneeland, Marshawn	1	0	1				E. Kendricks	1	1. J. LEWIS	•	J. Lewis	3			
	Mukuamu, Israel	1	0	1				D. Lawrence	1			3. C. Carson	2			
13.	Johnson, Buddy	0	1	1				D. Lawience				M. Hooker	2			
	Wheat, Tyrus	0	1	1								E. Kendricks	2			
15	Golston Chauncey	0	0	0			1			I		E. REHULICKS	2	1		

Johnson, Buddy 0 1 1 Wheat, Tyrus 0 1 1 Golston, Chauncey 0 0 0 1 15.

# 2024 TEAM STATS

																			cov	VBOYS																
		FIRST DOWNS TOTAL OFF.						RUSHINGPASSING							INT BY DAL. PUNTS			PU	INT RETU	JRNS	KC	RETU	RNS	PEN.	FUM.	ISCO				RING						
		т	RF	Pa Pe	YD	S F	PLYS	AVG	YDS	ATT	AVG	YDS	SK/YD	ATT	СОМ	1	NO	YDS	TD	NO-AVG	NO	YDS F	с тр	NO	YDS	TD	NO-YDS	NO/LT	TD	TDr	TDp	TDrt	PAT	2-PT	FG	T.O.P.
9/8	@ Cleveland	15	7	8 0	26	5	60	4.4	102	25	4.1	163	3 / 16	32	19	0	2	9	0	6 - 49.0	5	96	0 1	1	34	0	11 - 85	1/0	3	1	1	1	3/3	0/0	4/4	29:06
9/15	NEW ORLEANS	20	5 1	3 2	35	3	66	5.3	68	21	3.2	285	3 / 14	42	28	2	1	0	0	1 - 53.0	0	0	0 0	5	121	0	4 - 26	1/0	1	0	1	0	1/1	0/0	4/4	29:29
9/22	BALTIMORE	26	2 '	8 6	41	2	70	5.9	51	16	3.2	361	3 / 18	51	28	0	0	0	0	4 - 52.3	0	0 3	2 0	2	58	0	6 - 44	2/1	3	1	2	0	1/1	0/2	2/2	25:15
9/26	@ N.Y. Giants	14	5	9 0	29	3	51	5.7	80	23	3.5	213	1/8	27	22	0	1	0	0	3 - 55.0	0	0	1 0	0	0	0	11 - 89	1/0	2	0	2	0	2/2	0/0	2/3	24:23
10/6	@ Pittsburgh	25	9 ′	4 2	44	5	75	5.9	109	31	3.5	336	2 / 16	42	29	2	0	0	0	1 - 45.0	0	0 3	2 0	1	38	0	11 - 87	2/1	2	0	2	0	2/2	0/0	2/3	32:29
10/13	DETROIT																																			
10/27	@ San Francisco																																			
11/3	@ Atlanta																																			
11/10	PHILADELPHIA																																			
11/18	HOUSTON																																			
11/24	@ Washington																																			
11/28	N.Y. GIANTS																																			
12/9	CINCINNATI																																			
12/15	@ Carolina																																			
12/22	TAMPA BAY																																			
12/29	@ Philadelphia																																			
TBD	WASHINGTON																																			
	2024 Totals	100	28 6	62 10	176	68	322	5.5	410	116	3.5	1358	12 / 72	194	126	4	4	9	0	15 - 51.1	5	96	5 1	9	251	0	43 - 331	7/2	11	2	8	1	9/9	0/2	14/16	28:08
	3rd DOWN EFFICIENCY	9/8 at Cleveland         4/14         28.6%         10/13 DETROIT           9/15 NEW ORLEANS         6/13         46.2%         10/27 @ San Francisco           9/22 BALTIMORE         7/13         53.8%         11/3 @ Atlanta           9/26 @ N.Y. Giants         3/10         300%         11/10 PHILADELPHIA           10/6 @ Pittsburgh         9/15         60.0%         11/10 PHILADELPHIA										11/18 HOU 11/24 @ W 11/28 N.Y. 12/9 CINCI			@ Washing N.Y. GIANT	ton S				-	12/2 12/2	5 @ Carolina 2 TAMPA BAY 9 @ Philadelpi WASHINGTC	BAY elphia						<b>SEA</b> 29 /	<b>SON TO</b> 65	<b>DTAL</b> 44.6%					
																			000																	
		EI	ח דפכ	OWNS	П	то	TAL OFF		P	USHING	2		D	SSING			INIT	BYO		PUNTS	DII	INT RETU	IDNIS	KC	RETU	DNIC	PEN.	FUM.	П			SCOF				
				Pa Pe	YD			AVG	YDS		AVG	YDS	SK/YD	ATT	СОМ			YDS		NO-AVG		YDS F			YDS		NO-YDS	NO/LT	TD	TDr	TDo		PAT	2-PT	FG	T.O.P.
9/8	@ Cleveland			-а ге 8 2	23		70	3.3	93	19	4.9	137	6 / 32	45	24	2	0	0	0	7 - 51.0	5		0 0	4	97	0	11 - 64	1/0	2	1	1	0	2/2	0/0	1/1	30:54
9/0 9/15	NEW ORLEANS		•	o 2 8 1	43		56	3.3 7.7	190	39	4.9	242	1/1	45	24 11	2	2	47	0	1 - 49	0	0	1 0	4	0	0	5 - 40	0/0	6	4	2	0	5/6	0/0	1/1	30:34
9/22	BALTIMORE	24		8 0	45		60	7.6	274	45	6.1	182	0/0	15	12	0	0	0	0	4 - 42.8	2	•	2 0	2	51	0	13 - 105	0/0	4	3	1	0	4/4	0/0	0/1	34:45
9/22	@ N.Y. Giants			2 0	30		65	4.7	26	24	1.1	277	1/4	40	29	1	0	0	0	4 - 42.0	1		2 0	4	87	0	4 - 35	1/0	0	0	0	0	0/0	0/0	5/5	34.45
10/6	@ Pittsburgh	17		7 4	22		57	4.0	92	24	3.5	134	3 / 16	28	16	0	2	18	0	5 - 44.4	0		1 0	4	101	0	8 - 50	2/1	2	0	2	0	2/2	0/0	1/1	27:31
10/03	DETROIT	1 ''	5	, 4	22		51	-1.0	32	20	5.5	134	5710	20	10	U	-	10	0	5-44.4	Ŭ	0	. 0	-	101	v	5 - 50	2/1	<b>_</b>	U	2	0	212	0/0	1/1	21.51
10/13	@ San Francisco																																			
11/3	@ Atlanta																																			
11/10	PHILADELPHIA																												-							
	HOUSTON	1			1				1																			1	1							

11/3	@ Aliania																																
11/10	PHILADELPHIA																																
11/18	HOUSTON																																
11/24	@ Washington																																
11/28	N.Y. GIANTS																																
12/9	CINCINNATI																																
12/15	@ Carolina																																
12/22	TAMPA BAY																																
12/29	@ Philadelphia																																
TBD	WASHINGTON																																
	2024 Totals	96 4	6 43	7	1647	308	5.3	675	153	4.4	972	11/53	144	92	4	4 65	0	18 - 46.8	8	123	5 0	14	336 0	41 -	294	4/1	14	8	6 0	13/14	0/0	8/9	31:52

3rd DOWN	9/8 at Cleveland	4/14 28.6%	10/13 DETROIT	11/18 HOUSTON	12/15 @ Carolina	SEASON TOTAL
EFFICIENCY	9/15 NEW ORLEANS	5/8 62.5%	10/27 @ San Francisco	11/24 @ Washington	12/22 TAMPA BAY	19 / 60 31.7%
	9/22 BALTIMORE	4/9 44.4%	11/3 @ Atlanta	11/28 N.Y. GIANTS	12/29 @ Philadelphia	
	9/26 @ N.Y. Giants	5/16 31.3%	11/10 PHILADELPHIA	12/9 CINCINNATI	TBD WASHINGTON	
	10/6 @ Pittsburgh	3/12 25.0%				

					COW	BOYS					0PP0	NENTS			POINT	OVERALL
DATE	OPPONENT	W/L/T	1ST	2ND	3RD	4TH	ОТ	TOTAL	1ST	2ND	3RD	4TH	OT	TOTAL	DIFF	RECORD
9/8	at Cleveland	W	7	13	10	3		33	3	0	7	7		17	+16	1-0
9/15	New Orleans	L	3	13	3	0		19	14	21	6	3		44	-25	1-1
9/22	Baltimore	L	3	3	0	19		25	14	7	7	0		28	-3	1-2
9/26	at N.Y. Giants	W	7	7	3	3		20	3	6	3	3		15	+5	2-2
10/6	at Pittsburgh	W	3	3	0	14		20	3	0	7	7		17	+3	3-2
10/13	Detroit															
10/27	at San Francisco															
11/3	at Atlanta															
11/10	Philadelphia															
11/18	Houston															
11/24	at Washington															
11/28	N.Y. Giants															
12/9	Cincinnati															
12/15	at Carolina															
12/22	Tampa Bay															
12/29	at Philadelphia															
1/5	Washington															
	2024 TOTALS	3-2	23	39	16	39		117	37	34	30	20		121	-4	3-2
	AVG/GAME		4.6	7.8	3.2	7.8		23.4	7.4	6.8	6.0	4.0		24.2	-0.8	

# 2024 SNAP COUNT

_	OFFENSE	9/8 @ CLE	9/15 NO	9/22 BAL	9/26 @ NYG	10/6 @ PIT	10/13 DET	10/27 @ SF	11/3 @ ATL	11/10 PHI	11/18 HOU	11/24 @ WAS	11/28 NYG	12/9 CIN	12/15 @ CAR	12/22 TB	12/29 @ PHI	TBD WAS	Total Pct. Snaps Snaps
<b>8</b> 10	Total Plays-Off-Pct Dak Prescott Cooper Rush Trey Lance	63 - PCT 62 - 98.4% 1 - 1.6%	<b>70 - PCT</b> 67 - 95.7% 3 - 4.3%	<b>80 - PCT</b> 80 - 100.0% 0 - 0.0%	<b>56 - PCT</b> 56 - 100.0% 0 - 0.0%	<b>76 - PCT</b> 76 - 100.0% 0 - 0.0%													<b>345 - PCT</b> 341 - 98.8% 4 - 1.2% 0 - 0.0%
<b>8</b> 23 40	5 Ezekiel Elliott 3 Rico Dowdle 0 Hunter Luepke 2 Deuce Vaughn	28 - 44.4% 20 - 31.7% 2 - 3.2%	28 - 40.0% 30 - 42.9% 10 - 14.3% 10 - 14.3%	37 - 46.3% 30 - 37.5% 5 - 6.3%	10 - 17.9% 25 - 44.6% 29 - 51.8% 4 - 7.1%	38 - 50.0% 23 - 30.3%													108 - 31.3% 158 - 45.8% 112 - 32.5% 21 - 6.1%
80 80 83	1 Jalen Tolbert 3 Brandin Cooks 9 KaVontae Turpin 0 Ryan Flournoy 3 Jalen Brooks	50 - 79.4% 6 - 9.5% 13 - 20.6%	60 - 85.7% 57 - 81.4% 19 - 27.1% 28 - 40.0%	64 - 80.0% 18 - 22.5% 13 - 16.3%	39 - 69.6% 46 - 82.1% 7 - 12.5% 8 - 14.3%	IR 22 - 28.9% 10 - 13.2% 37 - 48.7%													269 - 78.0% 217 - 62.9% 72 - 20.9% 10 - 2.9% 99 - 28.7%
<b>H</b> <b>H</b> <b>B</b> <b>B</b> <b>B</b> <b>B</b> <b>B</b> <b>C</b> <b>B</b> <b>C</b> <b>C</b> <b>C</b> <b>C</b> <b>C</b> <b>C</b> <b>C</b> <b>C</b> <b>C</b> <b>C</b>	3 CeeDee Lamb     1 John Stephens     5 Princeton Fant     6 Luke Schoonmaker     7 Jake Ferguson     9 Brevyn Spann-Ford	19 - 30.2% 39 - 61.9% 19 - 30.2%	0 - 0.0%	71 - 88.8% 25 - 31.3% 53 - 66.3% 9 - 11.3%	47 - 83.9% 19 - 33.9% 41 - 73.2% 5 - 8.9%	20 - 26.3% 57 - 75.0% 15 - 19.7%													$\begin{array}{rrrrrrrrrrrrrrrrrrrrrrrrrrrrrrrrrrrr$
56 60 67 70	5 Cooper Beebe D Tyler Guyton 5 T.J. Bass 7 Brock Hoffman D Zack Martin 1 Chuma Edoga	62 - 98.4% 63 - 100.0% 1 - 1.6% 1 - 1.6% 62 - 98.4% IR	70 - 100.0% 70 - 100.0% 8 - 11.4% 0 - 0.0% 62 - 88.6% IR	80 - 100.0% 80 - 100.0% 0 - 0.0% 0 - 0.0% 80 - 100.0%	56 - 100.0% 56 - 100.0% 3 - 5.4% 0 - 0.0% 53 - 94.6% IR	76 - 100.0% 23 - 30.3% 53 - 69.7% 4 - 5.3% 72 - 94.7% IR													$\begin{array}{rrrrrrrrrrrrrrrrrrrrrrrrrrrrrrrrrrrr$
73 76 78	3 Tyler Smith 5 Asim Richards 3 Terence Steele 9 Matt Waletzko	62 - 98.4% 1 - 1.6%	70 - 100.0% 0 - 0.0%	80 - 100.0% 0 - 0.0% 80 - 100.0%	56 - 100.0% 0 - 0.0%	76 - 100.0% 1 - 1.3%													$\begin{array}{rrrrrrrrrrrrrrrrrrrrrrrrrrrrrrrrrrrr$
	Defense	9/8 @ CLE	9/15 NO	9/22 BAL	9/26 @ NYG	10/6 @ PIT	10/13 DET	10/27 @ SF	11/3 @ ATL	11/10 PHI	11/18 HOU	11/24 @ WAS	11/28 NYG	12/9 CIN	12/15 @ CAR	12/22 TB	12/29 @ PHI	TBD WAS	Total Pct. Snaps Snaps
55 58 90 91 92 93 94 97 98	Total Plays-Def-Pct 1 Micah Parsons 5 Carl Lawson 3 Mazi Smith 0 DeMarcus Lawrence 1 Tyrus Wheat 2 Carlos Watkins 3 Linval Joseph 4 Marshawn Kneeland 7 Osa Odiphizuwa 3 Jordan Phillips	<b>76 - PCT</b> 69 - 90.8% 23 - 30.3% 52 - 68.4% 3 - 3.9% Not on Roster 13 - 17.1% 44 - 57.9% 61 - 80.3% 15 - 19.7%	<b>59 - PCT</b> 44 - 74.6% 33 - 55.9% 34 - 57.6% 10 - 16.9% Not on Roster 24 - 40.7% 18 - 30.5% 40 - 67.8% 19 - 32.2%	63 -         PCT           57 -         90.5%           8 -         12.7%           46 -         73.0%           51 -         81.0%           9 -         14.3%           13 -         20.6%           10 -         15.9%           53 -         84.1%           IR         IR	69         PCT           57         82.6%           22         31.9%           26         37.7%           30         43.5%           10         14.5%           22         31.9%           36         52.2%           53         76.8%           IR         IR	58 -         PCT           30 -         51.7%           28 -         48.3%           IR         35 -           35 -         60.3%           16 -         27.6%           22 -         37.9%           4 -         6.9%           42 -         72.4%           IR         IR													$\begin{array}{rrrrrrrrrrrrrrrrrrrrrrrrrrrrrrrrrrrr$
55 56 91 92 93 94 97 94 97 94 97 94 97 94 97 94 97 94 97 94 97 94 97 94 97 94 97 94 97 94 97 94 97 94 97 94 97 94 97 94 97 97 97 97 97 97 97 97 97 97 97 97 97	1 Micah Parsons 5 Carl Lawson 5 Mazi Smith DeMarcus Lawrence 1 Tyrus Wheat 2 Carlos Watkins 3 Linval Joseph 4 Marshawn Kneeland 7 Osa Odighizuwa 3 Jordan Phillips 9 Chauncey Golston 3 DeMarvion Overshowi 5 Damone Clark 5 Marist Liufau 1 Nick Vigil D Eric Kendricks	69 - 90.8% 23 - 30.3% 52 - 68.4% 3 - 3.9% Not on Roster 13 - 17.1% 44 - 57.9% 61 - 80.3% 15 - 19.7% 29 - 38.2% 9 - 11.8% 9 - 11.8% 25 - 32.9%	$\begin{array}{rrrr} 44 & - & 74.6\% \\ 33 & - & 55.9\% \\ 34 & - & 57.6\% \\ 10 & - & 16.9\% \\ \text{Not on Roster} \\ 24 & - & 40.7\% \\ 18 & - & 30.5\% \\ 40 & - & 67.8\% \\ 19 & - & 32.2\% \\ 28 & - & 47.5\% \\ 41 & - & 69.5\% \\ 39 & - & 66.1\% \\ 3 & - & 5.1\% \end{array}$	$\begin{array}{rrrrrrrrrrrrrrrrrrrrrrrrrrrrrrrrrrrr$	$\begin{array}{rrrrrrrrrrrrrrrrrrrrrrrrrrrrrrrrrrrr$	30 - 51.7% 28 - 48.3% IR 35 - 60.3% 16 - 27.6% 22 - 37.9% 4 - 6.9% 42 - 72.4%													$\begin{array}{rrrrrrrrrrrrrrrrrrrrrrrrrrrrrrrrrrrr$
55 56 99 99 99 99 99 99 99 99 99 99 99 99 99	1 Micah Parsons 5 Carl Lawson 8 Mazi Smith DeMarcus Lawrence 1 Tyrus Wheat 2 Carlos Watkins 3 Linval Joseph 4 Marshawn Kneeland 7 Osa Odighizuwa 3 Jordan Philips 9 Chauncey Golston 3 DeMarvion Overshowi 3 DeMarvion Overshowi 5 Marist Lufau 1 Nick Vigil	69 - 90.8% 23 - 30.3% 52 - 68.4% 3 - 3.9% Not on Roster 13 - 17.1% 44 - 57.9% 26 - 38.2% 51 - 67.1% 64 - 80.3% 51 - 67.1% 68 - 89.5% 72 - 94.7% 72 - 94.7% 60 - 78.9% 16 - 21.1% IR	$\begin{array}{rrrrrrrrrrrrrrrrrrrrrrrrrrrrrrrrrrrr$	$\begin{array}{rrrrrrrrrrrrrrrrrrrrrrrrrrrrrrrrrrrr$	$\begin{array}{rrrrrrrrrrrrrrrrrrrrrrrrrrrrrrrrrrrr$	$\begin{array}{rrrrrrrrrrrrrrrrrrrrrrrrrrrrrrrrrrrr$													$\begin{array}{rrrrrrrrrrrrrrrrrrrrrrrrrrrrrrrrrrrr$
55 56 99 99 99 99 99 99 99 99 99 99 99 99 99	1 Micah Parsons 5 Carl Lawson 8 Mazi Smith 1 DeMarcus Lawrence 1 Tyrus Wheat 2 Carlos Watkins 2 Carlos Watkins 3 Linval Joseph 4 Marshawn Kneeland 7 Osa Odighizuwa 3 Jordan Phillips 9 Chauncey Golston 3 DeMarvion Overshowi 3 Damone Clark 5 DeMarvion Overshowi 3 Damone Clark 9 Markquese Bell 1 Caelen Carson 4 Israel Mukuamu 5 Andrew Booth 5 Danovan Urison 7 Amani Oruwariye 9 Malik Hooker 9 CJ. Goodwin	69 - 90.8% 23 - 30.3% 52 - 68.4% 3 - 3.9% Not on Roster 13 - 17.1% 44 - 57.9% 29 - 38.2% 51 - 67.1% 68 - 89.5% 72 - 94.7% 66 - 78.9% 16 - 21.1% IR 72 - 94.7% 4 - 5.3%	$\begin{array}{rrrrrrrrrrrrrrrrrrrrrrrrrrrrrrrrrrrr$	$\begin{array}{rrrrrrrrrrrrrrrrrrrrrrrrrrrrrrrrrrrr$	$\begin{array}{rrrrrrrrrrrrrrrrrrrrrrrrrrrrrrrrrrrr$	$\begin{array}{cccccccccccccccccccccccccccccccccccc$	10/13 DET	10/27 @ SF	11/3 @ ATL	11/10 PHI	11/18 HOU	11/24 @WAS	11/28 NYG	12/9 CIN	12/15 @ CAR	12/22 TB	12/29 @ PHI	TBD WAS	$\begin{array}{rrrrrrrrrrrrrrrrrrrrrrrrrrrrrrrrrrrr$

# GAME-BY-GAME PLAYER PARTICIPATION

	AT CLE	NO	BAL	AT NYG	AT PIT	Ì	ĺ	ĺ					Î								
PLAYERS	9/8	9/15	9/22	9/26	10/6	10/13	10/27	11/3	11/10	11/18	11/24	11/28	12/9	12/15	12/22	12/29	1/5	GP	GS	DNP	1
Bryan Anger	9/6 P	P	P	P	P	-	-		-	-			-		-	12/27		5	0	0	0
Brandon Aubrey	P	P	P	P	P		_		_	-				-		-		5	0	0	0
Josh Ball	PS	PS	PS	PS	PS		-	-	-	-	-	-			-	-		0	0	0	0
T.J. Bass	P3	PO	PO	P3	P		-		-	-	-			-				5	0	0	0
		· ·			C P		-		-	-	-					-					
Cooper Beebe	C	C	C	C		-	-	-	-	-	-	-	-	-	-		-	5	5	0	0
Markquese Bell	P	P	P	1	P	-	-	-	-	-	-	-	-	-	-	-	-	4	0	0	1
DaRon Bland	IR	IR	IR	IR	IR	-	-	-	-	-	-	-	-	-	-	-	-	0	0	0	0
Andrew Booth	D	D	D	CB	P	-	-	-	-	-	-	-	-	-	-	-	-	2	1	0	3
Earl Bostick	IR	IR	IR	IR	IR	-	-	-	-	-	-	-	-	-	-	-	-	0	0	0	0
Jalen Brooks	P	P	P	P	P	-	-	-	-	-	-	-	-	-	-	-	-	5	0	0	0
Josh Butler	PS	PS	PS	PS	PS		-	-	-	-	-	-	-	-	-	-	-	0	0	0	0
Caelen Carson	CB	CB	CB	1	1	-	-	-	-	-	-	-	-	-	-	-	-	3	3	0	2
Damone Clark	P	LB	Р	Р	P	-	-	-	-	-	-	-	-	-	-	-	-	5	1	0	0
Dalvin Cook	PS	PS	PS	PS	PS	-	-	-	-	-	-	-	-	-	-	-	-	0	0	0	0
Brandin Cooks	WR	WR	WR	WR	IR	-	-	-	-	-	-	-	-	-	-	-	-	4	4	0	0
Jalen Cropper	PS	PS	PS	PS	PS	-	-	-	-	-	-	-	-	-	-	-	-	0	0	0	0
Malik Davis	PS	PS	PS	PS	PS	-	-	-	-	-	-	-	-	-	-	-	-	0	0	0	0
Denzel Daxon	PS	PS	PS	PS	PS	-	-	-	-	-	-	-	-	-	-	-	-	0	0	0	0
Trevon Diggs	CB	CB	CB	CB	CB	-	-	-	-	-	-	-	-	-	-	-	-	5	5	0	0
Rico Dowdle	P	RB	RB	RB	RB	-	-	-	-	-	-	-	-	-	-	-	-	5	4	0	0
Chuma Edoga	İR	IR	IR	IR	IR	-	-	-	-	-	-	-	-	-	-	-	-	0	0	0	0
Ezekiel Elliott	RB	P	P	P	P	-	-	-	-	-	-	-	-	-	-	-	-	5	1	0	0
Princeton Fant	PS	P	PS	PS	PS	-	-	-	-	-	-	-	-	-	-	-	-	1	0	0	0
Jake Ferguson	TE	· .	TE	TE	TE	-	-	-	-	-	-	-	-	-	-	-	-	4	4	0	1
Ryan Flournoy	D	D	D	D	P	-	-	-	-	-	-	-		-	-	-	-	1	0	0	4
Chauncey Golston	P	P	P	P	DE	-	-	-	-	-	-	-	-	-	-	-	-	5	1	0	0
C.J. Goodwin	P	P	P	P	P		-	-	-	-	-	-	-	-	_	-	-	5	0	0	0
Tyler Guyton	LT	LT	LT	LT	LT		-		-	-	-	-		-		-		5	5	0	0
Kemon Hall	PS	PS	PS	PS	PS						1							0	0	0	0
Kelvin Harmon	PS PS	PS PS	PS PS	PS PS	PS PS		-		-	-			1	-				0	0	0	0
Darius Harris	PS PS	PS PS	PS PS	PS PS	PS PS	-	-	-	-	-	-	-	-	-	-	-	-	0	0	0	0
	P3	P3 ^	P3 ^	P5 ^	D		-		-	-	-	-	1	-	-	-			0	0	1
KJ Henry		P	P	P	1		-		-	-	-	-		-	-	-		0			
Brock Hoffman	P			· ·	P	-	-	-	-	-	-	-	-	-	-	-	-	5	0	0	0
Malik Hooker	S	S	S	S	S	-	-	-	-	-	-	-	-	-		-		5	5	0	0
Phil Hoskins	PS	PS	PS	PS	PS	-	-	-	-	-	-	-	-	-	-		-	0	0	0	0
Buddy Johnson	D	D	D	P	P	-	-	-	-	-	-	-	-	-	-	-	-	2	0	0	3
Durrell Johnson	IR	IR	IR	IR	IR	-	-	-	-	-	-	-	-	-	-	-	-	0	0	0	0
Emany Johnson	PS	PS	PS	PS	PS	-	-	-	-	-	-	-	-	-	-	-	-	0	0	0	0
Linval Joseph	P	P	P	P	P	-	-	-	-	-	-	-	-	-	-	-	-	5	0	0	0
Eric Kendricks	LB	LB	LB	LB	LB	-	-	-	-	-	-	-	-	-	-	-	-	5	5	0	0
Marshawn Kneeland	P	P	Р	Р	DE	-	-	-	-	-	-	-	-	-	-	-	-	5	1	0	0
CeeDee Lamb	WR	WR	WR	WR	WR		-	-	-	-	-	-	-	-	-	-	-	5	5	0	0
Trey Lance	I-QB3	I-QB3	I-QB3	I-QB3	I-QB3	-	-	-	-	-	-	-	-	-	-	-	-	0	0	0	5
DeMarcus Lawrence	DE	DE	DE	DE	IR	-	-	-	-	-	-	-	-	-	-	-	-	4	4	0	0
Carl Lawson	PS	PS	Р	Р	Р	-	-	-	-	-	-	-	-	-	-	-	-	3	0	0	0
Jourdan Lewis	NCB	P	NCB	P	NCB		-	-	-	-	-	-	-	-	-	-	-	5	3	0	0
Marist Liufau	P	LB	P	LB	P	-	-	-	-	-	-	-	-	-	-	-	-	5	2	0	0
Hunter Luepke	P	Р	Р	P	RB	-	-	-	-	-	-	-	-	-	-	-	-	5	1	0	0
Zack Martin	RG	RG	RG	RG	RG	-	-	-	-	-	-	-	-	-	-	-	-	5	5	0	0
Brock Mogensen	PS	PS	PS	PS	PS	-	-	-	-	-	-	-	-	-	-	-	-	0	0	0	0
Israel Mukuamu	P	Р	Р	Р	P	-	-	-	-	-	-	-	-	-	-	-	-	5	0	0	0
Osa Odighizuwa	DT	DT	DT	DT	DT	-	-	-	-	-	-	-	-	-	-	-	-	5	5	0	0
Amani Oruwariye	PS	PS	PS	Р	CB	-	-	-	-	-	-	-	-	-	-	-	-	2	1	0	0
DeMarvion Overshown	LB	P	LB	LB	LB	-	-	-	-	-	-	-	-	-	-	-	-	5	4	0	0
Micah Parsons	DE	DE	DE	DE	Ī	-	-	-	-	-	-	-	-	-	-	-	-	4	4	0	1
Jordan Phillips	P	P	IR	IR	IR	-	-	-	-	-	-	-	-	-	-	-	-	2	0	0	0
Dak Prescott	QB	QB	QB	QB	QB	-	-	-	-	-	-	-	-	-	-	-	-	5	5	0	0
Asim Richards	P	P	P	P	P	-	-	-	-	-	-	-	-	-	-	-	-	5	0	0	0
Cooper Rush	P	P	DNP	DNP	DNP	- I	-	-	-	-	-	-	-	-		-	-	2	0	3	0
Luke Schoonmaker	P	TE	P	P	P		_	-	_	-			-	-	_		-	5	1	0	0
Dakoda Shepley	PS	PS	PS	PS	PS	-	-	-	-	-	-	-	-	-	-	-	-	0	0	0	0
Trent Sieg	P	P	PS	P3	P		-		-	-	-	-		-		-		5	0	0	0
Mazi Smith	NT	NT	NT	NT	NT		_		_	-				_	-			5	5	0	0
Tyler Smith	LG	LG	LG	LG	LG		-		-	-				-				5	5	0	0
Brevyn Spann-Ford	P	P	P	P	P		-		-	-				-				5	0	0	0
Terence Steele	RT	RT	RT	RT	RT	-	-	-	-	-		-	-	-	-	-	-	5	5	0	0
John Stephens				D	D		-	-	-	-		1		-	-	-	-	5 0	0	0	5
	P	P	P	P	P		-	-	-		1	1	1	-	-	-	-	5	0	0	0
Juanyeh Thomas					1					-											
Nate Thomas	IR	IR	IR	IR	IR	-	-	-	-	-	-	-	-	-	-	-	-	0	0	0	0
Jalen Tolbert	WR	WR	WR	WR	WR	-	-	-	-	-	-	-	-	-	-	-	-	5	5	0	0
KaVontae Turpin	P	P	P	P	P	-	-	-	-	-	-	-	-	-	-	-	-	5	0	0	0
Deuce Vaughn	P	P	P	P	D	-	-	-	-	-	-	-	-	-	-	-	-	4	0	0	1
Nick Vigil	P	P	P	PS	P	-	-	-	-	-	-	-	-	-	-	-	-	4	0	0	0
Matt Waletzko	D	D	D	D	D	-	-	-	-	-	-	-	-	-	-	-	-	0	0	0	5
	A	•	P	Р	Р	-	-	-	-	-	-	-	-	-	-	-	-	3	0	0	0
Carlos Watkins						1					1	1		1	1	1					10
Tyrus Wheat	Р	Р	D	D	P	-	-	-	-	-		-	-	-	-	-	-	3	0	0	2
	IR	İR	IR	IR	IR	-	-	-	-	-	-	-		-	-	-	-	0	0	0	0
Tyrus Wheat					1						-										

# 2024/2023 STATISTICAL COMPARISON

COWBOYS OFFENSE	2024	2023	DIFFERENCE
Vins	3	3	0
losses	2	2	0
Points Scored	117	134	-17
Touchdowns	11	13	-2
Field Goals Made	14	14	0
Field Goals Attempted	16	14	2
ield Goal Percentage	87.5%	100.0%	-12.5%
Third Down Efficiency	44.6%	49.3%	-4.7%
Vet Yards per Game	353.6	327.4	26.2
NFL Rank Net Yds. per Game	9	18	-9
Average Plays per Game	64.4	66.2	-1.8
Average Yards per Play	5.5	4.9	0.5
Rushing Yards per Game	82.0	124.4	-42.4
NFL Rank Rush Yds. per Game	31	10	21
Average Yards per Rush	3.5	4.0	-0.5
Rushing Attempts per Game	23.2	31.2	-8.0
Rushing Touchdowns	2	4	-2
let Passing Yards per Game	271.6	203.0	68.6
NFL Rank Net Pass Yds. per Game	2	19	-17
/ards per Pass Attempt	7.4	6.6	0.8
Passing Attempts	194	165	29
Passing Completions	126	115	11
Completion Percentage	64.9%	69.7%	-4.7%
Passing Touchdowns	8	5	3
nterceptions Thrown	4	4	0
Sacks Allowed	12	10	2
Fumbles	7	5	2
Fumbles Lost	2	1	1
Penalties	43	35	8
Penalty Yards	331	272	59
Gross Punting Average	51.1	51.3	-0.2
Vet Punting Average	43.3	47.3	-3.9
Punt Return Average	19.2	6.7	12.5
Kickoff Return Average	27.9	13.6	14.3

COWBOYS DEFENSE (OPPONENT)	2024	2023	DIFFERENCE
Points Allowed	121	83	38
Total Touchdowns Allowed	14	10	4
Field Goals Made	8	5	3
Field Goals Attempted	9	8	1
Field Goal Percentage	88.9%	62.5%	26.4%
Third Down Efficiency	31.7%	35.0%	-3.3%
Net Yards per Game	329.4	292.0	37.4
NFL Rank Net Yds. per Game	17	5	12
Average Plays per Game	61.6	57.2	4.4
Average Yards per Play	5.3	5.1	0.2
Rushing Yards per Game	135.0	123.4	11.6
NFL Rank Rush Yds. per Game	24	21	3
Average Yards per Rush	4.4	4.5	-0.1
Rushing Attempts per Game	30.6	27.6	3.0
Rushing Touchdowns Allowed	8	4	4
Net Passing Yards per Game	194.4	168.6	25.8
NFL Rank Net Pass Yds. per Game	12	2	10
Yards per Pass Attempt	7.1	7.0	0.1
Passing Attempts	144	133	11
Passing Completions	92	80	12
Completion Percentage	63.9%	60.2%	3.7%
Passing Touchdowns Allowed	6	6	0
Interceptions	4	7	-3
Sacks	11	15	-4
Fumbles Caused	4	8	-4
Fumbles Recovered	1	4	-3
Penalties	41	31	10
Penalty Yards	294	265	29
Gross Punting Average	46.8	47.7	-0.9
Net Punting Average	38.9	44.1	-5.2
Punt Return Average	15.4	7.8	7.6
Kickoff Return Average	24.0	28.0	-4.0

Bold indicates Cowboys improvement

# GAME-BY-GAME STARTERS AND INACTIVES

					2	024 REGUL	AR SEASON						
						OFFE	NSE						
DATE	OPPONENT	WR	LT	LG	C	RG	RT	TE	QB	RB	RB	WR	WR
9/8	at Cleveland	B. Cooks	T. Guyton	T. Smith	C. Beebe	Z. Martin	T. Steele	J. Ferguson	D. Prescott	E. Elliott		J. Tolbert	C. Lamb
9/15	New Orleans	B. Cooks	T. Guyton	T. Smith	C. Beebe	Z. Martin	T. Steele	L. Schoonmaker	D. Prescott	R. Dowdle		J. Tolbert	C. Lamb
9/22	Baltimore	B. Cooks	<u>T. Guyton</u>	T. Smith	C. Beebe	Z. Martin	T. Steele	J. Ferguson	D. Prescott	R. Dowdle		J. Tolbert	C. Lamb
9/26	at N.Y. Giants	B. Cooks	<u>T. Guyton</u>	T. Smith	C. Beebe	Z. Martin	T. Steele	J. Ferguson	D. Prescott	R. Dowdle		J. Tolbert	C. Lamb
10/6	at Pittsburgh	J. Tolbert	<u>T. Guyton</u>	T. Smith	C. Beebe	Z. Martin	T. Steele	J. Ferguson	D. Prescott	R. Dowdle	H. Luepke		C. Lamb
10/13													
10/27													
11/3													
11/10													
11/18													
11/24													
11/28													
12/9													
12/15													
12/22													
12/29													
1/5													

					2024	REGULAR SEA	SON						
						DEFENSE							
DATE	OPPONENT	DE	DT	DT	DE	LB	LB	LB	CB	NCB	СВ	S	S
9/8	at Cleveland	M. Parsons	M. Smith	0. Odighizuwa	D. Lawrence	E. Kendricks		D. Overshown	T. Diggs	J. Lewis	<u>C. Carson</u>	D. Wilson	M. Hooker
9/15	New Orleans	M. Parsons	M. Smith	0. Odighizuwa	D. Lawrence	D. Clark	E. Kendricks	<u>M. Liufau</u>	T. Diggs		<u>C. Carson</u>	D. Wilson	M. Hooker
9/22	Baltimore	M. Parsons	M. Smith	0. Odighizuwa	D. Lawrence	E. Kendricks		D. Overshown	T. Diggs	J. Lewis	<u>C. Carson</u>	D. Wilson	M. Hooker
9/26	at N.Y. Giants	M. Parsons	M. Smith	0. Odighizuwa	D. Lawrence	<u>M. Liufau</u>	E. Kendricks	D. Overshown	T. Diggs		A. Booth	D. Wilson	M. Hooker
10/6	at Pittsburgh	M. Kneeland	M. Smith	0. Odighizuwa	C. Golston	E. Kendricks		D. Overshown	T. Diggs	J. Lewis	A. Oruwariye	D. Wilson	M. Hooker
10/13													
10/27													
11/3													
11/10													
11/18													
11/24													
11/28													
12/9													
12/15													
12/22													
12/29													
1/5													

Rookies underlined.

				2024 REGULAR SEA	SON INACTIVES			
DATE	OPPONENT	1	2	3	4	5	6	7
9/8	at Cleveland	A. Booth	R. Flournoy	B. Johnson	T. Lance-*	J. Stephens-I	M. Waletzko	
9/15	New Orleans	A. Booth	J. Ferguson-I	R. Flournoy	B. Johnson	T. Lance-*	J. Stephens-I	M. Waletzko
9/22	Baltimore	A. Booth	R. Flournoy	B. Johnson	T. Lance-*	J. Stephens-I	M. Waletzko	T. Wheat
9/26	at N.Y. Giants	M. Bell-I	C. Carson-I	R. Flournoy	T. Lance-*	J. Stephens	M. Waletzko	T. Wheat
10/6	at Pittsburgh	C. Carson-I	K. Henry	T. Lance-*	M. Parsons-I	J. Stephens	D. Vaughn	M. Waletzko
10/13	Detroit							
10/27	at San Francisco							
11/3	at Atlanta							
11/10	Philadelphia							
11/18	Houston							
11/24	at Washington							
11/28	N.Y. Giants							
12/9	Cincinnati							
12/15	at Carolina							
12/22	Tampa Bay							
12/29	at Philadelphia							
1/5	Washington							

Underline denotes rookie, "I" denotes injury, "\*" denotes QB3

Date	Opponent	ELEVAT	IONS
9/8	@ Cleveland	LB, Nick Vigil	
9/15	New Orleans	LB, Nick Vigil	TE, Princeton Fant
9/22	Baltimore	LB, Nick Vigil	DE, Carl Lawson
9/26	@ N.Y. Giants	CB, Amari Oruwariye	DE, Carl Lawson
10/6	@ Pittsburgh	CB, Amari Oruwariye	DE, Carl Lawson
10/13	Detroit		
10/27	@ San Francisco		
11/3	@ Atlanta		
11/10	Philadelphia		
11/18	Houston		
11/24	@ Washington		
11/28	N.Y. Giants		
12/9	Cincinnati		
12/15	@ Carolina		
12/22	Tampa Bay		
12/29	Philadelphia		
1/4-5/25	Washington		





# 2024 NON-MEDIA GUIDE BIOS



PRO: The Dallas Cowboys added a talented piece to their secondary when they traded for former second round pick, Andrew Booth, midway through training camp. Booth, originally drafted 42nd overall by Minnesota in the 2022 NFL Draft, was an ascending player for the Vikings as a rookie in 2022, but a season-ending knee injury sidelined him for most of the year. Booth returned to action in 2023 and played in all 17 games for the Vikings, mainly on special teams. With a clean slate in Dallas, Booth looks to contend for a roster spot in a talented Cowboys secondary.

### TRANSACTION SUMMARY:

8	/	9/	2	4	
1	1,	/3	0	12	22
Δ	ľ.	2Q		22	

# Traded to Dallas from Minnesota for Nahshon Wright.

Placed on Reserve/Injured with a knee injury. Drafted in the second round (42nd overall) by Minnesota. 2023 (Minnesota):

- Played in all 17 games, mostly on special teams, totaling eight tackles and a pass breakup.
  - Made his second career start at Detroit (1/7/24) in Week 18 and had one tackle. 2022 (Minnesota):

- Appeared in six games, with one start, and finished his rookie season with 11 tackles and one special teams stop. Made his NFL debut against Green Bay (9/11) and was inactive Weeks 2-4 due to a quad injury.
- - Played his first career defensive snaps at Buffalo (11/13), recording three tackles.
- Started his first career game against Dallas (11/20) and collected a game-high nine tackles. Suffered a meniscus tear during the Dallas game and was placed on Reserve/Injured the rest of the season

### COLLEGE:

- Played 35 games with 15 starts over three seasons at Clemson (2019-21), recording 75 tackles, 5.5 for loss, 10 pass breakups, five interceptions, a sack and a fumble recovery that he returned 21 yards for a touchdown.
- As a junior in 2021, earned first-team All-ACC honors after tallying 39 tackles, five pass breakups and a team-high three interceptions in 11 starts.
- Credited with 30 tackles, four pass breakups, two interceptions, a sack and a 21-yard fumble returned for a touchdown over 11 games (four starts) in 2020.
- As a true freshman, recorded six tackles and a pass breakup while playing mostly on special teams in all 13 games.
  - PERSONAL:
- Rated a five-star prospect out of Archer High School in Lawrenceville, Ga. and the eighth overall prospect in the country by Rivals.com, the highest-ranked Clemson signee in his class.
- Was a three-year starter at Archer High School, notching 162 tackles, 44 pass breakups, 13 interceptions and four forced fumbles. Also played receiver on offense and reeled in 22 receptions for 557 vards.
- Selected to play in the 2018 Under Armour All-America game.
- Majored in communications at Clemson.

						BOO	TH	S NF	LT	DTAL	.S								
					DEFENS Sks-	E Tkl/	QB				INT	ERCEP	TIONS			FU	MBLES	REC	
Year Team GP-0 2022 Minnesota		<b>ST</b> 11	<b>AT</b> 0 –	<b>TT</b> 11	Yds 0.0(0)	Ls 0(0)	Prs 0	<b>PBU</b> 0	<b>FF</b> 0	<b>No</b> 0	Yds 0	<b>Avg</b> 0.0	<b>Lg</b> 0	<b>TD</b> 0	<b>No</b> 0	Yds 0	<b>Avg</b> 0.0	<b>Lg</b> 0	<b>TD</b> 0
2023 Minnesota 17-		7	1 –	8	0.0(0)	0(0)	0	1	0	0	0	0.0	0	0	0	0	0.0	0	0
Totals23-2	2	18	1 –	19	0.0(0)	0(0)	0	1	0	0	0	0.0	0	0	0	0	0.0	0	0

### ADDITIONAL STATISTICS

Special Teams Tackles - 2022 (1-0-1). Totals: 1-0-1.



PRO: The Dallas Cowboys added a four-time Pro Bowl running back in Dalvin Cook prior to the regular season. Cook spent six seasons in Minnesota (five with Mike Zimmer) and rushed for 5,993 yards and 47 touchdowns on 1,282 carries (4.7 avg.) while adding 221 receptions for 1,794 yards. With Ezekiel Elliott's three Pro Bowls and Cook's four career nods, the Cowboys position group can now claim the most Pro Bowl honors of any running back room in the NFL (seven). Cook started the season on the practice squad in Dallas while ramping up his conditioning and knowledge of the offense due to missing training camp and preseason. TRANSACTION SUMMARY:

- 8/29/24: 1/3/24: 6/9/23: 9/12/20: 10/5/17: 4/29/17:
- Signed to Dallas' practice squad. Released by the N.Y. Jets and signed to Baltimore's practice squad (1/5/24).
  - Released by Minnesota and signed with a one-year contract with the N.Y. Jets (8/16).
- Signed a five-year extension with Minnesota through 2025.
- Placed on Reserve/Injured with a knee injury
- Drafted in the second round (41st overall) by Minnesota. 2023 (N.Y. Jets/Baltimore): 4/28/17:

- Signed with the N.Y. Jets as a free agent during training camp and finished with 214 rushing yards on 67 carries in 16 games played. Released ahead of the playoffs and signed to Baltimore's practice squad where he played in one game.
- In his lone game with the Ravens, rushed for 23 yards on eight carries in the Divisional Round win over Houston (1/20/24). 2022 (Minnesota):

- Started all 17 games and was named to his fourth consecutive Pro Bowl, recording 1,173 rushing yards and eight touchdowns on 264 carries. Added 39 receptions for 295 yards and two touchdowns.
- Went over 100 rushing yards twice against Arizona (111 yards; 10/30) and at Buffalo (119 yards; 11/13). Carried the ball at least 20 times in five games and had over 100 scrimmage yards in five contests.
- Tallied 17 carries for 96 yards (5.6 avg.) with a touchdown in the win against Detroit (9/25).
- Recorded a season-high 119 rushing yards on 14 carries (8.5) at Buffalo, including a career-long 81-yard touchdown run. 2021 (Minnesota):

- Started all 13 games he played and led the NFC in rushing with 1,159 yards, his third consecutive season reaching the 1,000-yard mark, while garnering his third straight Pro Bowl nod.
- Recorded his first 100-yard rushing day of the season at Arizona (9/19), gaining 131 rushing yards on 22 carries (6.0) with a pair of catches for 17 yards.
- In the overtime win at Carolina (10/17), rushed for 140 yards and a touchdown on 29 carries.
- Tallied a season-best 64 receiving yards on six catches with 39 rushing yards 103 scrimmage yards at San Francisco (11/28).
- Had his second career 200-yard rushing game with 205 yards against Pittsburgh (12/9), the most rushing yards in a game in the NFL during 2021. Also scored two touchdowns, his first multi-touchdown game of the season.

### 2020 (Minnesota):

- Was named to his second Pro Bowl while starting 14 games, leading the team in rushing (1,557 yards), rushing touchdowns (16) and scrimmage yards (1,918).
- His 1,557 rushing yards and 16 rushing touchdowns both ranked second in the NFL, while his 111.2 rushing yards-per-game were second in Vikings history behind only Adrian Peterson's 2012 season (131.1). Had eight games with 100-plus rushing yards, second in the NFL in 2020 behind Derrick Henry (10).

- Had two rushing touchdowns in the season opener against Green Bay (9/13), along with 50 rushing yards on 12 carries. Against Tennessee (9/27), finished with 181 rushing yards on 22 carries (8.2). Combined with Justin Jefferson for 374 scrimmage yards, third among Vikings duos for a single game.
- Totaled 130 rushing yards and two touchdowns on 27 carries the next week at Houston (10/4).
- In the win at Green Bay (11/1), ran for 163 yards and three touchdowns on 30 carries and added two receptions for 63 yards, including a career-long 50-yard touchdown reception. With the performance, became only the fifth player in the Super Bowl era with 200-plus scrimmage yards (226), three-plus rushing touchdowns (three) and a receiving touchdown in a single game.
- Rushed for 206 yards and two touchdowns on 22 carries (9.4) against Detroit (11/8), his first career 200-yard rushing game.
- Set a career-high in carries (32) and rushed for 120 yards against Jacksonville (12/6). 2019 (Minnesota):

- Named to his first Pro Bowl as a starter, finishing the season with 1,135 rushing yards (10th in the NFL), 13 rushing touchdowns (fourth) and 1,654 scrimmage yards (seventh)
- Earned FedEx Ground Player of the Week honors after rushing for 154 yards on 20 carries at Green Bay (9/15), including a career-long 75-yard touchdown.
- Became the first Vikings player to open a season with three straight 100-yard rushing games after he tallied 110 yards on 16 carries with a touchdown against Oakland (9/22).
- Recorded 218 scrimmage yards (132 rushing, 86 receiving) at the N.Y. Giants (10/6).
- Finished with 142 rushing yards and two rushing touchdowns on 25 carries at Detroit (10/20) to earn FedEx Ground Player of the Week.
- Named NFC Offensive Player of the Week after totaling 183 scrimmage yards (97 rushing, 86 receiving) and one rushing touchdown at Dallas (11/10).
- Rushed 28 times for 94 yards and two touchdowns in the Wild Card win at New Orleans (1/5/20). 2018 (Minnesota):
- Finished with 615 rushing yards and two touchdowns on 133 carries while adding 40 catches for 305 yards and a pair of scores in his second season with the Vikings.
- Totaled 95 scrimmage yards in his first regular season game back from a torn ACL suffered in 2017, rushing 16 times for 40 yards while grabbing six receptions for 55 yards against San Francisco (9/9).
- Scored his first touchdown of the season and his first receiving touchdown of his career against Green Bay (11/25).
- Named NFC Offensive Player of the Week after totaling a season-high 136 rushing yards on 19 carries (7.2) with two touchdowns against Miami (12/16).



### 2017 (Minnesota):

- Played in only four games, missing the final 12 due to a torn ACL suffered against Detroit (10/1). Carried the ball 74 times for 354 yards and two touchdowns with 11 catches for 90 yards before the injury. Notched 127 rushing yards on 22 carries (5.8) in his first career game against New Orleans (9/11), the most rushing yards by any Vi-
- kings player in their rookie debut.
- Had 288 rushing yards through the first three games, the most by a Vikings rookie running back through three games. Totaled 169 scrimmage yards (97 rushing, 72 receiving) and his first career touchdown against Tampa Bay (9/24).
- COLLEGE:
- Played three seasons (2014-16) at Florida State and left as the program's leader in rushing yards (4,464) and rushing touchdowns (46) and ranked second in school history with 5,399 all-purpose yards. Posted 100-plus rushing yards in 21 career games.
- Earned first-team All-ACC and first-team All-America as a junior in 2016, recording a career-high and school record 1,765 rushing yards with 19 touchdowns.
- Totaled 1,691 rushing yards with 19 touchdowns on the ground as a sophomore and was the recipient of the Jim Brown Award given to the nation's top running back. Added 24 receptions for 244 yards and one touchdown while leading the nation with 168.2 scrimmage yards-per-game. Also named a team captain during his second season at FSU.
- Eclipsed 1,000 rushing yards in just seven games in 2015, becoming the fastest player in Florida State history to eclipse 1,000 rushing yards in a season.
- Set a Florida State freshman record with 1,008 yards and eight rushing scores on just 170 carries (5.9) as a true freshman for the Sem-inoles. Became the first freshman in program history to reach the 1,000-yard plateau. PERSONAL:
- Attended Miami, Fla., Central High School, where he rushed for 4,267 yards and 64 touchdowns during his prep career while leading Central High School to a 52-5 overall record.
- In the Class 6A state championship game, rushed for 223 yards and four touchdowns to lead Miami Central to a state title.
- Rushed for 1,940 yards and 24 touchdowns on just 177 carries (11.0 avg.) as a senior. Also recorded three interceptions on defense. Two-time first-team Class 6A all-state selection and named Mr. Florida in 2013.

Also ran track at Central High School.

Majored in social science at Florida State.

Najored in social science at F	iorida Sta	ate.								
			C00	K'S NFL '	TOTALS					
			RUSHING	;			R	ECEIVING		
Year Team         GP-GS           2017 Minnesota         4-4           2018 Minnesota         11-10           2019 Minnesota         14-14           2020 Minnesota         14-14           2021 Minnesota         13-13           2022 Minnesota         17-17           2023 N.Y. Jets         15-0           Baltimore         0-0           Totals         88-73	No 74 133 250 312 249 264 67 0 <b>1,349</b>	Yds 354 615 1,135 1,557 1,159 1,173 214 0 <b>6,207</b>	Avg 4.8 4.6 4.5 5.0 4.7 4.4 3.2 0.0 <b>4.6</b>	Long 33 70 75t 70t 66t 81t 14t 0 <b>81t</b>	TD 2 13 16 6 8 0 0 47	No 11 40 53 44 39 15 0 <b>236</b>	Yds 90 305 519 361 224 295 78 0 1,872	Avg 8.2 7.6 9.8 8.2 6.6 7.6 5.2 0.0 <b>7.9</b>	Long 36 27 31 50t 24t 64t 15t 0 64t	TD 0 2 0 1 0 2 0 0 0 5
Playoffs										
2017 Minnesota0-0 2019 Minnesota2-2	37	RE 112	SERVE/INJU 3.0	JRED-Knee 22	2	9	RES 44	ERVE/INJURI 4.9	ED-Knee 19	0
2019 Minnesota	15	60	4.0	11	0	6	10	1.7	6	0
2023 Baltimore1-0	8	23	2.9	19	0	0	0	0.0	0	0
Totals4-3	60	195	3.3	22 NGLE-GAME	2	15	54	3.6	19	0
Carries – 32 vs. Playoffs – 28 Rushing Yards – Playoffs – 94 Rushing Averag Playoffs – 4.0 Long Rush – 81t Playoffs – 22 Rushing Toucho Playoffs – 2 a	at New Orle - 206 vs. De at New Orle e – 9.4 vs. I vs. N.Y. Gia at Buffalo, at New Orle lowns – 3 a	ans, 1/5/20 htroit, 11/8/20 Detroit, 11/8/20 Detroit, 11/8/2 ants, 1/15/23 11/13/22 hans, 1/5/20 ht Green Bay ans, 1/5/20	20 , 11/1/20	R	Playoffs – ( eceiving Yar Playoffs – 3 ong Recepti Playoffs –	6 at San Frar rds – 95 vs. I 36 at New Or on – 64t vs. I 19 at New Or	gland, 12/2/18 ncisco, 1/11/20 ndianapolis, 12 <i>teans, 1/5/20</i> Indianapolis, 12 <i>teans, 1/5/20</i>			
				(21 total						
15 14 14	5 vs. Pitts 1 vs. Ten 3 at Gree 4 at Gree 2 at Detro 0 at Caro 6 vs. Mia 2 at N.Y. 2 vs. Chio	n Bay, 11/1/ n Bay, 9/15/ bit, 10/20/19 lina, 10/17/2 mi, 12/16/18	/20 (36 átt.) 7/20 (30 att.) 20 (28 att.) (19 (16 att.) (42 att.) 21(34 att). 3 (41 att.) 5 (41 att.) 20 (28 att.) 20 (27 att.)	) 13 12 12 12 11 11 11 11 11 11	30       at Hous         27       vs. New         20       vs. Jack         9       at Buffa         15       vs. Dalla         1       vs. Atlar         1       vs. Atlar         1       vs. Oak         10       vs. Oak         10       at Baltin	xsonville, 12/ lo, 11/13/22 as, 11/22/20 nta, 9/8/19 (2 ona, 9/22/19 land, 11/7/21 nore, 12/13/2	11/17 (29 att.) /6/20 (27 att.) (33 att.) (28 att.) 28 att.) (34 att.) 1 (34 att.)			

# COOK'S CAREER GAME-BY-GAME RECEIVING

	2017	(Minne	sota)			
Game	No	`Yds	Avg	Long	TD	
W-NO 9/11	22	127	5.8	33	0	
L-@ PIT 9/17	12	64		25		
			5.3		0	
W-TB 9/24	27	97	3.6	26	1	
L-Det 10/1	13	66	5.1	10	1	
W-@, Chi 10/9	RE	SERVE	/INJUR	ED-Knee	à	
W-GB 10/15	RF	SERV/E	/IN IL IR	ED-Knee	2	
W-Bal 10/22				ED-Knee		
W @ Cla 10/22						
W-@ Cle 10/29				ED-Knee		
W-@ Was 11/12				ED-Knee		
W-LAR 11/19	RE	SERVE	/INJUR	ED-Knee	Э	
W-@ Det 11/23				ED-Knee		
W-@ Atl 12/3				ED-Knee		
L-@ Car 12/10				ED-Knee		
W-Cin 12/17				ED-Knee		
W-OIII 12/17					-	
W-@ GB 12/23				ED-Knee		
W-Chi 12/31	RE	SERVE	/INJUR	ED-Knee		_
Totals	74	354	4.8	33	2	
Playoffs						
	БС					
W-NO 1/14/18				ED-Knee		
L-@ Phi 1/21/18	RE	SERVE	/INJUK	ED-Knee	9	_
Totals						
	2018	(Minne	sota)			
Game	No	`Yds	Avg	Long	TD	
W-SF 9/9	16	40	2.5	15	0	
T-@ GB 9/16	10	38	3.8	9	ŏ	
L-Buf 9/23				ED-Ham	~~	
L-@ LAR 9/27	10	20	2.0	9	0	
W-@ Phi 10/7	IN	ACTIVE	/INJUR	ED-Ham	strina	
W-Ari 10/14				ED-Ham		
W-@ NYJ 10/21				ED-Ham		
L-NO 10/28						
				ED-Ham	_0	
W-Det 11/4	10	89	8.9	70	0	
L-@ Chi 11/18	9	12	1.3	7	0	
W-GB 11/25	10	29	2.9	9	0	
L-@ NE 12/2	9	84	9.3	32	0	
L-@ Sea12/10	13	55	4.2	13	ŏ	
W-Mia 12/16	19	136	7.2	26	2	
					2	
$VV_{-}(0) \cup PT \cup 2/23$	16		4.6	18	0	
W-@ Det 12/23		73				
L-Chi 12/30	11	39	3.5	10	0	_
					0 2	-
L-Chi 12/30	11 133	<u>39</u> 615	3.5 <b>4.6</b>	10		_
L-Chi 12/30 Totals	11 133 2019	39	3.5 <b>4.6</b>	10 70	2	
L-Chi 12/30 Totals	11 133 2019 No	39 615 (Minne: Yds	3.5 4.6 sota) Avg	10	2 TD	
L-Chi 12/30 Totals	11 133 2019	39 615 (Minne	3.5 4.6 sota) Avg	10 70	2 TD 2	_
L-Chi 12/30 Totals Game W-Atl 9/8	11 133 2019 No 21	39 615 (Minne Yds 111	3.5 <b>4.6</b> sota) Avg 5.3	10 70 Long 22	2 TD 2	
L-Chi 12/30 Totals Game W-Atl 9/8 L-@ GB 9/15	11 133 2019 No 21 20	39 615 (Minne: Yds 111 154	3.5 4.6 sota) Avg 5.3 7.7	10 70 Long 22 75t	2 TD 2 1	
L-Chi 12/30 Totals W-Atl 9/8 L-@ GB 9/15 W-Oak 9/22	11 133 2019 No 21 20 16	39 615 (Minne: Yds 111 154 110	3.5 4.6 sota) Avg 5.3 7.7 6.9	10 70 Long 22 75t 25	<b>2</b> <b>TD</b> 2 1 1	_
L-Chi 12/30 Totals W-Atl 9/8 L-@ GB 9/15 W-Oak 9/22 L-@ Chi 9/29	11 133 2019 No 21 20 16 14	39 615 (Minne: Yds 111 154 110 35	3.5 4.6 sota) Avg 5.3 7.7 6.9 2.5	10 70 Long 22 75t 25 9	<b>2</b> <b>TD</b> 2 1 1 1	_
L-Chi 12/30 Totals W-Atl 9/8 L-@ GB 9/15 W-Oak 9/22 L-@ Chi 9/29 W-@ NYG 10/6	11 133 2019 No 21 20 16 14 21	39 615 (Minne: Yds 111 154 110 35 132	3.5 4.6 sota) 5.3 7.7 6.9 2.5 6.3	10 70 22 75t 25 9 41	<b>2</b> <b>TD</b> 2 1 1 1 0	_
L-Chi 12/30 Totals W-Atl 9/8 L-@ GB 9/15 W-Oak 9/22 L-@ Chi 9/29 W-@ NYG 10/6 W-Phi 10/13	11 133 2019 No 21 20 16 14 21 16	39 615 Yds 111 154 110 35 132 41	3.5 4.6 sota) 5.3 7.7 6.9 2.5 6.3 2.6	10 70 22 75t 25 9 41 14	<b>2</b> <b>TD</b> 2 1 1 1 0 1	_
L-Chi 12/30 Totals W-Atl 9/8 L-@ GB 9/15 W-Oak 9/22 L-@ Chi 9/29 W-@ NYG 10/6	11 133 2019 No 21 20 16 14 21 16 25	39 615 (Minne: Yds 111 154 110 35 132	3.5 4.6 sota) 5.3 7.7 6.9 2.5 6.3 2.6	10 70 22 75t 25 9 41	<b>2</b> <b>TD</b> 2 1 1 1 0 1	_
L-Chi 12/30 Totals W-Atl 9/8 L-@ GB 9/15 W-Oak 9/22 L-@ Chi 9/29 W-@ NYG 10/6 W-Phi 10/13 W-@ Det 10/20	11 133 2019 No 21 20 16 14 21 16 25	39 615 Yds 111 154 110 35 132 41	3.5 4.6 sota) 5.3 7.7 6.9 2.5 6.3 2.6 5.7	10 70 22 75t 25 9 41 14	<b>2</b> <b>TD</b> 2 1 1 1 0	_
L-Chi 12/30 Totals W-Atl 9/8 L-@ GB 9/15 W-Oak 9/22 L-@ Chi 9/29 W-@ NYG 10/6 W-Phi 10/13 W-@ Det 10/20 W-Was 10/24	11 133 2019 No 21 20 16 14 21 16 25 23	39 615 (Minne: Yds 111 154 110 35 132 41 142 98	3.5 4.6 sota) 5.3 7.7 6.9 2.5 6.3 2.6 5.7 4.3	10 70 22 75t 25 9 41 14 23 11	<b>2</b> <b>TD</b> 2 1 1 1 0 1 2 1	_
L-Chi 12/30 Totals Totals U-@ GB 9/15 W-Oak 9/22 L-@ Chi 9/29 W-@ NYG 10/6 W-Phi 10/13 W-@ Det 10/20 W-Was 10/24 L-@ KC 11/3	11 133 2019 No 21 20 16 14 21 16 25 23 21	39 615 (Minne: Yds 111 154 110 35 132 41 142 98 71	3.5 4.6 sota) 5.3 7.7 6.9 2.5 6.3 2.6 5.7 4.3 3.4	10 70 22 75t 25 9 41 14 23 11 12	<b>2</b> <b>TD</b> 2 1 1 1 0 1 2 1 0	_
L-Chi 12/30 Totals W-Atl 9/8 L-@ GB 9/15 W-Oak 9/22 L-@ Chi 9/29 W-@ NYG 10/6 W-Phi 10/13 W-@ Det 10/20 W-Was 10/24 L-@ KC 11/3 W-@ Dal 11/10 	11 133 2019 No 21 20 16 14 21 16 25 23 21 26	39 615 Yds 111 154 110 35 132 41 142 98 71 97	3.5 4.6 sota) 5.3 7.7 6.9 2.5 6.3 2.6 5.7 4.3 3.4 3.7	10 70 22 75t 25 9 41 14 23 11 12 23	<b>2</b> <b>TD</b> 2 1 1 1 0 1 2 1 0 1	
L-Chi 12/30 Totals Totals W-Atl 9/8 L-@ GB 9/15 W-Oak 9/22 L-@ Chi 9/29. W-@ NYG 10/6 W-Phi 10/13 W-@ Det 10/20 W-Was 10/24 L-@ KC 11/3 W-@ Dal 11/10 W-Den 11/17	11 133 2019 No 21 20 16 14 21 16 25 23 21 26 11	39 615 Yds 111 154 110 35 132 41 142 98 71 97 26	3.5 4.6 5.3 7.7 6.9 2.5 6.3 2.6 5.7 4.3 3.4 3.7 2.4	10 70 22 75t 25 9 41 14 23 11 12 23 5	<b>2</b> <b>TD</b> 2 1 1 1 0 1 2 1 0 1 1	_
L-Chi 12/30 Totals Totals W-Atl 9/8 L-@ GB 9/15 W-Oak 9/22 L-@ Chi 9/29 W-@ NYG 10/6 W-Phi 10/13 W-@ Det 10/20 W-Was 10/24 L-@ KC 11/3 W-@ Dal 11/10 W-Den 11/17 L-@ Sea 12/2	11 133 2019 No 21 20 16 14 21 16 25 23 21 26 11 9	39 615 (Minne: Yds 111 154 110 35 132 41 142 98 71 97 26 29	3.5 4.6 5.3 7.7 6.9 2.5 6.3 2.6 5.7 4.3 3.4 3.7 2.4 3.2	10 70 22 75t 25 9 41 14 23 11 12 23 5 9	<b>2</b> <b>TD</b> 2 1 1 1 0 1 2 1 0 1 1 1 1	_
L-Chi 12/30 Totals Totals U-@ GB 9/15 W-Oak 9/22 L-@ Chi 9/29 W-@ NYG 10/6 W-Phi 10/13 W-@ Det 10/20 W-Was 10/24 L-@ KC 11/3 W-@ Dal 11/10 W-Den 11/17 L-@ Sea 12/2 W-Det 12/8	11 133 2019 No 21 20 16 14 21 16 25 23 21 26 11	39 615 Yds 111 154 110 35 132 41 142 98 71 97 26	3.5 4.6 5.3 7.7 6.9 2.5 6.3 2.6 5.7 4.3 3.4 3.7 2.4 3.2 3.4	10 70 22 75t 25 9 41 14 23 11 12 23 5	<b>2</b> <b>TD</b> 2 1 1 1 0 1 2 1 0 1 1	_
L-Chi 12/30 Totals Totals U-@ GB 9/15 W-Oak 9/22 L-@ Chi 9/29 W-@ NYG 10/6 W-Phi 10/13 W-@ Det 10/20 W-Was 10/24 L-@ KC 11/3 W-@ Dal 11/10 W-Den 11/17 L-@ Sea 12/2 W-Det 12/8	11 133 2019 No 21 20 16 14 21 16 25 23 21 26 11 9	39 615 (Minne: Yds 111 154 110 35 132 41 142 98 71 97 26 29	3.5 4.6 5.3 7.7 6.9 2.5 6.3 2.6 5.7 4.3 3.4 3.7 2.4 3.2	10 70 22 75t 25 9 41 14 23 11 12 23 5 9	<b>2</b> <b>TD</b> 2 1 1 1 0 1 2 1 0 1 1 1 1	
L-Chi 12/30 Totals Totals U-@ GB 9/15 W-Oak 9/22 L-@ Chi 9/29 W-@ NYG 10/6 W-Phi 10/13 W-@ Det 10/20 W-Was 10/24 L-@ KC 11/3 W-@ Dal 11/10 W-Den 11/17 W-Den 11/17 L-@ Sea 12/2 W-Det 12/8 W-@ LAC 12/15 	<b>11</b> <b>133</b> <b>2019</b> <b>No</b> 21 20 16 14 21 16 25 23 21 26 11 9 18 9	39 615 (Minne: Yds 111 154 110 35 132 41 142 98 71 98 71 97 26 29 62 27	3.5 4.6 5.3 7.7 6.9 2.5 6.3 2.6 5.7 4.3 3.4 3.7 2.4 3.2 3.4 3.0	10 70 22 75t 25 9 41 14 23 11 12 23 5 9 9 8	<b>2 TD</b> 2 1 1 1 0 1 2 1 0 1 1 1 0 1 0 1 1 0 0 1 1 0 0 0 0	
L-Chi 12/30 Totals Totals W-Atl 9/8 L-@ GB 9/15 W-Oak 9/22 L-@ Chi 9/29 W-@ NYG 10/6 W-Phi 10/13 W-@ Det 10/20 W-Was 10/24 L-@ KC 11/3 W-@ Dal 11/10 W-Den 11/17 L-@ Sea 12/2 W-Det 12/8 W-@ LAC 12/15  L-GB 12/23 L-Chi 12/29	11 133 2019 No 21 20 16 14 21 20 16 14 21 23 21 26 11 9 18 9 18 9 10 10 10 10 10 10 10 10 10 10	39 615 (Minne: Yds 111 154 110 35 132 41 142 98 71 97 26 29 62 27 4CTIVE/	3.5 4.6 5.3 7.7 6.9 2.5 6.3 2.6 5.7 4.3 3.4 3.7 2.4 3.2 3.4 3.0 INJURI	10 70 22 75t 25 9 41 14 23 11 12 23 5 9 9 8 ED-Ches	<b>2</b> <b>TD</b> 2 1 1 1 0 1 2 1 0 1 1 1 1 0 t	
L-Chi 12/30 Totals Totals W-Atl 9/8 L-@ GB 9/15 W-Oak 9/22 L-@ Chi 9/29 W-@ NYG 10/6 W-Phi 10/13 W-@ Det 10/20 W-Was 10/24 L-@ KC 11/3 W-@ Dal 11/10 W-Den 11/17 L-@ Sea 12/2 W-Det 12/8 W-@ LAC 12/15  L-GB 12/23 L-Chi 12/29	11 133 2019 No 21 20 16 14 21 20 16 14 21 23 21 26 11 9 18 9 18 9 10 10 10 10 10 10 10 10 10 10	39 615 Yds 111 154 110 35 132 41 142 98 71 97 26 29 62 27 4CTIVE/ ACTIVE/	3.5 4.6 5.3 7.7 6.9 2.5 6.3 2.6 5.7 4.3 3.4 3.7 2.4 3.2 3.4 3.2 3.4 3.0 INJURI INJURI	10 70 22 75t 25 9 41 14 23 11 12 23 5 9 9 8 ED-Ches ED-Ches	<b>2</b> <b>TD</b> 2 1 1 0 1 2 1 0 1 1 1 0 1 1 0 1 1 1 0 1 1 1 1	
L-Chi 12/30 Totals Totals U-Q GB 9/15 W-Oak 9/22 L-@ Chi 9/29 W-Q NYG 10/6 W-Phi 10/13 W-@ Det 10/20 W-Was 10/24 W-Was 10/24 W-Q Dal 11/10 W-Den 11/17 L-@ Sea 12/2 W-Det 12/8 W-Q LAC 12/15 L-GB 12/23	11 133 2019 No 21 20 16 14 21 20 16 14 21 23 21 26 11 9 18 9 18 9 10 10 10 10 10 10 10 10 10 10	39 615 (Minne: Yds 111 154 110 35 132 41 142 98 71 97 26 29 62 27 4CTIVE/	3.5 4.6 5.3 7.7 6.9 2.5 6.3 2.6 5.7 4.3 3.4 3.7 2.4 3.2 3.4 3.0 INJURI	10 70 22 75t 25 9 41 14 23 11 12 23 5 9 9 8 ED-Ches	<b>2</b> <b>TD</b> 2 1 1 1 0 1 2 1 0 1 1 1 1 0 t	
L-Chi 12/30 Totals Totals W-Atl 9/8 L-@ GB 9/15 W-Oak 9/22 L-@ Chi 9/29 W-@ NYG 10/6 W-@ NYG 10/6 W-@ Det 10/20 W-Was 10/24 L-@ KC 11/3 W-@ Dat 11/10 W-@ Dat 11/17 L-@ Sea 12/2 W-Det 12/8 W-@ LAC 12/15 L-GB 12/23 L-Chi 12/29 Totals 	11 133 2019 No 21 20 16 14 21 20 16 14 21 23 21 26 11 9 18 9 18 9 10 10 10 10 10 10 10 10 10 10	39 615 Yds 111 154 110 35 132 41 142 98 71 97 26 29 62 27 4CTIVE/ ACTIVE/	3.5 4.6 5.3 7.7 6.9 2.5 6.3 2.6 5.7 4.3 3.4 3.7 2.4 3.2 3.4 3.2 3.4 3.0 INJURI INJURI	10 70 22 75t 25 9 41 14 23 11 12 23 5 9 9 8 ED-Ches ED-Ches	<b>2</b> <b>TD</b> 2 1 1 0 1 2 1 0 1 1 1 0 1 1 0 1 1 1 0 1 1 1 1	
L-Chi 12/30 Totals Totals U-@ GB 9/15 W-Oak 9/22 L-@ Chi 9/29 W-@ NYG 10/6 W-@ NYG 10/6 W-@ Det 10/20 W-Was 10/24 L-@ KC 11/3 W-@ Dal 11/10 W-Den 11/17 W-@ Lal 12/2 W-Det 12/8 W-@ LAC 12/15  L-GB 12/23 L-Chi 12/29 Totals Plavoffs	<b>11</b> <b>133</b> <b>2019</b> <b>No</b> 21 20 16 25 23 21 16 25 23 21 16 25 23 21 16 25 23 21 20 16 14 25 23 21 20 20 20 20 20 20 20 20 20 20	39 615 (Minne: Yds 111 154 110 35 132 41 142 98 71 97 26 29 62 27 4 CTIVE/ ACTIVE/ 1,135	3.5 4.6 5.3 7.7 6.9 2.5 6.3 2.6 5.7 4.3 3.4 3.2 3.4 3.0 INJURI INJURI INJURI <b>4.5</b>	10 70 22 75t 25 9 41 14 23 11 12 23 5 9 9 8 ED-Ches 75t	<b>2</b> <b>TD</b> 2 1 1 1 2 1 0 1 2 1 0 1 1 1 1 0 1 1 1 1	
L-Chi 12/30 Totals Totals W-Atl 9/8 L-@ GB 9/15 W-Oak 9/22 L-@ Chi 9/29 W-@ NYG 10/6 W-Phi 10/13 W-@ Det 10/20 W-Was 10/24 L-@ KC 11/3 W-@ Dal 11/10 W-Den 11/17 L-@ Sea 12/2 W-Det 12/8 W-@ LAC 12/15 L-GB 12/23 L-Chi 12/29 Totals W-@ NO 1/5/20 	<b>11</b> <b>133</b> <b>2019</b> <b>No</b> <b>2</b> 21 20 16 14 21 25 23 21 26 11 9 IN/ <b>2</b> <b>2</b> <b>1</b> <b>2</b> <b>1</b> <b>2</b> <b>1</b> <b>2</b> <b>1</b> <b>2</b> <b>1</b> <b>2</b> <b>1</b> <b>2</b> <b>1</b> <b>2</b> <b>1</b> <b>2</b> <b>1</b> <b>2</b> <b>1</b> <b>2</b> <b>1</b> <b>1</b> <b>1</b> <b>1</b> <b>1</b> <b>1</b> <b>1</b> <b>1</b>	39 615 (Minne: Yds 111 154 110 35 132 41 142 98 71 97 26 29 62 27 4CTIVE/ ACTIVE/ 1,135	3.5 4.6 5.3 5.3 7.7 6.9 2.5 6.3 2.6 5.7 4.3 3.4 3.7 2.4 3.4 3.0 INJURI INJURI 10,000 4.5 3.4	10 70 22 75t 25 9 41 14 23 11 12 23 5 9 9 8 ED-Ches 75t 22	<b>2</b> <b>TD</b> 2 1 1 1 2 1 0 1 2 1 0 1 1 1 1 0 1 1 1 1	
L-Chi 12/30 Totals Totals U-@ GB 9/15 W-Oak 9/22 L-@ Chi 9/29 W-@ NYG 10/6 W-Phi 10/13 W-@ Det 10/20 W-Was 10/24 L-@ KC 11/3 W-@ Dal 11/10 W-@ Dal 11/10 W-@ Dal 11/10 W-@ LAC 12/15 L-GB 12/23 L-Chi 12/29 Totals Playoffs W-@ NO 1/5/20 L-@ SF 1/11/20	11 133 2019 No 21 20 16 14 21 20 16 14 21 25 23 21 26 11 9 IN/ 9 IN/ 25 23 21 26 27 20 16 14 25 20 20 20 20 20 20 20 20 20 20	39 615 (Minne: Yds 111 154 110 35 132 41 142 98 71 97 26 29 62 27 4CTIVE/ ACTIVE/ 1,135 94 18	3.5 4.6 5.3 5.3 7.7 6.9 2.5 6.3 2.6 5.7 4.3 3.4 3.2 3.4 3.0 INJURI INJURI MJURI 10,0000 10,00000 10,00000000	10 70 22 75t 25 9 41 14 23 11 12 23 5 9 9 8 ED-Ches 75t 22 6	<b>2</b> <b>TD</b> 2 1 1 1 2 1 0 1 2 1 0 1 1 1 1 0 1 1 1 1	
L-Chi 12/30 Totals Totals W-Atl 9/8 L-@ GB 9/15 W-Oak 9/22 L-@ Chi 9/29 W-@ NYG 10/6 W-Phi 10/13 W-@ Det 10/20 W-Was 10/24 L-@ KC 11/3 W-@ Dal 11/10 W-Den 11/17 L-@ Sea 12/2 W-Det 12/8 W-@ LAC 12/15 L-GB 12/23 L-Chi 12/29 Totals W-@ NO 1/5/20 	<b>11</b> <b>133</b> <b>2019</b> <b>No</b> <b>2</b> 21 20 16 14 21 25 23 21 26 11 9 IN/ <b>2</b> <b>2</b> <b>1</b> <b>2</b> <b>1</b> <b>2</b> <b>1</b> <b>2</b> <b>1</b> <b>2</b> <b>1</b> <b>2</b> <b>1</b> <b>2</b> <b>1</b> <b>2</b> <b>1</b> <b>2</b> <b>1</b> <b>2</b> <b>1</b> <b>2</b> <b>1</b> <b>1</b> <b>1</b> <b>1</b> <b>1</b> <b>1</b> <b>1</b> <b>1</b>	39 615 (Minne: Yds 111 154 110 35 132 41 142 98 71 97 26 29 62 27 4CTIVE/ ACTIVE/ 1,135	3.5 4.6 5.3 5.3 7.7 6.9 2.5 6.3 2.6 5.7 4.3 3.4 3.7 2.4 3.4 3.0 INJURI INJURI 10,000 4.5 3.4	10 70 22 75t 25 9 41 14 23 11 12 23 5 9 9 8 ED-Ches 75t 22	<b>2</b> <b>TD</b> 2 1 1 1 2 1 0 1 2 1 0 1 1 1 1 0 1 1 1 1	
L-Chi 12/30 Totals Totals U-@ GB 9/15 W-Oak 9/22 L-@ Chi 9/29 W-@ NYG 10/6 W-Phi 10/13 W-@ Det 10/20 W-Was 10/24 L-@ KC 11/3 W-@ Dal 11/10 W-@ Dal 11/10 W-@ Dal 11/10 W-@ LAC 12/15 L-GB 12/23 L-Chi 12/29 Totals Playoffs W-@ NO 1/5/20 L-@ SF 1/11/20	11 133 2019 No 21 20 16 25 23 21 20 16 25 23 21 20 16 25 23 21 20 16 25 23 21 20 16 25 23 20 16 25 20 20 16 20 20 20 20 20 20 20 20 20 20	39 615 (Minne: Yds 111 154 110 35 132 41 142 98 71 97 26 29 62 27 27 26 29 62 27 27 4 CTIVE/ ACTIVE/ 1,135 94 18 112	3.5 4.6 5.3 7.7 6.9 2.5 6.3 2.6 5.7 4.3 3.4 3.2 3.4 3.0 INJURI INJURI 4.5 3.4 2.0 3.0	10 70 22 75t 25 9 41 14 23 11 12 23 5 9 9 8 ED-Ches 75t 22 6	<b>2</b> <b>TD</b> 2 1 1 1 2 1 0 1 2 1 0 1 1 1 1 0 1 1 1 1	
L-Chi 12/30 Totals Totals W-Atl 9/8 L-@ GB 9/15 W-Oak 9/22 L-@ Chi 9/29 W-@ NYG 10/6 W-Whi 10/13 W-@ Det 10/20 W-Was 10/24 L-@ KC 11/3 W-@ Dat 11/10 W-@ Dat 11/17 L-@ Sea 12/2 W-Det 12/8 W-@ LAC 12/15 L-GB 12/23 L-Chi 12/29 Totals Playoffs W-@ NO 1/5/20 L-@ SF 1/11/20 Totals	11 133 2019 No 21 20 16 25 23 21 26 16 25 23 21 26 16 25 23 21 20 16 25 23 21 20 16 25 23 21 20 20 20 20 20 20 20 20 20 20	39 615 (Minne: Yds 111 154 110 35 132 41 142 98 71 132 41 142 98 71 26 29 62 27 27 26 29 62 27 4 CTIVE/ ACTIVE/ 1,135 94 18 112 (Minne: 94 111 12 (Minne: 94 111 12 (Minne: 111 15 132 132 132 132 132 132 132 132 132 132	3.5 4.6 5.3 7.7 6.9 2.5 6.3 2.6 5.7 4.3 3.4 3.7 2.4 3.4 3.0 INJURI INJURI INJURI 10,0000 10,00000000	10 70 22 75t 25 9 41 14 23 11 12 23 5 9 9 8 ED-Ches 75t 22 6	<b>2</b> <b>TD</b> 2 1 1 1 2 1 0 1 1 1 1 1 0 1 1 1 1 0 t <b>1</b> 3 <b>1</b> 2 1 2 <b>2</b> 2	_
L-Chi 12/30 Totals Totals U-@ GB 9/15 W-Oak 9/22 L-@ Chi 9/29 W-@ NYG 10/6 W-@ NYG 10/6 W-@ Det 10/20 W-Was 10/24 L-@ KC 11/3 W-@ Dal 11/10 W-Den 11/17 W-Den 11/17 L-@ Sea 12/2 W-Det 12/8 W-@ LAC 12/15  L-GB 12/23 L-Chi 12/29 Totals W-@ NO 1/5/20 L-@ SE 1/11/20 Totals W-@ Sea 1/2/2 M-@ LAC 12/15  Completed to the second	11 133 2019 No 21 20 16 14 21 25 23 21 25 23 21 26 11 9 9 1N/ 25 23 21 26 16 14 25 23 21 26 27 20 16 27 27 27 27 27 27 27 27 27 27	39 615 (Minne: Yds 111 154 110 35 132 41 142 98 71 97 26 29 62 27 27 26 29 62 27 27 4 CTIVE/ ACTIVE/ 1,135 94 18 112	3.5 4.6 5.3 7.7 6.9 2.5 6.3 2.6 5.7 4.3 3.4 3.7 2.4 3.4 3.0 INJURI INJURI INJURI 10,0000 10,00000000	10 70 22 75t 25 9 41 14 23 11 12 23 5 9 9 8 ED-Ches 75t 22 6	2 TD 2 1 1 1 2 1 0 1 2 1 0 1 1 1 1 1 0 1 1 2 1 1 0 1 2 1 1 1 2 1 1 1 2 1 1 1 2 1 1 1 1	_
L-Chi 12/30 Totals Totals U-@ GB 9/15 W-Oak 9/22 L-@ Chi 9/29 W-@ NYG 10/6 W-@ NYG 10/6 W-@ Det 10/20 W-Was 10/24 L-@ KC 11/3 W-@ Dal 11/10 W-Den 11/17 W-Den 11/17 L-@ Sea 12/2 W-Det 12/8 W-@ LAC 12/15  L-GB 12/23 L-Chi 12/29 Totals W-@ NO 1/5/20 L-@ SE 1/11/20 Totals W-@ Sea 1/2/2 M-@ LAC 12/15  Completed to the second	11 133 2019 No 21 20 16 14 21 25 23 21 25 23 21 26 11 9 9 1N/ 25 23 21 26 16 14 25 23 21 26 27 20 16 27 27 27 27 27 27 27 27 27 27	39 615 (Minne: Yds 111 154 110 35 132 41 142 98 71 132 41 142 98 71 26 29 62 27 27 26 29 62 27 4 CTIVE/ ACTIVE/ 1,135 94 18 112 (Minne: 94 111 12 (Minne: 94 111 12 (Minne: 111 15 132 132 132 132 132 132 132 132 132 132	3.5 4.6 5.3 5.3 7.7 6.9 2.5 6.3 2.6 5.7 4.3 3.4 3.7 2.4 3.4 3.7 2.4 3.4 3.2 3.4 3.0 INJURI INJURI INJURI 10,0000 10,00000 10,00000000	10 70 22 75t 25 9 41 14 23 11 12 23 5 9 9 8 ED-Ches <b>75t</b> 22 6 6 22	2 TD 2 1 1 1 2 1 0 1 2 1 0 1 1 1 1 1 0 1 1 2 1 1 0 1 2 1 1 1 2 1 1 1 2 1 1 1 2 1 1 1 1	
L-Chi 12/30 Totals Totals U-@ GB 9/15 W-Oak 9/22 L-@ Chi 9/29 W-@ NYG 10/6 W-@ NYG 10/6 W-@ Det 10/20 W-Was 10/24 L-@ KC 11/3 W-@ Dal 11/10 W-Den 11/17 L-@ Sea 12/2 W-Det 12/8 W-@ LAC 12/15  L-GB 12/23 L-Chi 12/29 Totals Playoffs W-@ NO 1/5/20  L-@ SF 1/11/20 Totals Came L-GB 9/13	11 133 2019 No 21 20 16 14 21 20 16 14 21 25 23 21 25 23 21 26 11 9 IN/ 25 23 21 26 16 14 25 23 21 26 27 27 27 27 27 27 27 27 27 27	39 615 (Minne: Yds 111 154 110 35 132 41 142 98 71 97 26 29 62 27 4CTIVE/ ACTIVE/ 1,135 94 18 112 (Minne: Yds 50	3.5 4.6 5.3 5.3 7.7 6.9 2.5 6.3 2.6 5.7 4.3 3.4 3.7 2.4 3.4 3.7 2.4 3.4 3.2 3.4 3.0 INJURI INJURI INJURI 10,0000 10,00000 10,00000000	10 70 22 75t 25 9 41 14 23 11 12 23 5 9 9 8 ED-Ches 75t 22 6 22 22 Long 12	2 TD 2 1 1 1 0 1 2 1 0 1 1 1 1 0 1 1 1 1 0 1 1 1 1	
L-Chi 12/30 Totals Totals W-Atl 9/8 L-@ GB 9/15 W-Oak 9/22 L-@ Chi 9/29 W-@ NYG 10/6 W-Phi 10/13 W-@ Det 10/20 W-Was 10/24 L-@ KC 11/3 W-@ Dal 11/10 W-Den 11/17 L-@ Sea 12/2 W-@ LAC 12/15 L-GB 12/23 L-GB 12/23 L-GB 12/23 L-Chi 12/29 Totals Playoffs W-@ NO 1/5/20 L-@ SE 1/11/20 Totals Bame L-GB 9/13 L-@ Ind 9/20	11 133 2019 No 21 20 16 14 21 20 16 14 21 25 23 21 26 11 9 IN/ 25 23 21 26 16 14 25 23 21 26 16 14 25 23 21 26 27 20 16 14 25 27 20 16 14 25 27 20 20 25 27 20 20 20 25 27 20 20 20 20 20 20 20 20 20 20	39 615 (Minne: Yds 111 154 110 35 132 41 142 98 71 97 26 29 62 27 4CTIVE/ ACTIVE/ ACTIVE/ 1,135 94 18 112 (Minne: Yds 50 63	3.5 4.6 5.3 5.3 7.7 6.9 2.5 6.3 2.6 5.7 4.3 3.4 3.7 2.4 3.4 3.2 3.4 3.0 INJURI INJURI INJURI 10,0000 10,00000000	10 70 70 22 75t 25 9 41 14 23 11 12 23 5 9 9 8 ED-Ches 75t 22 6 22 22 22	<b>2</b> <b>TD</b> 2 1 1 1 0 1 1 1 0 1 1 1 0 1 1 1 0 1 1 1 0 1 1 1 0 1 2 1 0 1 1 1 0 1 2 1 1 1 0 1 2 1 1 1 0 1 2 1 1 1 0 1 2 1 1 1 0 1 2 1 1 1 0 1 2 1 1 1 0 1 2 1 1 1 0 1 2 1 1 1 0 1 2 1 1 1 0 1 1 1 1 0 1 1 1 1 1 0 1 1 1 1 1 0 1 1 1 1 1 1 1 1 1 1 1 1 1	
L-Chi 12/30 Totals Totals W-Atl 9/8 L-@ GB 9/15 W-Oak 9/22 L-@ Chi 9/29 W-@ NYG 10/6 W-Phi 10/13 W-@ Det 10/20 W-Was 10/24 L-@ KC 11/3 W-@ Dal 11/10 W-Den 11/17 L-@ Sea 12/2 W-Det 12/8 W-@ LAC 12/15 L-GB 12/23 L-Chi 12/29 Totals Playoffs W-@ NO 1/5/20 L-@ SF 1/11/20 Totals Game L-GB 9/13 L-@ Ind 9/20 L-Ten 9/27	11 133 2019 No 21 20 16 25 23 21 20 16 25 23 21 20 16 25 23 21 20 16 25 23 21 20 16 25 23 21 20 16 25 23 21 20 16 25 23 21 20 16 25 23 21 20 16 25 23 20 16 25 23 21 20 16 25 23 21 20 16 25 23 21 26 14 27 20 16 25 23 21 20 16 25 23 21 20 17 20 20 20 20 20 20 20 20 20 20	39 615 (Minne: Yds 111 154 110 35 132 41 142 98 71 97 26 29 62 27 27 26 29 62 27 27 26 29 62 27 4 112 1135 112 (Minne: Yds 3132 41 142 98 71 142 98 71 142 97 26 29 62 27 27 37 26 29 62 27 41 11 142 98 71 142 98 71 142 97 26 29 62 27 27 27 26 29 62 27 27 27 27 26 29 62 27 27 27 26 29 62 27 27 27 26 29 62 27 27 27 26 29 62 27 27 27 26 29 62 27 27 27 27 27 27 27 27 27 27 27 27 27	3.5 4.6 5.3 7.7 6.9 2.5 6.3 2.6 5.7 4.3 3.4 3.7 2.4 3.2 3.4 3.0 INJURI 4.5 3.4 2.0 3.0 Sota) 4.2 4.5 8.2	10 70 22 75t 25 9 41 14 23 11 12 23 5 9 9 9 8 ED-Ches 75t 22 6 22 22 22 22 22	<b>2</b> <b>TD</b> 2 1 1 1 0 1 2 1 0 1 1 1 0 1 1 1 0 1 1 1 0 1 2 1 1 1 0 1 2 1 1 1 0 1 2 1 1 1 0 1 2 1 1 1 0 1 2 1 1 1 0 1 2 1 1 1 0 1 2 1 1 1 0 1 2 1 1 1 0 1 2 1 1 1 0 1 2 1 0 1 1 1 1 0 1 2 1 0 1 1 1 1 1 0 1 2 1 1 1 1 1 1 1 1 1 1 1 1 1	
L-Chi 12/30 Totals Totals U-20 GB 9/15 W-20 GB 9/15 W-20 Chi 9/29 W-20 Chi 9/29 W-20 NYG 10/6 W-20 NYG 10/6 W-20 Chi 10/20 W-20 Chi 10/20 W-20 Chi 10/20 W-20 Chi 10/20 W-20 Chi 10/20 W-20 Chi 12/29 Totals Playoffs W-20 NO 1/5/20 L-20 SF 1/11/20 Totals Playoffs W-20 NO 1/5/20 L-35 F 1/11/20 Totals Came L-36 9/13 L-30 Ind 9/20 L-Ten 9/27 W-20 Hou 10/4 W-20	11 133 2019 No 21 20 16 25 23 21 26 16 25 23 21 26 16 25 23 21 26 16 25 23 21 26 16 25 23 21 20 16 25 23 21 20 16 25 23 21 26 20 20 20 20 20 20 20 20 20 20	39 615 (Minne: Yds 111 154 110 35 132 41 142 98 71 132 41 142 98 71 26 29 62 27 27 26 29 62 27 4 112 (Minne: Yds 111 142 98 71 97 26 29 62 27 41 112 ( Yds 132 41 142 98 71 132 41 142 98 71 132 41 142 98 71 26 29 62 27 8 71 26 29 62 27 8 71 11 142 98 71 26 29 62 27 8 71 26 29 62 27 8 71 11 142 98 71 26 29 62 27 8 71 11 142 97 26 29 62 27 8 71 11 142 97 26 29 62 27 71 11 11 12 27 26 29 62 27 11 11 12 26 29 62 27 11 11 11 12 26 29 62 27 11 11 12 26 29 62 27 11 11 12 26 29 62 27 27 26 27 27 11 11 12 26 29 62 27 11 11 12 26 29 62 27 11 11 26 29 62 27 11 11 26 29 62 27 11 11 26 29 62 27 11 11 20 41 11 20 62 27 11 11 20 62 27 11 11 20 62 27 11 11 20 62 27 11 11 20 62 27 11 11 20 62 27 11 11 20 62 27 11 11 20 62 27 11 11 20 62 27 11 11 20 11 20 11 20 11 20 11 20 11 20 11 20 11 20 11 20 11 20 11 20 11 20 11 20 11 20 11 20 11 11 20 11 11 20 11 11 20 11 11 20 11 11 20 11 11 20 11 11 20 11 11 20 11 11 20 11 11 20 11 11 20 11 11 20 11 11 20 11 11 20 11 11 20 11 11 11 11 11 11 11 11 11 11 11 11 11	3.5 4.6 5.3 7.7 6.9 2.5 6.3 2.6 5.7 4.3 3.4 3.0 INJURI INJURI INJURI <b>4.5</b> 3.4 3.0 Sota) <b>Avg</b> 4.2 3.0 <b>Sota</b> ) <b>Avg</b> 4.2 3.0 <b>Sota</b> ) <b>Avg</b> 4.2 3.0 <b>Sota</b> ) <b>Avg</b> 4.2 3.0 <b>Sota</b> ) <b>Avg</b> 4.2 3.0 <b>Sota</b> ) <b>Avg</b> 4.2 3.0 <b>Sota</b> ) <b>Sota</b> ) <b></b>	10 70 70 22 75t 25 9 41 14 23 11 12 23 5 9 9 9 8 ED-Ches 75t 22 6 22 22 6 22 16 39t 15	<b>2</b> <b>TD</b> 2 1 1 1 0 1 2 1 0 1 1 1 0 1 1 1 0 1 1 1 0 1 2 1 1 1 0 1 2 1 1 1 0 1 2 1 1 1 0 1 2 1 1 1 0 1 2 1 1 1 0 1 2 1 1 1 0 1 2 1 1 1 0 1 2 1 1 1 0 1 2 1 1 1 0 1 2 1 0 1 1 1 1 0 1 2 1 0 1 1 1 1 1 0 1 2 1 1 1 1 1 1 1 1 1 1 1 1 1	
L-Chi 12/30 Totals Totals -@ GB 9/15 W-Oak 9/22 L-@ Chi 9/29 W-@ NYG 10/6 W-Phi 10/13 W-@ Det 10/20 W-Was 10/24 L-@ KC 11/3 W-@ Dal 11/10 W-Den 11/17 W-@ Dal 11/10 W-De 12/8 W-@ LAC 12/15 L-GB 12/23 L-Chi 12/29 Totals Playoffs W-@ NO 1/5/20 L-@ SF 1/11/20 Totals -@ SF 1/11/20 Totals -@ SF 1/11/20 Totals -@ SF 1/11/20 -@ Ind 9/20 L-Ten 9/27 W-@ Hou 10/4 L-@ Sea 10/11 -@ Sea 10/11	11 133 2019 No 221 20 16 225 23 21 26 25 23 21 26 16 25 23 21 26 16 25 23 21 26 16 25 23 21 26 27 20 16 25 23 21 26 27 20 16 25 23 21 26 27 27 20 27 20 27 20 27 20 27 20 27 20 27 20 27 27 27 27 27 27 27 27 27 27	39 615 (Minne: Yds 111 154 110 35 132 41 142 98 71 97 26 29 62 27 4 142 98 71 97 26 29 62 27 4 112 (Minne: 94 18 112 (Minne: 29 62 27 4 111 142 98 71 97 8 29 62 27 4 111 142 98 71 97 8 20 8 20 8 20 8 20 8 20 8 20 8 20 8 2	3.5 4.6 5.3 7.7 6.9 2.5 6.3 2.6 5.7 4.3 3.4 3.2 3.4 3.0 INJURI INJURI INJURI 10,000 10,000 10,	10 70 70 22 75t 25 9 41 14 23 11 12 23 5 9 9 9 8 ED-Ches 75t 22 6 22 22 22 16 39t 15 10	2 TD 2 1 1 1 0 1 2 1 0 1 2 1 1 1 1 0 1 2 1 2	
L-Chi 12/30 Totals Totals -@ GB 9/15 W-Qak 9/22 L-@ Chi 9/29 W-@ NYG 10/6 W-Phi 10/13 W-@ Det 10/20 W-Was 10/24 L-@ KC 11/3 W-@ Dal 11/10 W-Den 11/17 W-Den 11/17 W-Den 11/17 W-De 12/8 W-@ LAC 12/15 L-GB 12/23 L-Chi 12/29 Totals Playoffs W-@ NO 1/5/20 L-@ SE 1/11/20 Totals -@ SE 1/11/20 Totals -@ Game L-GB 9/13 L-@ Ind 9/20 L-Ten 9/27 W-@ Hou 10/4 L-@ Sea 10/11 L-@ Sea 10/11 L-Atl 10/18 	11 133 2019 No 21 20 16 14 21 25 23 21 26 11 9 IN/ 25 23 21 26 11 9 IN/ 25 23 21 26 16 14 25 23 21 26 10 8 9 IN 20 10 10 10 10 10 10 10 10 10 1	39 615 (Minne: Yds 111 154 110 35 132 41 142 98 71 97 26 29 62 27 4 CTIVE/ ACTIVE/ 1,135 94 18 112 (Minne: Yds 50 63 181 130 65 ACTIVE	3.5 4.6 5.3 5.3 7.7 6.9 2.5 6.3 2.6 5.7 4.3 3.4 3.2 3.4 3.0 INJURI INJURI INJURI INJURI 10,00 3.0 5,00 8,00 3.0 5,00 3.0 5,00 3.0 5,00 3.0 5,00 3.0 5,00 5,00 5,00 5,00 5,00 5,00 5,00 5,	10 70 70 22 75t 25 9 41 14 23 11 12 23 5 9 9 8 ED-Ches 75t 22 6 22 75t 22 6 22 75t 22 6 22 75t 22 6 22 75t 23 5 9 9 8 8 20 75t 23 75t 23 75 23 75 75 25 9 9 20 75 75 25 9 9 20 75 75 25 9 9 20 75 75 25 9 9 20 75 75 25 9 9 9 8 8 20 75 75 25 9 9 9 8 8 20 75 75 25 9 9 9 8 8 20 75 75 25 9 9 9 8 8 20 75 75 20 75 75 20 20 75 75 20 9 9 8 8 20 75 75 20 20 75 75 20 75 20 20 20 75 20 20 20 20 20 20 20 20 20 20 20 20 20	2 TD 2 1 1 1 0 1 2 1 0 1 2 1 1 1 2 0 2 TD 2 1 1 2 1 2 1 1 1 1 0 1 2 1 1 1 1 0 1 2 1 1 1 1	
L-Chi 12/30 Totals Totals Totals Game W-Atl 9/8 L-@ GB 9/15 W-Qak 9/22 L-@ Chi 9/29. W-@ NYG 10/6 W-Phi 10/13 W-@ Det 10/20 W-Was 10/24 L-@ KC 11/3 W-@ Dal 11/10 W-Den 11/17 L-@ Sea 12/2 W-@ LaC 12/15 L-GH 12/29 Totals Playoffs W-@ NO 1/5/20 L-GH 12/29 Totals Playoffs W-@ NO 1/5/20 L-GH 9/13 L-@ Ind 9/20 L-Ten 9/27 W-@ Hou 10/4 L-@ Sea 10/11 L-@ Sea 10/11 L-Atl 10/18 W-@ GB 11/1	11 133 2019 No 21 20 16 14 21 25 23 21 26 11 9 IN/ 25 23 21 26 11 9 IN/ 25 23 21 26 16 14 25 23 21 26 10 8 9 INO 20 20 20 16 14 21 25 23 21 26 27 27 20 16 14 25 23 21 26 27 27 20 16 14 25 23 21 26 27 27 27 27 27 27 27 27 27 27	39 615 (Minne: Yds 111 154 110 35 132 41 142 98 71 97 26 29 62 27 4 CTIVE/ ACTIVE/ 1,135 94 18 112 (Minne: Yds 50 63 181 130 65 ACTIVE 163	3.5 4.6 5.3 5.3 7.7 6.9 2.5 6.3 2.6 5.7 4.3 3.4 3.7 2.4 3.4 3.7 2.4 3.4 3.7 2.4 3.4 3.0 INJURI INJURI INJURI 10,000 4.2 4.5 3.4 2.0 3.0 Sota) Avg 4.2 4.5 8.2 3.8 /INJURI 10,0000 10,0000 10,0000 10,0000 10,0000 10,0000 10,0000 10,0000 10,0000 10,0000 10,0000 10,0000 10,0000 10,0000 10,0000 10,0000 10,0000 10,00000 10,00000000	10 70 70 22 75t 25 9 41 14 23 11 12 23 5 9 9 8 ED-Ches 75t 22 6 22 22 22 10 22 10 ED-Groir 37	2 TD 2 1 1 1 0 1 2 1 0 1 2 1 1 1 2 0 2 TD 2 1 1 2 1 2 1 1 1 1 0 1 2 1 1 1 1 0 1 2 1 1 1 1	-
L-Chi 12/30 Totals Totals Totals W-Atl 9/8 L-@ GB 9/15 W-Oak 9/22 L-@ Chi 9/29 W-@ NYG 10/6 W-Phi 10/13 W-@ Det 10/20 W-Was 10/24 L-@ KC 11/3 W-@ Dal 11/10 W-Den 11/17 L-@ Sea 12/2 W-@ LAC 12/15 L-GB 12/23 L-GB 12/24 M-@ KC 11/120 Totals W-@ CAC 12/15 Come L-GB 9/13 L-@ Ind 9/20 L-Ten 9/27 W-@ Hou 10/4 L-Atl 10/18 W-Det 11/8	11 133 2019 No 21 20 16 25 23 21 20 16 25 23 21 20 16 25 23 21 20 16 25 23 21 20 16 25 23 21 20 16 25 23 21 20 16 25 23 21 20 16 25 23 21 20 16 25 23 21 20 16 25 23 21 20 16 25 23 21 20 16 25 23 21 20 16 25 23 21 20 17 20 20 20 20 20 20 20 20 20 20	39 615 (Minne: Yds 111 154 110 35 132 41 142 98 71 97 26 29 62 29 62 27 CTIVE/ ACTIVE/ ACTIVE 1,135 94 18 112 (Minne: Yds 50 63 181 130 65 ACTIVE 163 206	3.5 4.6 5.3 7.7 6.9 2.5 6.3 2.6 5.7 4.3 3.4 3.7 2.4 3.2 3.4 3.0 INJURI 1NJURI 4.5 3.4 2.0 3.0 Sota) 4.2 4.5 8.2 8.5 8.2 8.5 8.5 8.5 8.5 8.5 8.5 8.5 8.5 8.5 8.5	10 70 70 22 75t 25 9 41 14 23 11 12 23 5 9 9 9 8 ED-Ches 75t 22 6 22 75t 22 75t 23 75t 23 75t 23 75t 23 75t 23 75t 23 75t 23 75t 23 75t 23 75t 23 75t 23 75t 23 75t 23 75t 25 9 9 9 8 8 20 75t 25 9 9 9 8 20 75t 25 9 9 9 8 20 75t 25 9 9 9 8 20 75t 25 9 9 9 8 20 75t 25 9 9 9 8 20 75t 25 9 9 9 8 20 75t 25 9 9 9 8 20 75t 25 9 9 9 8 20 75t 25 9 9 9 8 20 75t 25 9 9 9 8 20 75t 25 9 9 9 8 20 75t 25 9 9 9 8 20 75t 25 9 9 9 8 20 75t 25 75t 25 9 9 9 8 20 75t 25 9 9 9 8 20 75t 25 9 9 9 8 20 75t 75t 20 755 755 755 755 755 755 755 755 755 75	<b>2</b> <b>TD</b> 2 1 1 1 0 1 2 1 0 1 1 1 0 1 1 1 0 1 1 1 0 1 1 1 0 1 2 1 0 1 2 1 0 1 2 1 0 1 2 1 0 1 2 1 0 1 2 1 0 1 2 1 0 1 2 1 0 1 2 1 0 1 2 1 0 1 2 1 0 1 2 1 0 1 2 1 0 1 2 1 0 1 1 1 0 1 1 1 0 1 1 1 0 1 1 1 0 1 1 1 0 1 1 1 0 1 1 1 1 0 1 1 1 1 0 1 1 1 1 0 1 1 1 1 0 1 2 1 1 1 1 1 0 1 1 1 1 0 1 2 1 1 1 1 2 1 1 2 1 1 2 1 1 2 1 1 2 1 1 2 1 1 2 1 1 2 1 1 2 1 1 2 1 1 2 1 1 2 1 1 2 1 1 2 1 1 2 1 1 2 1 1 2 1 3 2 1 1 2 1 3 2 1 1 2 1 1 2 1 3 2 1 1 2 1 1 2 1 3 2 1 1 2 1 1 2 1 1 2 1 3 2 1 1 2 1 3 2 1 1 2 1 3 2 1 1 2 1 1 2 1 3 2 1 1 2 1 1 2 1 1 3 2 1 1 3 2 1 1 3 2 1 1 3 2 1 1 1 1 1 1 1 1 1 1 1 1 1	-
L-Chi 12/30 Totals Totals Totals Game W-Atl 9/8 L-@ GB 9/15 W-Qak 9/22 L-@ Chi 9/29. W-@ NYG 10/6 W-Phi 10/13 W-@ Det 10/20 W-Was 10/24 L-@ KC 11/3 W-@ Dal 11/10 W-Den 11/17 L-@ Sea 12/2 W-@ LaC 12/15 L-GH 12/29 Totals Playoffs W-@ NO 1/5/20 L-GH 12/29 Totals Playoffs W-@ NO 1/5/20 L-GH 9/13 L-@ Ind 9/20 L-Ten 9/27 W-@ Hou 10/4 L-@ Sea 10/11 L-@ Sea 10/11 L-Atl 10/18 W-@ GB 11/1	11 133 2019 No 21 20 16 14 21 25 23 21 26 11 9 IN/ 25 23 21 26 11 9 IN/ 25 23 21 26 16 14 25 23 21 26 10 8 9 INO 20 20 20 16 14 21 25 23 21 26 27 27 20 16 14 25 23 21 26 27 27 20 16 14 25 23 21 26 27 27 27 27 27 27 27 27 27 27	39 615 (Minne: Yds 111 154 110 35 132 41 142 98 71 97 26 29 62 27 4 CTIVE/ ACTIVE/ 1,135 94 18 112 (Minne: Yds 50 63 181 130 65 ACTIVE 163	3.5 4.6 5.3 5.3 7.7 6.9 2.5 6.3 2.6 5.7 4.3 3.4 3.7 2.4 3.4 3.7 2.4 3.4 3.7 2.4 3.4 3.0 INJURI INJURI INJURI 10,000 4.2 4.5 3.4 2.0 3.0 Sota) Avg 4.2 4.5 8.2 3.8 /INJURI 10,0000 10,0000 10,0000 10,0000 10,0000 10,0000 10,0000 10,0000 10,0000 10,0000 10,0000 10,0000 10,0000 10,0000 10,0000 10,0000 10,0000 10,00000 10,00000000	10 70 70 22 75t 25 9 41 14 23 11 12 23 5 9 9 8 ED-Ches 75t 22 6 22 22 22 10 22 10 ED-Groir 37	2 TD 2 1 1 1 0 1 2 1 0 1 2 1 1 1 2 0 2 TD 2 1 1 2 1 2 1 1 1 1 0 1 2 1 1 1 1 0 1 2 1 1 1 1	-

	EIVING
2017 (Minnesota)	2020 (Minnesota), cont.
Game No Yds Avg Long TD W-NO 9/11 22 127 5.8 33 0	Game No Yds Avg Long TD
W-NO 9/11 22 127 5.8 33 0 L-@ PIT 9/17 12 64 5.3 25 0	W-Car 11/29
W-TB 9/24	L-@ TB 12/13 22 102 4.6 14 1
L-Det 10/1	L-Ĉhi 12/20 24 132 5.5 20 1
W-@ Chi 10/9 RESERVE/INJURED-Knee W-GB 10/15 RESERVE/INJURED-Knee	L-@ NO 12/25 15 73 4.9 15t 1 W-@ Det 1/3/21 INACTIVE/PERSONAL
W-Bal 10/22 RESERVE/INJURED-Knee	Totals
W-@ Cle 10/29 RESERVE/INJURED-Knee	
W-@ Was 11/12 RESERVE/INJURED-Knee	2021 (Minnesota)
W-LAR 11/19 RESERVE/INJURED-Knee W-@ Det 11/23 RESERVE/INJURED-Knee	Game         No         Yds         Avg         Long         TD           L-@ Cin 9/12         20         61         3.1         17         1
W-@ Atl 12/3 RESERVE/INJURED-Knee	L-@ Ari 9/19 22 131 6.0 16 0
L-@ Car 12/10 RESERVE/INJURED-Knee	W-Sea 9/26 INACTIVE/INJURED-Ankle
W-Cin 12/17 RESERVE/INJURED-Knee	L-Cle 10/3
W-@ GB 12/23 RESERVE/INJURED-Knee W-Chi 12/31 RESERVE/INJURED-Knee	W-Det 10/10 INACTIVE/INJURED-Ankle W-@ Car 10/17 29 140 4.8 23 1
Totals	L-Dal 10/31
	L-@ Bal 11/7 17 110 6.5 66 0
Playoffs W-NO 1/14/18 RESERVE/INJURED-Knee	W-@ LAC 11/14 24 94 3.96 12 1
W-NO 1/14/18 RESERVE/INJURED-Knee L-@ Phi 1/21/18 RESERVE/INJURED-Knee	W-ĞB 11/21
Totals	L-@ Det 12/5 INACTIVE/INJURED-Shoulder
	W-Pit 12/9 27 205 7.6 30 2
2018 (Minnesota) Game No Yds Avg Long TD	W-@ Chi 12/20 28 89 3.2 10 0 L-LAR 12/26 INACTIVE/INJURED-Covid
Game No Yds Avg Long TD W-SF 9/9 16 40 2.5 15 0	L-LAR 12/26 INAC TVE/INJURED-COVID
T-@ GB 9/16 10 38 3.8 9 0	W-Chi 1/9/22 14 79 5.6 29 0
L-Buf 9/23 INACTIVE/INJURED-Hamstring	Totals 24 1,159 4.7 66 6
L-@ LAR 9/27 10 20 2.0 9 0 W-@ Phi 10/7 INACTIVE/INJURED-Hamstring	2022 (Minnesota)
W-Ari 10/14 INACTIVE/INJURED-Hamstring	Game No Yds Avg Long TD
W-@ NYJ 10/21 INACTIVE/INJURED-Hamstring	W-GB 9/11 20 90 4.5 16 0
L-NO 10/28 INACTIVE/INJURED-Hamstring	L-@ Phi 9/19 6 17 2.8 6 0
W-Det 11/4 10 89 8.9 70 0 L-@ Chi 11/18 9 12 1.3 7 0	W-Det 9/25
W-GB 11/25	W-@ NO 10/2 20 76 3.8 14 0 W-Chi 10/9 18 94 5.2 15 2 W-@ Mia 10/16 13 77 5.9 53t 1
L-@, NE 12/2 9 84 9.3 32 0	
L-@ Sea12/10 13 55 4.2 13 0	W-Āri 10/30
W-Mia 12/16 19 136 7.2 26 2 W-@ Det 12/23 16 73 4.6 18 0	W-@ Was 11/6 17 47 2.8 9 0 W-@ Buf 11/13 14 119 8.5 81t 1
L-Chi 12/30 11 39 3.5 10 0	L-Dal 11/20 11 72 6.5 17 0
Totals 133 615 4.6 70 2	W-NE 11/24 22 42 1.9 6 0
2010 (Minnesota)	W-NYJ 12/4
2019 (Minnesota) Game No Yds Avg Long TD	L-@ Det 12/11 15 23 1.5 5 1 W-Ind 12/17 17 95 5.6 40 0
W-Atl 9/8 21 111 5.3 22 2	W-NYG 12/24 14 64 4.6 18 0
L-@ GB 9/15 20 154 7.7 75t 1	L-@ GB 1/1/23 9 27 3.0 9 0
W-Ōak 9/22	W-@ Chi 1/8/23 11 37 3.4 15 0
W-@ NYG 10/6 21 132 6.3 41 0	Totals 264 1 173 4 4 81t 8
	Totals
W-Pīhi 10/13	Totals
W-Phi 10/13	Totals 264 1,173 4.4 81t 8
W-Phi 10/13 16 41 2.6 14 1 W-@ Det 10/20 25 142 5.7 23 2 W-Was 10/24 23 98 4.3 11 1	Totals
W-Phi 10/13       16       41       2.6       14       1         W-@ Det 10/20       25       142       5.7       23       2         W-Was 10/24       23       98       4.3       11       1         L-@ KC 11/3       21       71       3.4       12       0         W-@ Dal 11/10       26       97       3.7       23       1	Totals
W-Phi 10/13       16       41       2.6       14       1         W-@ Det 10/20       25       142       5.7       23       2         W-Was 10/24       23       98       4.3       11       1         L-@ KC 11/3       21       71       3.4       12       0         W-@ Dal 11/10       26       97       3.7       23       1         W-Den 11/17       11       26       2.4       5       1	Totals
W-Phi 10/13       16       41       2.6       14       1         W-@ Det 10/20       25       142       5.7       23       2         W-Was 10/24       23       98       4.3       11       1         L-@ KC 11/3       21       71       3.4       12       0         W-@ Dal 11/10       26       97       3.7       23       1         W-Den 11/17       11       26       2.4       5       1         L-@ Sea 12/2       9       29       3.2       9       1	Totals
W-Phi 10/13       16       41       2.6       14       1         W-@ Det 10/20       25       142       5.7       23       2         W-Was 10/24       23       98       4.3       11       1         L-@ KC 11/3       21       71       3.4       12       0         W-@ Dal 11/10       26       97       3.7       23       1         W-Den 11/17       11       26       2.4       5       1         L-@ Sea 12/2       9       29       3.2       9       1         W-Det 12/8       18       62       3.4       9       1	Totals
W-Phi 10/13       16       41       2.6       14       1         W-@ Det 10/20       25       142       5.7       23       2         W-Was 10/24       23       98       4.3       11       1         L-@ KC 11/3       21       71       3.4       12       0         W-@ Dal 11/10       26       97       3.7       23       1         W-Den 11/17       11       26       2.4       5       1         L-@ Sea 12/2       9       29       3.2       9       1         W-Det 12/8       18       62       3.4       9       1         W-@ LAC 12/15       9       27       3.0       8       0         L-GB 12/23       INACTIVE/INJURED-Chest       10       10       10	Totals
W-Phi 10/13       16       41       2.6       14       1         W-@ Det 10/20       25       142       5.7       23       2         W-Was 10/24       23       98       4.3       11       1         L-@ KC 11/3       21       71       3.4       12       0         W-@ Dal 11/10        26       97       3.7       23       1         W-Den 11/17       11       26       2.4       5       1         L-@ Sea 12/2       9       29       3.2       9       1         W-Det 12/8       18       62       3.4       9       1         W-@ LAC 12/15       9       27       3.0       8       0         L-GB 12/23       INACTIVE/INJURED-Chest       L-Chi 12/29       L-Chi 12/29       L-Chest	Totals
W-Phi 10/13       16       41       2.6       14       1         W-@ Det 10/20       25       142       5.7       23       2         W-Was 10/24       23       98       4.3       11       1         L-@ KC 11/3       21       71       3.4       12       0         W-@ Dal 11/10       26       97       3.7       23       1         W-Den 11/17       11       26       2.4       5       1         L-@ Sea 12/2       9       29       3.2       9       1         W-Det 12/8       18       62       3.4       9       1         W-@ LAC 12/15       9       27       3.0       8       0         L-GB 12/23       INACTIVE/INJURED-Chest       10       10       10	Totals
W-Phi 10/13       16       41       2.6       14       1         W-@ Det 10/20       25       142       5.7       23       2         W-Was 10/24       23       98       4.3       11       1         L-@ KC 11/3       21       71       3.4       12       0         W-@ Dal 11/10       26       97       3.7       23       1         W-Den 11/17       11       26       2.4       5       1         L-@ Sea 12/2       9       29       3.2       9       1         W-Det 12/8       18       62       3.4       9       1         W-@ LAC 12/15       9       27       3.0       8       0         L-GB 12/23       INACTIVE/INJURED-Chest       L-Chi 12/29       INACTIVE/INJURED-Chest         L-Chi 12/29       INACTIVE/INJURED-Chest       13	Totals
W-Phi 10/13       16       41       2.6       14       1         W-@ Det 10/20       25       142       5.7       23       2         W-Was 10/24       23       98       4.3       11       1         L-@ KC 11/3       21       71       3.4       12       0         W-@ Dal 11/10       26       97       3.7       23       1         W-Den 11/17       11       26       2.4       5       1         L-@ Sea 12/2       9       29       3.2       9       1         W-Det 12/8       18       62       3.4       9       1         W-OE LAC 12/15       9       27       3.0       8       0         L-GB 12/23       INACTIVE/INJURED-Chest       INACTIVE/INJURED-Chest       Integes         L-Chi 12/29       INACTIVE/INJURED-Chest       13         Playoffs       94       3.4       22       2	Totals
W-Phi 10/13	Totals
W-Phi 10/13       16       41       2.6       14       1         W-@ Det 10/20       25       142       5.7       23       2         W-Was 10/24       23       98       4.3       11       1         L-@ KC 11/3       21       71       3.4       12       0         W-@ Dal 11/10       26       97       3.7       23       1         W-Den 11/17       11       26       2.4       5       1         L-@ Sea 12/2       9       29       3.2       9       1         W-Det 12/8       18       62       3.4       9       1         W-OE LAC 12/15       9       27       3.0       8       0         L-GB 12/23       INACTIVE/INJURED-Chest       INACTIVE/INJURED-Chest       Integes         L-Chi 12/29       INACTIVE/INJURED-Chest       13         Playoffs       94       3.4       22       2	Totals
W-Phi 10/13       16       41       2.6       14       1         W-@ Det 10/20	Totals
W-Phi 10/13       16       41       2.6       14       1         W-@ Det 10/20	Totals       264       1,173       4.4       81t       8         Playoffs
W-Phi 10/13       16       41       2.6       14       1         W-@ Det 10/20       25       142       5.7       23       2         W-Was 10/24       23       98       4.3       11       1         L-@ KC 11/3       21       71       3.4       12       0         W-@ Dal 11/10       26       97       3.7       23       1         U-@ KC 11/3       11       26       97       3.7       23       1         W-Den 11/17       11       26       2.4       5       1       1         L-@ Sea 12/2       9       29       3.2       9       1       W-Det 12/8       18       62       3.4       9       1         W-@ LAC 12/15       9       27       3.0       8       0       L-GB 12/23       INACTIVE/INJURED-Chest         L-Chi 12/29       INACTIVE/INJURED-Chest       INACTIVE/INJURED-Chest       13         Playoffs       75       13       13         Playoffs       9       18       2.0       6       0         Totals       37       112       3.0       22       2         L-@ SE 1/11/20       9       18       Avg	Totals
W-Phi 10/13       16       41       2.6       14       1         W-@ Det 10/20       25       142       5.7       23       2         W-Was 10/24       23       98       4.3       11       1         L-@ KC 11/3	Totals
W-Phi 10/13	Totals
W-Phi 10/13	Totals
W-Phi 10/13	Totals
W-Phi 10/13       16       41       2.6       14       1         W-@ Det 10/20	Totals
W-Phi 10/13	Totals
$\begin{array}{c ccccccccccccccccccccccccccccccccccc$	Totals



PRO: Midway through training camp in 2024, the Dallas Cowboys claimed cornerback Kemon Hall off waivers from San Francisco. Hall has played for five NFL teams since he entered the league in 2019. Playing primarily on special teams, Hall has recorded seven special teams stops, a fumble recovery and one defensive tackle. The most productive year of his career came in 2022 with the LA Chargers, when he played in 16 games and finished with six special teams tackles. Hall provides depth to a talented cornerback group in 2024 and looks to make an impact on special teams while competing for a roster spot throughout the remainder of camp.

### **TRANSACTION SUMMARY:**

- 7/27/24: 2/13/24: 11/28/23: 3/22/23 Waived and claimed off waivers by Dallas (7/28).
- Signed a Futures contract with San Francisco.
- Signed to San Francisco's practice squad.
- Signed a one-year contract with the LA Chargers and released (8/23).
- 8/30/22: 9/3/21: 1/4/21: Released and signed to the LA Chargers practice squad (8/31).
- Waived and signed to the LA Chargers active roster (9/7)
  - Signed a Futures contract with Dallas, waived (5/5) and claimed off waivers by the LA Chargers (5/6).
- 9/6/20: 1/12/20: 9/1/19:
- Signed to New Orleans' practice squad, waived (9/19) and signed to Dallas' practice squad (12/23). Signed a Futures contract with Minnesota, waived (8/3), signed with New Orleans (8/25) and waived (9/5). Signed to the LA Chargers practice squad, waived (9/10) and signed to Minnesota's practice squad (12/31).
- 5/10/19: Signed with the LA Chargers as an undrafted free agent and waived (8/31).

#### 2023 (LA Chargers/San Francisco):

 Went to training camp with the LA Chargers before being released in the middle of camp. Signed to San Francisco's practice squad midway through the season but saw no game action.

## 2022 (LA Chargers):

- Started the season on the Chargers practice squad before signing to the active roster in Week 14.
- Appeared in two games, posting one special teams tackle, before going on Reserve/Injured (hamstring). 2021 (LA Chargers):

- Played in 16 games, mainly on special teams, and finished with one tackle on defense along with six special teams tackles and a fumble recoverv
- Recorded a career-best two special teams stops against Las Vegas (10/4) and Cleveland (10/10).
- Against Denver (1/2/22), recovered a muffed punt that led to a Chargers touchdown on the ensuing offensive drive. 2020 (Minnesota/New Orleans/Dallas):
- Started training camp with the Minnesota Vikings before his release at the start of camp. Spent the rest of the season on the practice squads in New Orleans and Dallas.

### 2019 (LA Chargers/Minnesota):

Signed with the LA Chargers as an undrafted free agent and spent the season on the practice squads for the Chargers and Vikings.

# COLLEGE:

- After starting his career at Itawamba Community College in Fulton, Miss., played two seasons at North Texas (2017-18) where he fin-ished with 120 tackles, two tackles for loss, six interceptions, 28 pass breakups and a forced fumble.
- As a senior, earned first-team All-Conference USA and tallied 48 tackles, five interceptions, two of which he brought back for touchdowns, and 14 pass breakups in 11 starts for the Mean Green.
- In 2017 as a junior, finished with 72 tackles, one for loss, an interception, a team-high eight pass breakups and a forced fumble while starting all 14 games.
- As a sophomore at Itawamba Community College, played nine games with two interceptions and 45 tackles. PERSONAL:

- · Four-year letterman at Calhoun City, Miss. High School, where he played cornerback, wide receiver and punter.
- Earned a degree in integrated studies from North Texas.

						HA	LL'S	NFL	<u>. TO</u>	TAL	S								
					DEFENS Sks-	E Tkl/	QB				INT	ERCEP	TIONS	5		FU	MBLES	REC	
	P-GS	ST	AT	TT	Yds	Ls		PBU	FF	No	Yds	Avg	Lg	TD	No	Yds	Avg	Lg	TD
2021 LA Chargers 1	16-0	1	0 —	1	0.0(0)	0(0)	0	0	0	0	0	0.0	Ō	0	0	0	0.0	0	0
2022 LA Chargers	2-0	0	0 —	0	0.0(0)	0(0)	0	0	0	0	0	0.0	0	0	0	0	0.0	0	0
Totals1	18-0	1	0 -	1	0.0(0)	0(0)	0	0	0	0	0	0.0	0	0	0	0	0.0	0	0

#### ADDITIONAL STATISTICS

Special Teams Tackles - 2021 (1-0-1), 2022 (6-0-6). Totals: 7-0-7.



PRO: The Dallas Cowboys added versatile linebacker Darius Harris to their defensive core midway through training camp in 2024, bringing in a player with multiplicity and a Super Bowl pedigree. Harris signed with Kansas City as an undrafted free agent in 2019 and played in 33 career games with six starts for the Chiefs since entering the league. He has compiled 55 tackles, two tackles for loss, 1.5 sacks, two pass breakups and two fumble recoveries in his career, adding three special teams tackles. **TRANSACTION SUMMARY:** 



# 8/6/24: 10/31/23: 8/1/23: 2/2/22: Signed with Dallas.

- Signed to Kansas City's active roster, released (12/16) and signed to Kansas City's practice squad (12/19).
- Signed with Las Vegas, released (8/16) and signed to Las Vegas' practice squad (10/24).
- Re-signed with Kansas City.
- 10/9/21: 9/30/20: Released and signed to Kansas City's practice squad (10/12).
- Signed to Kansas City's active roster.
- Reinstated, released (9/5) and signed to Kansas City's practice squad (9/6). 3/20:
  - Signed with Kansas City as an undrafted free agent and placed on Reserve/Did Not Report (8/31). 2023 (Las Vegas/Kansas City): ′4/19:

Signed with Las Vegas during training camp, released and then signed to Las Vegas' practice squad. Signed to Kansas City's active roster midway through the season and played in five games for the Chiefs, but did not record any stats.

# 2022 (Kansas City):

- Played in all 17 games with four starts, recording career-bests across the board with 41 tackles, two tackles for loss, 1.5 sacks, a fumble recovery and two special teams tackles.
- Started at Indianapolis (9/25) his first of four-consecutive starts and set a career high with 13 tackles and a tackle for loss.
- Started again against Las Vegas (10/10), registering 10 tackles and his first career sack.
- Had six tackles, a tackle for loss, a fumble recovery and a pass breakup against Buffalo (10/16).
- Tallied three special teams tackles in the postseason, including a special teams stop at Philadelphia (12/12/23) in Super Bowl LVII. 2021 (Kansas City):

- Saw action in seven games while fluctuating between the Chiefs practice squad and active roster, recording a special teams tackle.
   **2020 (Kansas City):**
- Played in four games, starting two, and finished with 14 tackles, a fumble recovery and a pass breakup. Made his NFL debut at Miami (12/13), but did not record any stats.
- Started his first career game against Átlanta (12/27), finishing with four tackles and a fumble recovery, then recorded his first double-digit tackle game in the regular season finale against the LA Chargers (1/3/1), tallying 10 takedowns.
- Played in all three postseason games but did not record any stats.

# 2019 (Kansas City):

Signed with Kansas City as an undrafted free agent and was placed on the Reserve/Did Not Report list following training camp, causing him to miss the entire season.

### COLLEGE:

- Appeared in 53 games with 31 starts at Middle Tennessee State, recording 278 tackles, 11.5 sacks, 13 passes defensed, four forced fumbles, three fumble recoveries and one interception.
- Earned first-team All-C-USA honors as a senior in 2018, ranking second on the team with a career-best 96 tackles, including 11 tackles for loss, 5.0 sacks, five quarterback pressures and four pass breakups
- Played in all 13 games and had 10 starts to finish with 64 tackles fifth on the team and added 7.5 tackles for loss, 4.5 sacks, six breakups, a hurry and fumble return for a touchdown in 2017 as a junior.
- Appeared in all 13 games in 2016 and had seven starts, registering 74 tackles, eight tackles for loss and two fumble recoveries. Named to Conference USA All-Freshman team in 2015, tallying 44 tackles and an interception after redshirting in 2014.

# PERSONAL:

Played guarterback and defensive back for Horn Lake, Miss., High School.

					HAF	RRIS	' NF	L TC	TAL	S								
				DEFENS Sks-	SE Tkl/	QB				INT	ERCEP	TIONS	;		FU	MBLES	REC	
Year Team GP-GS	ST	AT	TT	Yds	Ls	Prs	PBU	FF	No	Yds	Avg	Lg	TD	No	Yds	Avg	Lg	TD
2019 Kansas City0-0				RESERVE/I	DNR					RESE	RVE/DN	IR			RE	SERVE/	DNR	
2020 Kansas City 4-2	11	3 –	14	0.0(0)	0(0)	0	1	0	0	0	0.0	0	0	1	0	0.0	0	0
2021 Kansas City7-0	0	0 —	0	0.0(0)	0(0)	0	0	0	0	0	0.0	0	0	0	0	0.0	0	0
2022 Kansas City 17-4	23	18 –	41	1.5(-18)	2(-4)	2	1	0	0	0	0.0	0	0	1	0	0.0	0	0
2023 Kansas City 5-0	0	0 —	0	0.0(0)	0(0)	0	0	0	0	0	0.0	0	0	0	0	0.0	0	0
Totals33-6	34	21 –	55	1.5(-18)	2(-4)	2	2	0	0	0	0.0	0	0	2	0	0.0	0	0
Playoffs																		
2020 Kansas City3-0	0	0 —	0	0.0(0)	0(0)	0	0	0	0	0	0.0	0	0	0	0	0.0	0	0
2022 Kansas City3-0	1	1 –	2	0.0(0)	0(0) 0(0)	0	0	0	0	0	0.0	0	0	0	0	0.0	0	0
2023 Kansas City 1-0	0	0 —	0	0.0(0)	0(0)	0	0	0	0	0	0.0	0	0	0	0	0.0	0	0
Totals7-0	1	1 -	2	0.0(0)	0(0)	0	0	0	0	0	0.0	0	0	0	0	0.0	0	0

**ADDITIONAL STATISTICS** 

Special Teams Tackles - 2021 (1-0-1); 2022 (0-2-2). Totals: 1-2-3.

Playoffs - 2023 (3-0-3)



**PRO:** The Dallas Cowboys signed wide receiver Kelvin Harmon at the beginning of 2024 training camp. Harmon was originally drafted in the sixth round (206th overall) by Washington in the 2019 NFL Draft. After a productive rookie season where he appeared in 16 games and played valuable snaps on both offense and special teams, Harmon suffered an ACL tear prior to the 2020 season and was placed on the Reserve/Non-Football Injury list for the rest of the year. His last NFL action was in 2022 training camp with Washington, and he joins Dallas in 2024 with a chance to compete for a roster spot in a talented wide receivers room. TRANSACTION SUMMARY:

- /28/24: /10/22: Signed with Dallas as a free agent.
- Signed a Futures contract with Washington and waived (8/23).
  - Signed to Washington's practice squad, waived (10/19) and re-signed to Washington's practice squad (10/20).
  - Reinstated from Reserve/NFI and waived (8/15).
- 9/29/21: 2/10/21: 9/5/20: Placed on Reserve/NFI (knee)
- 4⁄/2⁄7/19: Drafted in the sixth round (206th overall) by Washington.

#### 2022 (Washington):

Signed a Futures contract with Washington and was waived during the second cutdown date at training camp.

#### 2021 (Washington):

Began training camp with Washington before being released at the first cutdown date. Spent the rest of the season on Washington's practice squad.

### 2020 (Washington):

Suffered a torn ACL injury while training in June and was placed on Reserve/Non-Football Injury at the start of training camp, where he remained for the season.

# 2019 (Washington):

- As a rookie, appeared in 16 games and tallied 30 receptions for 365 yards while also contributing on special teams.
  - Made his NFL debut at Philadelphia (9/8), catching two passes for 31 yards.
- Had a career day against the N.Y. Jets (11/17), posting 53 receiving yards on a career-best five catches.
- Tallied a career-high 86 receiving yards on seven catches against the N.Y. Giants (12/22). COLLEGE:

- Played three seasons at NC State (2016-18), where he appeared in 38 games and totaled 177 receptions for 2,665 yards and 16 touchdowns
- Posted back-to-back seasons (2017-18) with 1,000 receiving yards.
- As a junior in 2018, recorded 81 receptions for 1,186 yards and seven touchdowns, earning first-team All-ACC honors and was named a Biletnikoff Award candidate.
- In 2017 as a sophomore, once again named a Biletnikoff Award candidate after amassing 1,017 receiving yards on 69 receptions with four touchdowns in 13 games played. Became the first NC State receiver to eclipse 1,000 receiving yards since 2003.
- As a true freshman, led the team in touchdown receptions (five) and was named to the Athlon Sports All-ACC Freshman squad.

- Attended Palmyra, N.J., High School, where he played both wide receiver and safety. In his career, collected 2,764 receiving vards on 165 receptions with 36 touchdowns.
- During his senior year, led the state of New Jersey with 1,111 receiving yards on 66 receptions and 14 touchdowns. Also tallied 38 tackles, 2.0 sacks and an interception at safety.
- Majored in parks, recreation and tourism management at NC State.
- Originally born in Liberia, came to the United States when he was four years old.

				HARN	ION'S NF	L TOTA	LS				
		1		RECEIVI	NG		1		RUSHING		
Year Team	GP-GS	No	Yds	Avg	Long	TD	No	Yds	Avg	Long	TD
2019 Washington		30	365	12.2	30	0	0	0	0.0	õ	0
2020 Washington	0-0		F	RESERVE/NFI	-Knee			RESE	RVE/NFI-Knee		
2021 Washington	0-0		F	PRACTICE SQ	UAD			PRAC	TICE SQUAD		
Totals	16-8	30	365	12.2	30	0	0	0	0.0	0	0



**PRO:** After a slew of injuries to the defensive front, the Dallas Cowboys signed KJ Henry off the Cincinnati Bengals practice squad prior to Week 5 of the 2024 season. Henry, originally a fifth round draft pick (137th overall) by Washington in 2023, comes to Dallas to help provide pass rush depth in the short term absence of key defensive line contributors, but also is a young and intriguing talent to build around for future years. Henry has played in 12 NFL games and started three in just over one year as a professional, tallying 19 tackles, 1.5 sacks, two pressures, two pass deflections and four tackles for loss

### TRANSACTION SUMMARY:

10/1/24: 9/17/24: 8/27/24: 4/29/23: Signed with Dallas.

- Released by Cincinnati and signed to Cincinnati's practice squad (9/20).
- Released and claimed off waivers by Cincinnati (8/28). Drafted in the fifth round (137th overall) by Washington. 2024 (Washington/Cincinnati):

- · Went to training camp with Washington but was released at the end and claimed off waivers by Cincinnati. Appeared in two games with the Bengals before being released and signing with Cincinnati's practice squad.
- Made his Bengals debut in the season opener against New England (9/8), but did not record any stats.
- Played in the game at Kansas City (9/15), seeing snaps on defense and specials teams.

### 2023 (Washington):

- Played in 10 games with three starts, recording 19 tackles, 1.5 sacks, two pressures, two pass deflections and four tackles for loss. ٠
- Made his NFL debut in the season opener against Arizona (9/10), seeing time on defense and special teams, but did not record any stats. Was a healthy inactive from Weeks two through eight, then saw time at New England (11/5) in Week nine.
- Recorded his first career stats and became the third rookie in NFL history to record at least 1.5 sacks, two guarterback hits, one tackle • for loss and two passes defended in a single game against the N.Y. Giants (11/19). Started his first NFL game against Miami (12/3), recording two tackles and a tackle for loss.
- Made a career-best five tackles and a tackle for loss in his second career start at the LA Rams (12/17).
- Started his third game of the year in the regular season finale against Dallas (1/7/24), registering a tackle. **COLLEGE:** ٠

- · Played five seasons at Clemson, appearing in 58 games most all-time for a Clemson defensive lineman with 24 starts and recorded 147 tackles, 28 tackles for loss, 13.5 sacks, 11 pass deflections and four fumble recoveries from 2018-22. Won a national championship with the team in his first collegiate season.
- Voted a team captain by his teammates as a senior in 2022 and earned first-team All-ACC honors from the Associated Press after starting all 14 games and collecting 59 tackles, nine tackles for loss, 3.5 sacks, six passes defended and a team-best 24 pressures. Credited with 28 tackles, 4.5 sacks, a forced fumble and a fumble recovery over 13 games with four starts in 2021, also earning an All-
- ACC Academic Team selection.
- Started six-of-12 games played in 2020, tallying 29 tackles, six tackles for loss, 3.5 sacks, two pass breakups and a fumble recovery. Played in 15 games in 2019 and made 22 tackles to go along with five tackles for loss, 2.0 sacks and a three pass deflections.
- •
- Redshirted his freshman season in 2018 after appearing in four games and was credited with nine tackles, two tackles for loss and a fumble recovery in those four contests.

- Attended West Forsyth High School in Winston-Salem, N.C., where he starred in football and basketball.
- Named as co-recipient of the 2022 Tim Bourret Award, given annually to the player who best represents himself, his teammates and Clemson University in the media.
- Earned his degree in sports communication in only three years and added a master's degree in athletic leadership from Clemson.

						HEN	RY'	S NF	L TC	DTAL	.S								
	DEFENSE INTERCEPTIONS FUMBLES REC Sks- Tkl/ QB																		
Year Team	GP-GS	ST	AT	TT	Yds	Ls	Prs	PBU	FF	No	Yds	Avg	Lg	TD	No	Yds	Avg	Lg	TD
2023 Washington	. 10-3	14	5 –	19	1.5(-5)	4(-16)	2	2	0	0	0	0.0	Õ	0	0	0	0.0	0	0
2024 Cincinnati	2-0	0	0 —	0	0.Ò(O)	`0(0)	0	0	0	0	0	0.0	0	0	0	0	0.0	0	0
Totals	. 12-3	14	5 –	19	1.5(-5)	4(-16)	2	2	0	0	0	0.0	0	0	0	0	0.0	0	0



PRO: The Dallas Cowboys were looking to add depth to the defensive line when they signed Phil Hoskins to the practice squad prior to the 2024 season. Hoskins, originally drafted in the seventh round (232nd overall) by Carolina in the 2021 NFL Draft, has played in 13 career games. He comes to the Cowboys in 2024 looking to contribute as a depth piece at defensive tackle while contributing on special teams. TRANSACTION SUMMARY:

- Signed to Dallas' practice squad.
- /29/24: /27/24: /29/23: /24/23: Released by Arizona.
- Released by Kansas City and signed to Arizona's practice squad (10/3).
- Signed with Kansas City.
- 1/12/23: 10/22/22: Signed to Kansas City's practice squad.
- Released by Carolina and signed to Carolina's practice squad (10/25).
  - Drafted in the seventh round (232nd overall) by Carolina. 2023 (Kansas City/Arizona): /13/21:

- Signed to Kansas City's practice squad in the postseason, later signing with Kansas City as a free agent in the spring.
- Signed to Arizona's practice squad on midway through the season, where he remained for the rest of the season.
  - Saw action in five games and tallied eight tackles for the Cardinals.

### 2022 (Carolina):

Signed to Carolina's practice squad midway through the year and he saw action in five games, accumulating two tackles on the season. 2021 (Carolina):

- As a rookie, appeared in three games and tallied four tackles and 1.0 sack. Made his NFL debut at Miami (11/28), totaling two tackles and 1.0 sack
  - COLLEGE:
- Played three seasons at Kentucky (2017-20), where he appeared in 31 games and totaled 52 tackles, 25 solo tackles, 7.5 tackles for loss, 4.0 sacks, one forced fumble and one interception with the Wildcats.
- Started all 11 games as a redshirt senior, tallying 30 tackles, four tackles for loss, 1.0 sack and his first career interception.
- Missed the 2019 season due to injury.
- Played all 13 games as junior, totaling 20 tackles, 3.5 tackles for loss, one forced fumble and 3.0 sacks.
- Signed with Kentucky in 2017, playing in seven games and tallying two tackles in his first season for the Wildcats.
- Started his collegiate career at Highland Community College in Highland, Kan., accumulating 25 tackles, eight tackles for loss and 4.0 sacks as a freshman in 2016.

- Played at Whitmer High School in Toledo, Ohio, tallying 63 tackles, 8.0 sacks and two forced fumbles in 2014. Named Three Rivers Athletic Conference (TRAC) All-Conference honorable mention as a senior in 2014.
- Majored in community, leadership and development at Kentucky.

					Н	OSK	INS	'NFL	. тс	)TAI	LS								
					DEFENSE Sks-	Tkl/				INT	ERCEP	TIONS	;		FU	MBLES	REC		
Year Team	GP-GS	ST	AT	TT	Yds	Ls	Prs	PBU	FF	No	Yds	Avg	Lg	TD	No	Yds	Avg	Lg	TD
2021 Carolina	3-0	3	1 –	4	1.0(-8)	0(0)	1	0	0	0	0	0.0	Ő	0	0	0	0.0	0	0
2022 Carolina	5-0	1	1 –	2	0.0(0)	0(0)	0	0	0	0	0	0.0	0	0	0	0	0.0	0	0
2023 Arizona	5-1	2	6 —	8	0.0(0)	0(0)	0	0	0	0	0	0.0	0	0	0	0	0.0	0	0
Totals	13-1	6	8 -	14	1.0(-8)	0(0)	1	0	0	0	0	0.0	0	0	0	0	0.0	0	0



PRO: The Dallas Cowboys were looking to strengthen the defensive line when they signed 15-year NFL veteran Linval Joseph at the conclusion of training camp. Joseph, a former 2010 NFL Draft second round pick (46th overall), joins the Cowboys after spending the 2023 season with Buffalo where he appeared in seven games, notching seven tackles, 1.0 sacks, one quarterback pressure and one tackle for loss. Throughout his time in the NFL, Joseph has played for five different teams where he collected a Super Bowl title (XLVI) as well as two Pro Bowl selections. He has played in 186 games with 170 starts to accumulate 816 tackles, 26.5 sacks, six passes defended, 181 quarterback pressures, 57 tackles for loss, eight forced fumbles and six fumble recoveries.

#### 8/27/24: Signed with Dallas.

## TRANSACTION SUMMARY:

- 11/2/23: 11/16/22: Signed a one-year contract with Buffalo.
- Signed a one-year deal with Philadelphia.
- 3/13/20: Released by Minnesota and signed a two year contract with the LA Chargers (3/18).
- 8/5/17: 3/12/14: Signed a four-year extension with Minnesota.
- Signed a five-year contract with Minnesota.
- Drafted by the New York Giants in the second round (46th overall). 2024 (Dallas): /31/10:
- Signed with the Cowboys at the conclusion of training camp

# 2023 (Buffalo):

- Signed a one year deal with Buffalo in Week 9 of the regular season where he appeared in seven games, notching 12 tackles, 1.0 sacks, one quarterback pressure and a tackle for loss.
- Appeared in his first game a Bill at Cincinnati (11/5), three days after signing to the roster, and registered two tackles.
- Posted three tackles and a quarterback pressure at LA Chargers (12/23). 2022 (Philadelphia):

- Signed a one year deal with Philadelphia in Week 11 of the regular season.
- Started in all eight of the final games as an Eagle where he tallied 20 tackles, 0.5 sacks and one quarterback pressure.
- Appeared in his first game four days after joining Philadelphia, where he registered four tackles, 0.5 sack and a quarterback pressure at Indiana (11/20).
- Posted five tackles, a season high, at Dallas (12/24).

## 2021 (LA Chargers):

- Accumulated 12 starts in 14 games in his final season in Los Angeles where he tallied 57 tackles, 1.0 sacks, two quarterback pressures and three tackles for loss.
- Registered eight tackles, his second-highest of the season, at Kansas City (9/26).
- Tallied four tackles, 1.0 sacks for ten yards, a quarterback pressure and one tackle for loss at Baltimore (10/17).
- Recorded a season-high nine tackles at Philadelphia (11/7

- Quickly became a defensive leader and force in the interior of the Bolts' defensive front where he started all 16 games to total 62 tackles (his most since 2017), two quarterback pressures and three tackles for loss.
- Led all Chargers defensive linemen with his 62 tackles to help bolster the Bolts' defense to finish top-10 in total defense.
- Recorded five tackles while knocking down Tom Brady for his first QB hit of the season at Tampa Bay (10/4).
- Played in his 150th career game where he recorded four tackles at Miami (11/15). Tallied a season-high seven tackles against New England (12/6) and matching that mark three weeks later against Denver (12/27).

- **2019 (Minnesota):** Registered 44 tackles, 3.0 sacks, six tackles for loss and a forced fumble in the 13 games he played in his final season as a Viking.
  - Posted four tackles, two tackles for loss, and an eight yard sack against Atlanta (9/8).
- Recorded his second sack in as many weeks while finishing with six tackles and two tackles for loss at Green Bay (9/15). Tallied three tackles and his third sack of the season against Washington (10/24).

#### 2018 (Minnesota):

- Started all 15 games that he appeared in to finish the season with 77 tackles, five tackles for loss, 1.0 sacks, one forced fumble, one fumble recovery and a touchdown.
- Recorded seven tackles and a crucial forced fumble on a goal-line stand against San Francisco (9/9).
- Scored his first career touchdown when he recovered a Carson Wentz fumble and returned it for 64 yards to score against Philadelphia (10/7) while also registering five tackles, his first sack of the season and a quarterback pressure. Joseph's touchdown was the third-longest fumble recovery touchdown by a defensive line in Vikings history
- In his 125th career game, led the team with 10 tackles at Seattle (12/10) which topped a season high set the week before.
- 2017 (Minnesota): Set a career high with 58 solo tackles while starting all 16 games for the number one ranked scoring and yardage defense in the NFL while also earning his second Pro Bowl nod.
- Posted three tackles and two quarterback pressures against Tampa (9/24) in his 100th career game.
- Led the team with 11 tackles and notched his first sack of the season along with a quarterback pressure against Detroit (10/1).
- Started his 100th career NFL game while posting four tackles against the LA Rams (11/19)
- Tallied a team high 10 tackles and 1.0 sacks, a tackle for loss and two guarterback pressures at Carolina (12/10).
- Led the defensive line with nine tackles, four quarterback pressures and one tackle for loss against New Orleans in the Divisional Round Playoff win (1/14/18).

### 2016 (Minnesota):

- Earned his first career Pro Bowl bid and became the first Vikings defensive tackle to record 100 tackles in a season since Henry Thomas (100) in 1991.
- Accumulated 100 tackles, seven tackles for loss, 4.0 sacks, 36 quarterback pressures and three forced fumbles for the NFL's thirdranked defense (314.9 yards-per-game).
- Notched eight tackles, 1.0 sack, a career-high tying three tackles for loss and five quarterback pressures against Green Bay (9/18).

### Linval Joseph, cont.

- Registered five tackles, one quarterback pressure and a blocked field goal at Jacksonville (12/11).
- Totaled a career-high 15 tackles against Indianapolis (12/18).
- Recorded seven tackles, one tackle for loss, 1.0 sacks, two quarterback pressures and one forced fumble that was returned 20 yards for a touchdown by teammate, Everson Griffen against Chicago (1/1/17). 2015 (Minnesota):
- Played a big role a Minnesota defense ranked fifth amongst NFL scoring defenses that allowed 18.9 points per-game and ranked 13th in total defense.
- Notched 12 starts in 12 games to tally 71 tackles, 0.5 sack, two passes defended, eight tackles for loss, 26 quarterback pressures and one forced fumble.
- Named NFC Defensive Player of the Week for his performance against St. Louis (11/8) for the first time in his career. Collected a pair of nine tackle games at Oakland (11/15) and against Green Bay (11/22). 2014 (Minnesota):

- Started all 16 games in his first season as a Viking where he finished second along the defensive line with 73 tackles while also tallying ٠ 3.0 sacks, one pass breakup, seven tackles for loss and 27 quarterback pressures. In his Vikings debut against St. Louis (9/7), he posted sic tackles, 1.0 sacks and four quarterback pressures.
- Helped Minnesota's defense become the most improved in 2014, allowing 7.1 fewer offensive points per game than in 2013.

### 2013 (NY Giants):

- Started 15 games in his final season as a Giant where he tallied 75 tackles, 3.0 sacks, one forced fumble and a fumble recovery.
- Notched a career-high 10 tackies at Oaroning (2.2.)
   Posted seven tackles and 1.0 sacks against Seattle (12/15).
   2012 (NY Giants):

- Started all 16 games to finish fifth on the team with 72 tackles as well as gaining 4.0 sacks, one forced fumble and two fumble recoveries.
- Posted a career best 2.0 sacks at Dallas (10/28).

## 2011 (NY Giants):

- Transitioned into a starting role in season two, clocking 15 starts across 16 games to accumulate 49 tackles, 2.0 sacks and thre pass breakups.
- Claimed first career seack against Miami (10/30).
- Notched a career high nine tackles against Green Bay (12/4).
- Opened all four playoff games in route to the Super Bowl XLVI title where he tallied three tackles in each of the first three contests. 2010 (NY Giants): ٠
- Saw action in six games as a rookie, making his NFL debut against Chicago (10/3).
- Had a season-best five stops at Green Bay (12/26).

### COLLEGE:

IOCEDUR NEL TOTAL C

- Started 27 of his 41 career games at ECU, opening nine at nose tackles and 18 at defensive end.
- Earned First-Team All-Conference USA as a senior and Honorable Mention All-Conference USA as a junior.

- Twice named Class AAA All-State and lettered four times in football.
- Earned state title in weightlifting as a junior.
- Competed in shot put and discus as a team advanced to state meet.
- Holds the school record in the shot put and discus.
- Born in the U.S. Virgin Islands and moved with his family to Florida when he was 10 years old.
- · He has two daughters, Elani and Lilah.

		JOSEPH'S NFL T	UTALS	
	DEFENS		INTERCEPTIONS	FUMBLES REC
Year Team         GP-GS           2010 NY Giants         6-0           2011 NY Giants         16-15           2012 NY Giants         16-16           2013 NY Giants         15-15           2014 Minnesota         16-16           2015 Minnesota         16-16           2017 Minnesota         16-16           2017 Minnesota         16-16           2018 Minnesota         15-15           2019 Minnesota         13-13           2020 LA Chargers         16-16           2021 LA Chargers         14-12           2022 Philadelphia         8-8	$\begin{array}{c ccccccccccccccccccccccccccccccccccc$	Tkl/         QB           Ls         Prs         PBU         FF $1()$ 0         0         0 $4()$ 5         4         0 $5()$ 7         0         1 $8()$ 27         1         0 $7()$ 26         1         1 $5()$ 36         0         3 $5()$ 38         0         0 $4()$ 22         0         1 $6()$ 6         0         1 $3()$ 2         0         0 $3()$ 2         0         0 $3()$ 2         0         0 $3()$ 2         0         0 $0(0)$ 1         0         0	No         Yds         Avg         Lg         TD           0         0         0.0         0         0           0         0         0.0         0         0           0         0         0.0         0         0           0         0         0.0         0         0           0         0         0.0         0         0           0         0         0.0         0         0           0         0         0.0         0         0           0         0         0.0         0         0           0         0         0.0         0         0           0         0         0.0         0         0           0         0         0.0         0         0           0         0         0.0         0         0           0         0         0.0         0         0           0         0         0.0         0         0	No         Yds         Avg         Lg         TD           0         0         0.0         0         0           0         0         0.0         0         0           0         0         0.0         0         0           0         0         0.0         0         0           2         16         8.0         16         0           1         0         0.0         0         0           0         0         0.0         0         0           0         0         0.0         0         0           1         0         0.0         0         0           1         0         0.0         0         0           1         0         0.0         0         0           1         64         64.0         64         0           0         0         0.0         0         0           0         0         0.0         0         0
2023 Buffalo 7-0	7 5 – 12 1.0(3.0)	1() 1 0 0	0 0 0.0 0 0 0 0 0.0 0 0	0 0 0.0 0 0 5 80 16.0 64 0
Totals         186-170           Playoffs         2011 NY Giants         4-4           2015 Minnesota         1-1         2017 Minnesota         2-2           2019 Minnesota         2-2         2022 Philadelphia         3-3           2023 Buffalo         2-0         Totals         14-12	<b>476 340 - 816 26.5(-184.0)</b> 5 5 - 10 0.0(0) 2 1 - 3 0.0(0) 6 3 - 9 0.0(0) 5 5 - 10 0.0(0) 0 1 - 1 0.0(0) 0 3 - 3 0.0(0) <b>18 18 - 36 0.0(0)</b>	57()         181         6         8           0(0)         2         1         0           0(0)         0         0         0           2(3)         1         0         0           0(0)         0         0         0           0(0)         0         0         0           0(0)         0         0         0           0(0)         0         0         0           0(0)         0         0         0           2(3)         3         1         0	0         0         0.0         0         0           0         0         0.0         0         0           0         0         0.0         0         0           0         0         0.0         0         0           0         0         0.0         0         0           0         0         0.0         0         0           0         0         0.0         0         0           0         0         0.0         0         0           0         0         0.0         0         0           0         0         0.0         0         0	5         80         16.0         64         0           0         0         0.0         0         0           0         0         0.0         0         0           0         0         0.0         0         0           0         0         0.0         0         0           0         0         0.0         0         0           1         0         0.0         0         0           1         0         0.0         0         0



PRO: The Dallas Cowboys signed Carl Lawson toward the end of training camp, adding a veteran pass rusher who has 119 tackles and 27.0 career sacks. Lawson burst onto the scene as a rookie after the Cincinati Bengals selected him in the fourth round (116th overall) of the 2017 NFL Draft. While playing under then Bengals Defensive Coordinator Paul Guenther, Lawson led all NFL rookies with 8.5 sacks. After four total years at Cincinnati, Lawson signed a three-year contract with the N.Y. Jets as an unrestricted free agent, where injuries limited playing time in two of the three seasons he resided in New York. In every season in which Lawson has played at least eight games, he has recorded 5.0-or-more sacks, and he will add talent and experience to a young Cowboys edge group in 2024.

8/15/24: Signed with Dallas

# TRANSACTION SUMMARY:

- Placed on Reserve/Injured with an Achilles' tendon injury.
- 8/19/21: 3/17/21: Signed a three-year contract with the N.Y. Jets through 2023.
- Placed on Reserve/Injured with a Knee injury. Drafted in the fourth round (116th overall) by Cincinnati. 2023 (N.Y. Jets): 11/5/18: 5/7/17:

- After missing most of the preseason and training camp due to a back injury, played in six games and was inactive for the other 11 contests.
- Tallied five tackles in his final season with the N.Y. Jets.

## 2022 (N.Y. Jets):

- Started all 17 games as part of a defense that finished fourth in total defense (311.1 yards-per-game) and part of a pass rush that produced a 30.6% pressure rate, seventh in the NFL.
- Finished second on the team with 51 quarterback pressures, along with 33 tackles, 7.0 sacks, a single-season career-high nine tackles for loss, one forced fumble and a fumble recovery.
- Recorded a sack in back-to-back games at Pittsburgh (10/2) and against Miami (10/9).
- Had a career-high seven quarterback hits against Miami (10/9).
- Notched a season-high four tackles, a sack and two tackles for loss at Seattle (1/1/23). 2021 (N.Y. Jets):
- Missed the season after being placed on Reserve/Injured during training camp with an Achilles' injury. 2020 (Cincinnati):

- Appeared in all 16 games, with 11 starts, and registered a career-best 36 tackles and two forced fumbles to go with 5.5 sacks and 32 quarterback hits, the second-most in the league.
- In the season-opener against the LA Chargers (9/13), finished with four tackles and a sack.
- Recorded his only multi-sack game of the season with 2.0 sacks, eight tackles and a forced fumble at Philadelphia (9/27). Against Pittsburgh (12/21), tallied two tackles, a sack and tied a season-high six quarterback hits.

## 2019 (Cincinnati):

- Played in 12 games with two starts and registered 23 tackles, 5.0 sacks and 22 quarterback hits. Appeared in the first two games of the season but missed Weeks 3-4 due to a hamstring injury.
- Made his first start of the season at Baltimore (10/13) where he accumulated three tackles and a sack.
- Tallied a season-high five tackles, a sack and two quarterback hits at Cleveland (12/8).
- Had 2.0 sacks with four quarterback hits against Cleveland (12/29) 2018 (Cincinnati):

Limited to seven games before being placed on Reserve/Injured due to a torn ACL in Week 8. In those seven games, had six tackles, a sack and eight quarterback hits.

### 2017 (Cincinnati):

- Played in all 16 games and led all NFL rookies with 8.5 sacks (single-season career-high) and 21 quarterback hits.
- Became the first player drafted in the fourth round-or-later to lead all rookies in sacks since 2006 (Mark Anderson, Chicago).
- In his third career game, recorded a career-high 2.5 sacks, a season-high four tackles, three quarterback hits and two tackles for loss at Green Bay (9/24).
- Made his first career start in Week 4 at Cleveland (10/1).
- Notched his second career multi-sack game with 1.5 sacks against Cleveland (11/26).

## COLLEGE:

- Played in 33 career games, with 20 starts, in four years at Auburn (2013-16), totaling 67 tackles, 24 tackles for loss and 14.0 sacks. Was a two-time team captain (2015 and 2016). As a junior in 2016, started all 13 games and notched 30 tackles, 13 tackles for loss and 9.0 sacks en route to first-team All-SEC honors.
- In 2015 had a sack, two tackles for loss and four tackles in the season opener against Louisville, but a hip injury caused him to miss the next six games and limited him the rest of the season.
- Redshirted in 2014 after missing the season with a torn ACL.
- As a true freshman, played in all 14 games for an Auburn team that won the SEC and played in the National Championship against Florida State. Finished his freshman campaign with 20 tackles, 4.0 sacks, seven tackles for loss and two forced fumbles.

- Attended Milton High School in Alpharetta, Ga., where he was considered one of the top high school prospects in the country.
- Recorded 78 tackles as a senior, including 44 tackles for loss and 27.0 sacks.
- Played in the 2013 Under Armour All-America Game.
- Also participated in wrestling and track at Milton High School.
- Majored in communications at Auburn.

### Carl Lawson, cont.

				LAWS	ON'S	S NF	LT	ΟΤΑ	LS								
			DEFENS Sks-	SE Tkl/	QB				INT	ERCEP	TIONS	;		FU	MBLES	REC	
Year Team GP-GS	ST	AT TT	Yds	Ls	Prs	PBU	FF	No	Yds	Avg	Lg	TD	No	Yds	Avg	Lg	TD
2017 Cincinnati16-1	10	6 – 16	8.5(-57)	8(-43)	21	0	0	0	0	0.0	ŏ	0	0	0	0.0	Ő	0
2018 Cincinnati7-0	4	2 - 6	1.Ò(-7)	<b>`</b> 0(0)	8	0	0	0	0	0.0	0	0	0	0	0.0	0	0
2019 Cincinnati12-2	17	6 - 23	5.0(-36)	6(-À0)	22	0	0	0	0	0.0	0	0	0	0	0.0	0	0
2020 Cincinnati16-11	18	18 – 36	5.5(-31)	4(-19)	32	0	2	0	0	0.0	0	0	0	0	0.0	0	0
2021 N.Y. Jets0-0		RES	erve/injuŕe	ED-Achillé	s				RESE	RVE/IN	JURE	)		RESE	RVE/IN	IURED	
2022 N.Y. Jets17-17	18	15 – 33	7.0(-43)	9(-48)	24	0	1	0	0	0.0	0	0	1	0	0.0	0	0
2023 N.Y. Jets6-0	2	3 - 5	0.Ò(O)	Ò(0)	0	0	0	0	0	0.0	0	0	0	0	0.0	0	0
Totals74-31	69	50 - 119	27.0(-174)	27(-150)	107	0	3	0	0	0.0	0	0	1	0	0.0	0	0

AMANI ORUWARIYE (oh-rue-WARR-ee-A) 27 • Cornerback 6-2 · 202 · 2/9/96 Penn State • FA-'24 NFL: 5th Year • Cowboys: 1st Year Games/Starts: 2023-0/0; Career-53/36 Postseason: 2023-0/0; Career-0/0

**PRO:** The Dallas Cowboys added cornerback Amani Oruwariye to fill out their practice squad with a veteran defender who can help at multiple positions in the secondary. Oruwariye was originally a fifth round (146th overall) draft pick by Detroit in the 2019 NFL Draft and played in 53 games with 36 starts across four seasons with the Lions, accumulating 171 tackles, nine interceptions, 24 pass breakups and four tackles for loss. He spent 2023 on the practice squad of the N.Y. Giants and Jacksonville, but did not appear in any games. **TRANSACTION SUMMARY:** 

# Released by Jacksonville and signed to Dallas' practice squad (8/29).

- Signed a Futures contract with Jacksonville.
- Released by New York and signed with Jacksonville's practice squad (10/16).

Released and signed to the N.Y. Giants practice squad (8/30).

8/27/24: 1/9/24: 10/10/23: 8/29/23: 3/23/23: Signed a one-year deal with the N.Y. Giants.

Drafted in the fifth round (146th overall) by Detroit. 2023 (N.Y. Giants/Jacksonville): 4/27/19:

- Signed with the N.Y. Giants as an unrestricted free agent but was released after training camp and signed to the Giants practice squad.
- Released by the Giants midway through the year and signed to Jacksonville's practice squad.
- Did not see any game action for either the N.Y. Giants or Jacksonville.

# 2022 (Detroit):

- Appeared in 14 games with five starts, tallying 43 tackles, three breakups a tackle for loss and a fumble recovery.
- Started the season opener against Philadelphia (9/11), making four tackles and a pass breakup. Made nine tackles and a tackle for loss at Minnesota (9/25), then had five tackles in back-to-back weeks against Seattle (10/2) and at Dallas (10/23), adding a fumble recovery against the Cowboy

### 2021 (Detroit):

- Started all 14 games played and produced a career-high six interceptions the third-most in the NFL and finished as one-of-three players to log at least 50 tackles, 10 pass defenses and six interceptions on the season.
  Totaled 57 tackles, two tackles for loss, six picks, 11 pass breakups and a fumble recovery.
  Recorded his first interception of the year against Baltimore (9/26), then added another the next week at Chicago (10/3).

- Made a season-best nine tackles with a tackle for loss at Minnesota (10/10).
- Picked off a pass against Cincinnati (10/17). Finished the year with interceptions in three of his last five games at Cleveland (11/21), against Chicago (11/25) and against Arizona (12/19) - before a thumb injury landed him on Reserve/Injured and ended his season prematurely.

## 2020 (Detroit):

- Started 15-of-16 games played and posted 53 tackles, seven pass breakups and one interception.
- Added pass breakups in three-consecutive games, logging two at Arizona (9/27), one against New Orleans (10/4) and two at Jacksonville (10/18).

- Made his lone interception of the season at Carolina (11/22) to go along with a season-high five tackles. 2019 (Detroit):
  Finished his rookie year starting two-of-nine games played with 18 tackles, two interceptions, and three pass defenses as part of a defense that had the third-most passes defensed (42) by cornerbacks in the NFL.
- Made his NFL debut against Kansas City (9/29) but did not record any stats. Registered his first career interception at Washington (11/24) to go along with his first two pass breakups.
- Started his first career game against Chicago (11/28) and added six tackles and a takedown on special teams. Finished the year with four tackles and an interception against Green Bay (12/29). **COLLEGE:**
- Played 48 games with 13 starts at Penn State, totaling 106 tackles, two tackles for loss, 30 pass breakups and eight interceptions in his ٠ career.
- Started all 13 games as a senior in 2018 and earned first-team All-Big Ten honors, finishing with 51 tackles, two tackles for loss a forced fumble, 15 pass breakups and three interceptions. Played in 11 games in 2017 and added 28 tackles, 12 breakups and a career-best four interceptions. Saw time in 11 games in 2016 and tallied 22 tackles with two passes defensed and a pick-six interception.

- Played in all 13 games as a freshman in 2015, adding five tackles and a pass breakup.

### Amani Oruwariye, cont. PERSONAL:

- A three-year letterman at Gaither High School in Tampa, Fla., recorded 47 tackles, two tackles for loss, four interceptions and nine pass breakups as a senior to earn first-team all-district honors. Also blocked four kicks as a senior.
- As a junior, totaled 43 tackles, three interceptions and three blocked kicks to help Gaither win the 2012 Class 7-A District Championship. Earned his degree in telecommunications from Penn State.

				0	RUW	٩RI	Έ'S	NFL	TO	<b>FALS</b>								
				DEFEN						INT	TERCEP	TIONS	;		FU	MBLES	REC	
Year Team GP-GS	ST	AT	TT	Sks- Yds	Tkl/ Ls	QB Prs	PBU	FF	No	Yds	Avg	Lg	TD	No	Yds	Avg	Lg	TD
2019 Detroit 9-2	17	1 –	18	0.0(0)	0(0)	0	3	0	2	0	0.0	Ō	0	0	0	0.0	0	0
2020 Detroit 16-15	45	8 –	53	0.0(0)	1(-6)	0	7	0	1	0	0.0	0	0	0	0	0.0	0	0
2021 Detroit 14-14	44	13 –	57	0.0(0)	2(-4)	0	11	0	6	73	12.2	50	0	1	0	0.0	0	0
2022 Detroit 14-5	35	8 –	43	0.0(0)	1(-1)	0	3	0	0	0	0.0	0	0	1	0	0.0	0	0
2023 N.Y. Giants				PRACTIC	CE SQÚA	AD .				PR	ACTICE	SQUA	D		PR/	CTICE S	SQUAD	
Jacksonville				PRACTIC	E SQUA	٩D				PR	ACTICE	SQUA	D		PRA	CTICE S	SQUAD	
Totals53-36	141	30 –	171	0.0(0)	4(-11)	0	24	0	9	73	8.1	50	0	2	0	0.0	0	0

ADDITIONAL STATISTICS

Special Teams Tackles - 2019 (1-0-1); 2022 (1-0-1). Totals: 2-0-2.



PRO: Toward the end of training camp, the Dallas Cowboys facilitated a trade with division rival New York Giants to land a veteran defensive tackle in Jordan Phillips. Phillips, a seasoned NFL vet, comes to Dallas having accumulated 120 games played with 62 starts. He has racked up 120 tackles, 24.0 sacks, one interception, 24 pass breakups, 51 quarterback pressures, 36 tackles for loss, three forced fumbles and two fumble recoveries. Phillips, a known run-stopper around the league, will add experience and depth to a relatively young group on the defensive interior.

### TRANSACTION SUMMARY:

- 8/15/24 4/11/24: 12/21/23: Traded to Dallas from the N.Y. Giants for draft pick compensation.
- Signed a one-year contract with the New York Giants.
- Placed on Reserve/Injured with a wrist injury.
- 4/6/23: 3/16/22: 9/2/21: Signed a one-year contract with Buffalo.
- Released by Arizona and signed with Buffalo (3/17)
- Placed on Reserve/Injured with a back injury and activated (10/16).
- 12/19/20: 11/19/20: 3/18/20: Placed on Reserve/Injured with a hamstring injury.
- Placed on Reserve/Injured with a hamstring injury and activated (12/12).
- Signed a three-year contract with Arizona.
- Signed a one-year contract with Buffalo.
- 3/5/19: 10/2/18: 5/7/15: Waived by Miami and claimed off waivers by Buffalo (10/3). Drafted in the second round (52nd overall) by Miami.

### 2023 (Buffalo):

- · Played in 14 games with nine starts before he suffered a wrist injury in Week 15 against Dallas (12/17) and was placed on Reserve/ Injured for the remainder of the season.
- Finished his campaign with 15 tackles, 2.5 sacks, two tackles for loss and a career-best five pass breakups.
- Had a season-high three tackles and a sack at the N.Y. Jets (9/11) in the season opener on Monday Night Football.
- Tallied a sack and a tackle against Dallas (12/17).

### 2022 (Buffalo):

- Appeared in 12 games with one start for the Bills, tallying 20 tackles and 1.5 sacks. .
- Inactive for Weeks 3-4 with a hamstring injury.
- Notched 1.5 sacks as part of a career-high tying four tackles at the LA Rams (9/8).
- Had a solo tackle in the postseason game against Cincinnati (1/22/23).

## 2021 (Arizona):

- Started off his final season with the Cardinals on Reserve/Injured with a back injury and missed the first five games.
- Played in nine games with eight starts and contributed 22 tackles, 3.0 sacks, three tackles for loss and two pass breakups.
- Posted a career-high five tackles, including a sack, against the LA Rams (12/12).
- Placed on Reserve/Injured with a hamstring injury and missed the final two regular season games and the playoffs. 2020 (Arizona):

- Started all nine games he played, collecting 11 tackles, one tackle for loss, 2.0 sacks, two forced fumbles and a fumble recovery. Inactive with a hamstring injury at Buffalo (11/15) and placed on Reserve/Injured (hamstring) the next week. Played one game at the N.Y. Giants (12/13) before returning to Reserve/Injured on Dec. 19.
- Against Washington (9/20) strip-sacked Dwayne Haskins Jr. and added a tackle.
- Sacked Matthew Stafford for a 10-yard loss while adding two tackles against Detroit (9/27)
- Recorded two tackles, two guarterback hits, forced and recovered a fumble at Dallas (10/19) just two days after his father's funeral. Marked the first time in his career that he had a forced fumble and recovery in the same game.

### 2019 (Buffalo):

- Played in all 16 games with nine starts, posting career-high totals of 31 tackles, 9.5 sacks, 16 quarterback hits and 13 tackles for loss.
- Phillips' 9.5 sacks ranked second among defensive tackles, trailing only Aaron Donald (12.5).
  Notched a career-high 3.0 sacks at Tennessee (10/16) and recorded 2.0 sacks at Pittsburgh (12/15).
- Notched a career-nigh 3.0 sacks at rennessee (10/16) and recorded 2.0 sacks at Pittsburgh (12/1)
   Started the Bills playoff game at Houston (1/4/20), posting one quarterback pressure.

### 2018 (Miami/Buffalo):

- Appeared in four games where he logged three tackles, one sack, one pass defended and three quarterback pressures for Miami before being waived (10/2) then picked up by Buffalo (10/3).
- Saw action in 12 games for the Bills where he tallied 12 tackles, three passes defended and one fumble recovery. 2017 (Miami):
- Appeared in 13 games, making 11 starts to accumulate 16 tackles, 2.0 sacks and three passes defended.
- Recorded two tackles, a sack and one pass defended against Denver (12/3).
- Notched one tackle and a sack against New England (12/11).

### 2016 (Miami):

- Played in all 16 games, making 11 starts, and tallied 23 tackles, a half sack, one interception, three pass breakups and one blocked PAT.
- Logged four tackles, a half sack, and forced a fumble at Seattle (9/11).
- Made one tackle, one pass defended, tallied his first career interception and returned it for 17 yards against the N.Y. Jets (11/6).
- Recorded one pass defended and blocked a PAT that was returned for a defensive two-point conversion against Arizona (12/11).
  - 2015 (Miami):
- Appeared in 15 games as a rookie, clocking four starts, and logged 19 tackles, 2.0 sacks and four passes defensed.
- Made his NFL debut at Washington (9/13), where he made one tackle and notched his first career sack.
- Tallied two tackles and two tipped passes against Dallas (11/22).
- Accumulated four tackles and tipped a pass that resulted in an interception by teammate Reshad Jones against Baltimore (12/6).

#### COLLEGE:

- Three-year letterman at Oklahoma, where he played in 28 games with 17 starts and totaled 57 tackles, 2.0 sacks, two passes defensed, and one fumble recovery.
- As a junior in his final season in 2014, started all 13 games and earned second-team All-Big 12 honors after totaling 38 tackles, 2.0 sacks, and one fumble recovery in 13 games.
- In his sophomore season, started four games and collected seven tackles, 1.5 sacks, and one pass defensed before a back injury ended his season.
- Redshirted as a true freshman in 2011.

- Earned All-American honors in football and all-state recognition in basketball and baseball at Circle High School in Towanda, Kansas.
  As a senior in 2010, earned all-state honors with 68 tackles, 8.5 sacks, one interception, and two fumble recoveries while also adding
- 17 receptions for 40 yards and four touchdowns, blocked two kicks, and had a 36.9-yard gross punting average.
- Picked up photography after his son, Malik, was born.
- Majored in criminology at Oklahoma.

					PHILI		S' NF	L TC	DTA	LS								
				DEFEN						IN	<b>TERCEP</b>	TIONS			FU	MBLES	REC	
				Sks-	Tkl/	QB												
Year Team GP-GS	ST	AT	TT	Yds	Ls	Prs	PBU	FF	No	Yds	Avg	Lg	TD	No	Yds	Avg	Lg	TD
2015 Miami15-4	14	5 –	19	2.0(-14)	2(-14)	5	1	0	0	0	0.0	0	0	0	0	0.0	0	0
2016 Miami16-11	13	10 -	23	0.5(0)	5(-11)	3	5	0	1	17	17.0	17	0	0	0	0.0	0	0
2017 Miami13-11	10	6 –	16	2.0(-22)	4-(27)	6	3	0	0	0	0.0	0	0	0	0	0.0	0	0
2018 Miami4-0	3	2 -	5	1.0(-5)	1(-5)	3	5	0	0	0	0.0	0	0	0	Ô	0.0	Ó	0
Buffalo 12-0	12	7 -	19	0.0(0)	2(-5)	Õ	5	õ	Õ	õ	0.0	õ	õ	1	Õ	0.0	õ	õ
2019 Buffalo	25	6 –	31	9.5(-71)	13(-72)	16	1	1	Ő	õ	0.0	Õ	õ	Ó	õ	0.0	ŏ	õ
2020 Arizona	10	1_	11	2.0(-13)	1(-10)	3	1	2	l õ	õ	0.0	õ	ň	1	õ	0.0	õ	Õ
2021 Arizona	14	8	22	3.0(-20)	3(-20)	1	1	0	l ñ	ñ	0.0	õ	ň	6	ñ	0.0	ŏ	õ
2021 Ali201a	9	11	20	1.5(-15)	3(-20)	6	1	0		0	0.0	Ő	0	0	0	0.0	Ő	0
	10	5	15			5	0	0		0	0.0	0	0	0	0	0.0	0	0
2023 Buffalo14-9		5 -		2.5(-24)	2(-21)		0	0	0	0		<u> </u>	0	0	0		<u> </u>	0
Totals120-62	120	61 –	181	24.0(-183)	36(-198)	51	17	3	1	17	17.0	17	0	2	0	0.0	0	0
Playoffs																		
2016 Miami1-1	2	1_	З	0.0(0)	2(-4)	0	٥	0	0	0	0.0	0	0	0	0	0.0	0	0
2019 Buffalo1-1	2	0	ň	0.0(0)	0(0)	1	ň	0	l õ	0	0.0	Ő	ñ	0 0	0	0.0	0	0
	0	0 -	DEC	ERVE/INJUR		tring	0	0	0	DECEI	RVE/INJI	•	0	0		SERVE/		= 0
2021 Arizona0-0	4	0	REOL			sung	0	0	0	RESER			0	0				
2022 Buffalo1-0	I	0 –		0.0(0)	0(0)	0	0	U	0		0.0		0	0	0	0.0		
2023 Buffalo0-0			RE	SERVE/INJU		SI				RESE	RVE/INJ	JKED			RE	SERVE/	INJURI	=D
Totals3-2	3	1 –	4	0.0(0)	2(-4)	1	0	0	0	0	0.0	0	0	0	0	0.0	0	0



**PRO:** Midway through training camp in 2024, the Dallas Cowboys signed seasoned NFL veteran Nick Vigil to a one-year deal. Vigil, a former 2016 third round pick by Cincinnati, hails to Dallas from Minnesota. He boasts 253 career tackles, 5.0 sacks, three interceptions, 17 pass breakups, 10 pressures, two forced fumbles and five fumble recoveries across 97 games, clocking 53 starts. Last season with Minnesota, Vigil spent time on both the Vikings practice squad and active roster where he appeared in eight games. Vigil provides seasoned experience to a young linebacker room.

### TRANSACTION SUMMARY:

- 8/7/24: Signed with Dallas.
  12/29/23: Signed to Minnesota's practice squad (12/29).
  8/31/23: Signed to Minnesota's practice squad and wai Signed a one-year deal with the N.Y. Jets and
- Signed to Minnesota's practice squad and waived (12/23)
- Signed a one-year deal with the N.Y. Jets and released (8/28).
- Placed on Reserve/Injured with a hamstring injury.
- 10/8/22: 3/22/22: Signed a one-year contract with Arizona.
- 4/6/21: Signed a one-year contract with Minnesota.

- 4/6/21: Signed a one-year contract with the LA One gottal
  3/24/20: Signed a one-year contract with the back injury.
  12/22/17: Placed on Reserve/Injured with a back injury.
  5/10/16: Drafted in the third round (87th overall) by Cincinnati.
  2023 (N.Y. Jets/Minnesota): Signed with the N.Y. Jets midway through training camp, but was released at the roster cutdown date (8/28).
- Signed with Minnesota's practice squad and played in eight games, contributing two special teams tackles. ٠
- Made his season debut at Green Bay (10/29) after being elevated from the practice squad and recorded his first stat of the year with an assisted tackle on special teams.

### 2022 (Arizona):

 Appeared in four games with two starts, posting 13 tackles, one pass breakup and one tackle for loss before going on Reserved/Injured with a hamstring injury.

#### 2021 (Minnesota):

- Appeared in 16 games with 12 starts to accumulate 83 tackles, a sack, three quarterback pressures and one pick-six.
- Intercepted Kyler Murray for his first career touchdown at Arizona (9/19).
- Played every defensive snap and recorded 15 tackles, the second-most of his career, at Detroit (12/5). 2020 (LA Chargers):

- Appeared in 15 games, including two starts, to record 42 tackles, 2.0 sacks, one pass breakup, one forced fumble and two fumble recoveries.
- Had a career-high 2.0 sacks at Las Vegas (12/17) and again against Denver (12/27)
- Notched a season-best nine tackles in a pair of games against New England (12/6) and at Las Vegas (12/17).
- Recorded a fumble recovery at Miami (11/15) and returned it for 44 yards, his second fumble recovery of the season and fourth over the past two seasons.

### 2019 (Cincinnati):

- Started all 16 games, finishing with 111 tackles, a half-sack, three tackles for loss, one interception, five pass breakups, one forced fumble and two fumble recoveries.
- Kicked off a three-game stretch with 10-plus tackles, totaling 11 stops at Pittsburgh (9/30), and finished with 13 tackles each against Arizona (10/6) and at Baltimore (10/13).
- Returned an interception for 34 yards a posted four tackles and two passes defended at Cleveland (12/8).
  - 2018 (Cincinnati):
- · Played in 11 games with 10 starts at linebacker where he finished third on the team with 84 tackles while also logging three pass breakups and a fumble recovery.
- Recorded three games with 11-or-more tackles, at Indianapolis (11; 9/9), at Carolina (12; 9/23) and at Pittsburgh (17; 12/30).
- His 17 tackles at Pittsburgh were the most by a Bengal since Vontaze Burfict's 18 in 2013.
- 2017 (Cincinnati)): Started 11 games and recorded 77 tackles, a sack, five passes breakups and one interception.
- ٠ Notched first career interception against Baltimore (9/10).
- Had a season-high 11 tackles at Cleveland, including a sack (10/1).
- Placed on Reserve/Injured (12/22) due to a back injury.

## 2016 (Cincinnati):

- Appeared in 16 games as a rookie where he logged 14 tackles on defense and seven on special teams.
- Finished third on the team in special teams snaps with 306
- Tallied his first two tackles on defense against Buffalo (11/20).
- Clocked a season-high 37 defensive snaps and six tackles against Baltimore (1/1/17).

- Started 30 of his 40 career games at Utah State where he totaled 324 tackles and 15.5 sacks.
- Used as a situational running back in his final two seasons where he accumulated 169 yards on 47 carries (3.6) and four touchdowns. Helped the Aggies to the Mountain West Conference title in 2013 while also taking victories in the Poinsettia Bowl (2013) and New
- Mexico Bowl (2014). Earned First-Team All-MWC honors his sophomore and junior seasons
- PERSONAL:
- Earned three letters in football at Fremont High School in Plain City, Utah, and was a standout at running back and strong safety during his varsity tenure.

Nick \	Vigil,	cont
--------	--------	------

					VIG	IL'S	NFL	. <b>TO</b>	TAL	S								
				DEFEN Sks-	SE Tkl/	QB				IN	TERCEF	TIONS	6		FU	MBLES	REC	
Year Team GP-GS	ST	AT	TT	Yds	Ls	Prs	PBU	FF	No	Yds	Avg	Lg	TD	No	Yds	Avg	Lg	TD
2016 Cincinnati16-0	11	3 —	14	0.0(0)	0(0)	0	1	0	0	0	0.0	0	0	0	0	0.0	Ő	0
2017 Cincinnati 11-11	43	34 –	77	1.0(-7)	3(-12)	2	5	0	1	0	0.0	0	0	0	0	0.0	0	0
2018 Cincinnati 11-10	62	22 –	84	0.0(0)	Š(-6)	1	3	0	0	0	0.0	0	0	1	0	0.0	0	0
2019 Cincinnati16-16	60	51 –	111	1.0(0)	2(-6)	4	5	1	1	34	34.0	34	0	2	13	13.0	13	0
2020 LA Chargers	26	16 —	42	2.0(-3)	2(-7)	0	1	1	0	0	0.0	0	0	2	0	0.0	0	0
2021 Minnesota16-12	44	39 -	83	1.0(-12)	3(-7)	3	1	0	1	38	38.0	38t	1	0	0	0.0	0	0
2022 Arizona4-2	7	6 —	13	0.0(0)	1(-6)	0	1	0	0	0	0.0	0	0	0	0	0.0	0	0
2023 Minnesota8-0	0	0 —	0	0.0(0)	Ò(0)	0	0	0	0	0	0.0	0	0	0	0	0.0	0	0
Totals97-53	253	171 –	424	5.0(-22)	16(-56)	10	17	2	3	72	24.0	38t	1	5	13	2.6	13	0

CARLOS WATKINS 92 • Defensive Tackle 6-3 • 305 • 12/5/93 Clemson • PS(Was)-'24 NFL: 8th Year • Cowboys: 3rd Year Games/Starts: 2023-2/1; Career-72/37 Postseason: 2023-0/0; Career-4/3

PRO: In an effort to bolster the interior of their defensive line, the Dallas Cowboys signed Carlos Watkins off Washington's practice squad in Week 3 of the 2024 season, reuniting with the veteran defensive tackle who played two seasons with the Cowboys previously. Watkins originally arrived in Dallas in 2021 after playing the first four seasons of his career with Houston following his selection by the Texans in the fourth round (142nd overall) in 2017. Watkins stepped into the defensive line rotation and started 18 of the 27 games he played over two years in Dallas, setting career-bests in tackles (32) and tackles for loss (four) while intercepting his first career pass for a 29-yard touchdown return in 2021. For his career, Watkins has played in 72 games with 37 career starts, and he has logged 143 tackles, 6.0 sacks, 16 tackles for losses, 12 hurries, seven breakups, three fumble recoveries and an interception in that span

## TRANSACTION SUMMARY:

9/18/24: Signed to Dallas' active roster.

- 8/14/24: Signed with the LA Rams, released (8/25) and signed to Washington's practice squad (8/28).
- 4/4/23: Signed a one-year contract with Arizona.

10/22/22: Signed to Dallas' active roster.

- 3/24/22: Signed a one-year extension with Dallas, released (8/30) and signed to Dallas' practice squad (8/31).
- 3/22/21: Signed with Dallas as an unrestricted free agent through 2021.
- 4/29/17: Drafted in the fourth round (142nd overall) by Houston

### 2024 (LA Rams/Washington):

- Went to camp with the LA Rams, was released at the end and signed with Washington's practice squad, where he was elevated for one game before signing with the Cowboys active roster.
- Elevated for the Commanders game against the N.Y. Giants (9/15), but did not record any stats. 2023 (Arizona):

- Made one start and played in two games for the Cardinals before going on Reserve/Injured with a biceps injury, tallying seven tackles, a tackle for loss, a sack and a pass deflection.
- Played in the season opener at Washington (9/10) and recorded five tackles, a sack and a tackle for loss.
- Started against the N.Y. Giants (9/17), making two tackles and registering a pass deflection before a biceps injury ended his season prematurely. 2022:
- Returned to Dallas and started four-of-12 games for the Cowboys, tallying 30 tackles, two tackles for loss, four pressures and a forced fumble. Began the season on the practice squad, seeing his first action as an elevation at the LA Rams (10/9) and adding a pressure.
- Signed to the active roster prior to the game against Detroit (10/23), registering three tackles.
- Had a season-best five takedowns in the game against Houston (12/11), then logged his first start of the season the following week at Jacksonville (12/18), tallying three tackles and a pressure.
- Started both postseason contests, tallying two tackles, a pressure and a pass breakup across both games.
- 2021: Started a career-high 14 games, seeing action in 15, and a set a personal-best with 32 tackles and four tackles for loss while adding a sack, two hurries, one breakup and an interception he returned 29 yards for a touchdown.
- Started his Cowboys debut at Tampa Bay (9/9) and had a tackle.
- Missed games against Philadelphia (9/27) and Carolina (10/3) with a knee injury but returned against the N.Y. Giants (10/10) to the tune of three tackles and a hurry.
- Logged his 25th career start, playing in his 50th career game, logging three tackles with one for a loss at Kansas City (11/21).
- Selected as the defensive captain on Thanksgiving Day against Las Vegas (11/25), then had two tackles and intercepted his first career pass that he returned 29 yards for his first career touchdown at New Orleans (12/2).
- With two tackles against Washington (12/26), topped 100 for his career.
- Logged a pressure in his first career postseason start in the Wild Card game against San Francisco (1/16/22). 2020 (Houston):
- Played in all 16 games for the first time in his career starting 11 and finished with 27 tackles, 2.0 sacks, two tackles for losses, two hurries, three breakups and a fumble recovery.
- Posted a sack at Pittsburgh (9/27) and had a season-high four stops at Chicago (12/13).
- Added his second sack of the season with a season-high tying four tackles against Tennessee (1/3/21).

Carlos Watkins, cont.

### 2019 (Houston):

- Played in 10 games with one start and notched 23 tackles, one sack, two hurries, a breakup and a fumble recovery.
- Had two stops and a breakup in the opener at New Orleans (9/9), then recovered his first career fumble in the game against Carolina (9/29).
- Notched his sack at Jacksonville (11/3), then had a career-best six tackles in the finale against Tennessee (12/29) in which he started.
- Made his postseason debut in the Wild Card Game against Buffalo (1/4/20) but did not have any stats.

#### 2018 (Houston):

Played in just four games - inactive for 12 - and logged three tackles, one sack and a hurry.

# • All of his stats came in the season finale against Jacksonville (12/30)

- 2017 (Houston):
- Played in 12 games with six starts as a rookie to finish with 21 tackles, three for losses, and a breakup. ٠
- Made his NFL debut and logged his first career tackle against Tennessee (10/1).
- Earned his first career start and finished against Indianapolis (11/5) with three stops and his first tackle for a loss.
- COLLEGE: In five seasons at Clemson (2012-16), tallied 191 tackles, 26 for losses, and 14.0 sacks in 53 games with 30 starts.
- As a senior in 2016, notched 82 tackles, 13.5 for loss, 10.5 sacks tops by a school tackle while starting all 15 games.
- Registered 69 tackles, eight for losses, and 3.5 sacks, starting 14-of-15 games played as a junior in 2015.
- In 2014 as a redshirt sophomore, had 13 tackles, two for losses, and four pressures in 11 games. ٠
- Posted 11 tackles, 1.5 for loss, and a pressure in three games, missing the remainder of the season following a car accident as a sophomore in 2013 and received a redshirt.
- As a freshman in 2012, notched 16 tackles, one for a loss, and three pressures in nine games. PERSONAL:

- Ranked as the seventh defensive lineman in the nation out of Chase High School in Forest City, N.C., logging 15.0 sacks, five forced fumbles and an interception as a senior.
- Averaged over 21 points and 10 rebounds-per-game for Chase's basketball team.
- Earned his degree in sociology at Clemson. ٠

#### **COMMUNITY:**

· WrestleMania 38 School Pep Rally.

Annual Team Holiday Hospital Visits.

### WATKINS' NFL TOTALS

WAIKING NI E TOTAES																		
				DEFEN	SE					IN'	TERCEF	TIONS	;		FU	MBLES	REC	
				Sks-	Tkl/	QB												
Year Team GP-GS	ST	AT	TT	Yds	Ls	Prs	PBU	FF	No	Yds	Avg	Lg	TD	No	Yds	Avg	Lg	TD
2017 Houston 12-6	9	12 –	21	0.0(0)	3(-9)	0	1	0	0	0	0.0	0	0	0	0	0.0	0	0
2018 Houston 4-0	2	1 –	3	1.0(-2)	1(-2)	1	0	0	0	0	0.0	0	0	0	0	0.0	0	0
2019 Houston 10-1	10	13 –	23	1.0(-3)	1(-3)	2	1	0	0	0	0.0	0	0	1	0	0.0	0	0
2020 Houston 16-11	17	10 -	27	2.0(-10)	4(-13)	2	3	0	0	0	0.0	0	0	1	0	0.0	0	0
2021 Dallas15-14	18	14 –	32	1.Ò(-8)	4(-10)	2	1	0	1	29	29.0	29t	1	1	0	0.0	0	0
2022 Dallas12-4	13	17 –	30	0.Ò(O)	2(-3)	4	0	1	0	0	0.0	0	0	0	0	0.0	0	0
2023 Arizona2-1	4	3 —	7	1.0( <del>`</del> 6́)	1(-6)	1	1	0	0	0	0.0	0	0	0	0	0.0	0	0
Totals71-37	73	70 –	143	6.0(-29)	16(-46)	12	7	1	1	29	29.0	29t	1	3	0	0.0	0	0
Playoffs																		
2018 Houston0-0	0	0 —	0	0.0(0)	0(0)	) 0	0	0	0	0	0.0	0	0	0	0	0.0	0	0
2019 Houston1-0	0	0 —	0	0.0(0)	0(0)	0	0	0	0	0	0.0	0	0	0	0	0.0	0	0
2021 Dallas1-1	0	0 —	0	0.0(0)	0(0)	0	1	0	0	0	0.0	0	0	0	0	0.0	0	0
2022 Dallas2-2	2	0 —	2	0.0(0)	0(0)	) 1	1	0	0	0	0.0	0	0	0	0	0.0	0	0
Totals4-3	2	0 -	2	0.0(0)	0(0)	) 1	2	0	0	0	0.0	0	0	0	0	0.0	0	0





# 2024 PLAYER BIO UPDATES

Ga	5 ames/Sta			<b>∩ An</b> ⊦5⁄0		e <b>r, P</b> Caree		/0	
			P	unting					
No	Yds	Avg	TB	In20	Lg	Blk	Ret	RetYds	Net
Last Game 1	45	45.Õ	0	0	45	0	0	0	45.0
<b>2024</b> 15	766	51.1	1	4	62	0	8	123	41.5
Career843	39,555	46.9	62	304	83	5	387	3,235	41.4
Career	Solo A	sst - -	Spec To		ns F	FR	BP	BFG	BXP

at Cleveland (9/8) Had six punts for a gross average of 49.0 and net average of 37.0.

vs. New Orleans (9/15) Played in his 195th career game where he punted once for 53 yards.
 vs. Baltimore (9/22) Had four punts for 209 yards with a gross aver-

age of 52.3 yards and net average of 45.0 yards. at N.Y. Giants (9/26) Punted three times for 165 yards with a gross average of 55.0 yards and net average of 41.0 yards

at Pittsburgh (10/6) Recorded one punt for 45 yards.

#### 17 Brandon Aubrey, K Games/Starts: 2024-5/0 Career-22/0

	Scoring	g		Kickoffs							
PAT Last Game2-2 2024	<b>FG</b> 2-3 14-16 50-54	<b>Lng</b> 55 65 65	<b>Pts</b> 8 51 208	<b>No</b> 5 27 136	<b>TB</b> 1 13 112	<b>TB%</b> 20.0% 48.1% 82.4%	<b>Opp</b> <b>Ret</b> 4 14 22	Avg. Ret 25.3 24.0 24.3			
Field Goals         10-19           Last Game         .0-0           2024         .0-0           Totals         .0-0	<b>20-29</b> 0-0 0-0 9-9	-	<b>0-39</b> 1-2 2-3 5-18	<b>40-49</b> 0-0 5-5 9-9	1 7	-	<b>Total</b> 2-3 14-16 50-54	<b>Pct</b> 66.7 87.5 92.6			

- at Cleveland (9/8) Opened the season as perfect, nailing four field goals (57, 40, 50, 46). Improved his career record to 12-of-12 for field goals from 50 yards-or-more. His 57-yard field goal was the longest made field goal in a Cowboys season opener.
- vs. New Orleans (9/15) Made four field goals (52, 38, 48, 40). His eight field goals in 2024 are tied for the most through two games in
- vs. Baltimore (9/22) Connected on two field goals (65, 51). Made 10 field goals in 2024 the third-most through three games in franchise history, trailing only Richie Cunningham (13, 1997) and Rafael Septien (11, 1981). His 65-yard field goal in the first quarter was the longest made field goal in fail field was the longest made field and in the first quarter was the longest made field field in the first quarter was the longest made field field was the longest made field field was the longest made field was the longest made field was the longest made field was the longest made field was the longest made field was the longest made field was the longest made field was the longest made field was the longest made field was the longest made field was the longest made field was the longest made field was the longest made field was the longest made field was the longest made field was the longest made field was the longest made field was the longest was the longest made field was the longest made field was the longest was the longe made field goal in franchise history and the second-longest make in NFL history behind Justin Tucker and the eighth kicker in NFL history with multiple made field goals of at least 60 yards. Made 15 straight field goals of 50-or-more yards, the most in NFL history to open a career
- at N.Y. Giants (9/26) Made two-of-three field goals, including a 60-yard field goal, his second consecutive game with a field goal of 60 or more yards. Became the second player in NFL history to make multiple field goals from 60-plus yards in the same season, joining former Cowboy Brett Maher (2019). Is the fourth kicker in NFL history with three made field goals of at least 60 yards in a career. His 60-yard field goal was the longest in Cowboys vs. Giants series history. The previous long was also at MetLife stadium in 2021 by Greg Zuerlein (57 yards).

at Pittsburgh (10/6) Went two-of-three on field goals, including a 55-yarder. Has made a field goal from 50-plus yards in seven con-secutive games, an NFL record. The previous record was five, held by Dustin Hopkins (9/18/23-10/22/23) and Justin Tucker (12/27/15-9/25/16).

# 66 T.J. Bass, G

Games/Starts: 2024-5/0 Career-22/2

- at Cleveland (9/8) Served as a reserve for the offensive line and pre-dominately played special teams.
- vs. New Orleans (9/15) Saw action in a reserve role on the offensive
- line and played special teams. vs. Baltimore (9/22) Played in his 20th career game and saw action on special teams
- at N.Y. Giants (9/26) Saw action on special teams and served as a reserve at right guard for Zach Martin during a series. at Pittsburgh (10/6) Stepped in at left guard when Tyler Guyton was injured in the second quarter and Tyler Smith was pushed out to tackle. Blocked for an offense that recorded a season-high 445 net yards while adding 25 first downs and 109 yards on the ground.

#### 56 Cooper Beebe, C Games/Starts: 2024-5/5 Career-5/5

at Cleveland (9/8) Made his NFL debut at center and blocked for an offense that tallied 265 net yards and 102 yards on the ground. Beebe, combined with Guyton, became the second rookie offensive lineman duo that the Cowboys have started in the season opener.

- vs. New Orleans (9/15) Started at center and blocked for an offense that registered 353 net yards with 68 on the ground.
  vs. Baltimore (9/22) Helped the offense log 412 net yards and 26 first downs. Allowed Prescott to pass for 379 yards and two touchdowns.
  at N.Y. Giants (9/26) Assisted an offense that netted 293 yards and ffense that netted 293 yards and an offense that netted 293 yards

allowed Prescott to pass for 227 yards and two touchdowns.

at Pittsburgh (10/6) Blocked for an offense that recorded a sea-son-high 445 net yards while adding 25 first downs and 109 yards on the ground.

#### 14 Markquese Bell, S Games/Starts: 2024-4/0 Career-26/8 Tackles Sks/ Tkl/ 0B PRII Tot FF-FR Solo Asst – Yds Loss Prs Last Game..... **2024**.....63 41 - 104 3(-9) 1 4 2-0 **Special Teams** FR RP **BFG** Solo Asst Tot **BXP** \_ FF Last Game ..... **2024**.....2 0 2 2 Career ......2 0 -

at Cleveland (9/8) Saw action primarily on special teams, making two special teams tackles, but also served in reserve role at safety.
 vs. New Orleans (9/15) Predominately played on special teams but

saw limited action as a reserve safety.

Markquese Bell, cont.

- vs. Baltimore (9/22) Played in his 25th career game on special teams and one snap at safety before being ruled out with an ankle injury early in the second half.
- at N.Y. Giants (9/26) Inactive/Injured with an ankle injury. at Pittsburgh (10/6) Contributed on special teams.

# 26 DaRon Bland, CB

	Garr	ies/Star	ts: 202	24-0/0	Care	er-34/2	23	
Last Game		Tackles Asst –		Sks/ Yds /E/INJUF	Tki/ Loss Red - Foo	QB Prs ⊤	PBU	FF-FR
2024 Career		35 -	128		4(-7)	4	22	
Career	<b>No.</b> 14	<b>Inter</b> Yds. 228	<b>ception</b> Avg. 16.3	Lg T	<b>D No.</b>	Fumble I Yds.	Recover Avg.	
	S	olo Ass		ecial Tea Tot I	ms FFFR	BP	BFG	BXP

Solo Asst – Tot FF Career ......2 0 \_ 2 Suffered a stress fracture in his left foot at the conclusion of training

camp. Underwent surgery later in the summer and placed on Reserve/ Injured (Designated to Return).

	<b>25 Andrew Booth, CB</b> Games/Starts: 2024-2/1 Career-25/3												
Solo Last Game	Tackles Asst –	Tot	Sks/ Yds	Tkl/ Loss	QB Prs	PBU	FF-FR						
<b>2024</b> 4 <b>Career</b> 22	0 – 1 –	4 23	0.0(0)	O(0)	0	1	0-0						
Career	1 0	- To	cial Teams ot FF	FR	BP	BFG	BXP						

at Cleveland (9/8), vs. New Orleans (9/15) and vs. Baltimore (9/22) Inactive.

at N.Y. Giants (9/26) Made his third career start and Cowboys debut where he notched four tackles.

at Pittsburgh (10/6) Saw action on special teams.

# 83 Jalen Brooks, WR

Games/Starts: 2024-5/0 Career-12/0

Re	ceiving							
Rec.	Yds.	Avg.	Lg	TD				
Last Game1	10	10.Õ	1Ŏ	0				
<b>2024</b>	62	15.5	24	Ō				
Career10	126	12.6	24	0				
		Sr	ecial .	Teams				
Solo	Ass		Tot	FF	FR	BP	BFG	BXP
Last Game								
<b>2024</b> 2	1	_	3					
<b>Career</b> 2	1	_	3					

at Cleveland (9/8) Saw action primarily on special teams but served as a reserve wide receiver. Caught one pass for 18 yards in the second quarter and made two special teams tackles. **vs. New Orleans (9/15)** Served as a reserve wide receiver where he

tallied one catch for 10 yards and played special teams. vs. Baltimore (9/22) Caught one pass for 24 yards and made one

special teams tackle in his 10th career game.

at N.Y. Giants (9/26) Played as a reserve wide receiver and saw action on special teams

at Pittsburgh (10/6) Saw action as a reserve wide receiver, reeling in one pass for 10 yards.

#### 21 Caelen Carson, CB Games/Starts: 2024-3/3 Career-3/3

Solo	Tackles Asst –	Tot	Sks/ Yds	Tkl/ Loss	QB Prs	PBU	FF-FR
Last Game	INAC	TIVE/ I	NJURED -	SHOULDE	ER		
2024 1/	1 _	15				2	

at Cleveland (9/8) Made his NFL debut and first career start at corner. tallying four tackles and two passes defended. vs. New Orleans (9/15) Started his second career game at corner

where he posted four tackles.

vs. Baltimore (9/22) Notched a career-high seven tackles. at N.Y. Giants (9/26) Inactive/Injured - Shoulder. at Pittsburgh (10/6) Inactive/Injured - Shoulder.

#### 33 Damone Clark, LB Games/Starts: 2024-5/1 Career-32/23

Sole Last Game	Tackles Asst –	Tot	Sks/ Yds	Tkl/ Loss	QB Prs	PBU	FF-FR
<b>2024</b>				5(-16)	9	2	2-1
Last Game	Solo Ass		ecial Team Tot FF		BP	BFG	BXP

0 **2024**.....<u>1</u> 1 Career ......5 6 1

at Cleveland (9/8) Saw action primarily as a reserve linebacker, where he made four tackles and also contributed on special teams.

vs. New Orleans (9/15) Made his first start of the season at linebacker where he notched seven tackles. vs. Baltimore (9/22) Tallied four tackles while also seeing action on

special teams.

at N.Y. Giants (9/26) Played in his 30th career game where he saw action on special teams and on defense.

at Pittsburgh (10/6) Contributed on special teams where he notched one tackle.

# <u> 3 Brandin Cooks, WR</u> Games/Starts: 2024-4/4 Career-152/139

	Re	ceiving				Rus	hing		
Rec.	Yds.			TD		Yds.	Avg.	Lg	TD
Last Game		REŠE	RVĒ/IN	IJURED	- KNEE				
<b>2024</b> 9	91	10.1	21t	1	2	2	1.0	5	0
Career	9,364	13.5	98t	58	57	346	6.1	28	2

		Pu	nt Retu	rns				Kickof	f Return	IS	
_	No.		Avg.						Avg.		TD
Career	13	49	3.8	15	15	0	1	12	12.0	12	0

Placed on Reserve/Injured with a knee condition on Oct. 5.

at Cleveland (9/8) Started at wide receiver where he caught four passes for 40 yards and a touchdown. Has caught a touchdown in four consecutive games dating back to Week 16 of last season at Miami

(12/24/23), the longest touchdown streak of his career. vs. New Orleans (9/15) Played his 150th career game at wide receiver where he registered two catches for 19 yards.

vs. Baltimore (9/22) Reeled in two passes for 16 yards. at N.Y. Giants (9/26) Tallied one reception for 16 yards.

#### 7 Trevon Diggs, CB Games/Starts: 2024-5/5 Career-52/51

Solo Last Game2	Tackles Asst - 0 -		Sk Yc	ks/ Is	Tkl/ Loss	QB Prs	PBU	F	F-FR
<b>2024</b> 16 <b>Career</b> 162		193		0(0)	1(-1)		3 53		2-1
No. Last Game	Inter Yds.	rceptior Avg.	ls Lg	TD	F No.	umble Yds.	Recover Avg.	ries Lg	TD
<b>2024</b> 1 <b>Career</b> 19	1 204	1 10.7	1 59t	2	1	17	17.0	17	0

at Cleveland (9/8) Started at cornerback in his first game back from injury where he posted five tackles, one interception and two passes de-fended. Tallied his 19th career interception which is the second-most by a Cowboys player through the first 48 games of his career, trailing only Everson Walls (25). Diggs currently leads the NFL with 16 inter-ceptions since 2021, despite not playing the final 14 games of the

2023 season due to injury. vs. New Orleans (9/15) Made his second start of the season at corner

where tallied five tackles. vs. Baltimore (9/22) Played in his 50th career game at corner where he registered six tackles.

at N.Y. Giants (9/26) Made his 50th NFL start where he tallied three tackles and a pass breakup.

at Pittsburgh (10/6) Tallied two tackles.

#### 23 Rico Dowdle, RB Games/Starts: 2024-5/4 Career-41/4

Rushing Receiving												
Att.	Yds.	Avg.	Lg	TD	Rec.	Yds.	Avg.	Lg	TD			
Last Game 20	87	4.4	13	0	2	27	13.5	22t	1			
<b>2024</b>	221	4.1	13	0	11	101	9.2	22t	2			
Career 150	606	4.0	21	2	28	245	8.8	32	4			
<b>No.</b> Career 10	Yds.		_g T	<b>D</b> 0								
So	lo As		ecial 1 Tot	FF	FR	BP	BFG	F	3XP			
Career	4	1 –	5				Dia		///			

at Cleveland (9/8) In a reserve role, registered eight carries for 26

- yards and caught one pass for six yards. vs. New Orleans (9/15) Started his first career game at running back
- where he led the team in rushing yards with seven carries for 30 yards while also tallying four catches for 29 yards. vs. Baltimore (9/22) Started his second game at running back where he led the team with eight carries for 32 yards while also notching three eatches for 24 yards. three catches for 24 yards. at N.Y. Giants (9/26) Made his third consecutive start at running back
- in his 40th career game where he led the team with 11 carries for 46 yards and also picked up one reception for 15 yards and a touchdown.
- at Pittsburgh (10/6) Tallied career-highs in carries (20) and rushing yards (87) while also adding two receptions for 27 yards, including a 22-yard touchdown that gave the Cowboys the lead in the fourth quarter. Registered a career-best 114 scrimmage yards (87 rushing, 27 receiving), his second career game with 100 scrimmage yards. Averaged 4.4 yards-per-carry, the second-highest rushing average of his career (min. 10 carries). Has recorded a receiving touchdown in back-to-back games. The last Cowboys running back with a touchdown catch in consecutive contests within the same season was Robert Thomas in 2000 (at NYG, 10/15 - Ari, 10/22).

#### 15 Ezekiel Elliott, RB Games/Starts: 2024-5/1 Career-125/108

Rushing						Rec	eiving		
Att.	Yds.	Avg.	Lg	TD	Rec.	Yds.	Avg.	Lg	TD
Last Game6	17	2.8	5	0			-	-	
<b>2024</b>	98	3.3	9	1	6	36	6.0	15	0
Career 2,095	9,002	4.3	60t	72	362	2,685	7.4	83t	14

at Cleveland (9/8) Started his first game back in a Cowboys uniform where he recorded 10 carries for 40 yards and a touchdown while also catching two passes for nine yards. Elliott's three-yard touchdown rush was his first as a Cowboy since 2022 at Tennessee (12/29). Tallied his 69th career touchdown as a Cowboy, third in franchise history behind Tony Dorsett (72) and Emmitt Smith (153).

- vs. New Orleans (9/15) Carried the ball six times for 16 yards while also picking up two receptions for 16 yards.
   vs. Baltimore (9/22) Recorded three carries for six yards and one
- reception for six yards.
- at N.Y. Giants (9/26) Played as a reserve running back where he notched five carries for 19 yards and one catch for five yards.

at Pittsburgh (10/6) Served as a reserve and tallied six carries for 17 yards. With 17 rushing yards, he surpassed 9,000 career rushing yards.

					ant, TE <sub>Career-3/0</sub>	
Rec. Last Game		<b>Ceiving</b> Avg.	Lg Uad	TD		
<b>2024</b> <b>Career</b> 0	0	0.0	0	0		

vs. New Orleans (9/15) Elevated from the practice squad and saw action on special teams.

87 Jake Ferguson, TE Games/Starts: 2024-4/4 Career-37/28										
Receiving           Rec.         Yds.         Avg.         Lg         TD           Last Game										
Special Teams Solo Asst – Tot FF FR BP BFG BXP Career										

 at Cleveland (9/8) Started at tight end, catching three passes for 15 yards before leaving the game with a knee injury.
 vs. New Orleans (9/15) Inactive/Injured-Knee.
 vs. Baltimore (9/22) Led all Cowboys receivers with six receptions for a career-high 95 yards. Surpassed 1,000 career receiving yards and became the second-fastest tight end in Cowboys history (35 games) to reach the 1,000 yard mark behind Jacon Witton (26 games). to reach the 1,000-yard mark, behind Jason Witten (26 games). at N.Y. Giants (9/26) Reeled in seven receptions for 49 yards. Sur-

- passed 100 career receptions and became the second tight end in Cowboys history to reach the 100-catch mark in his first 36 career games, joining Jason Witten. at Pittsburgh (10/6) Tallied six receptions for 70 yards.

<b>80 Ryan Flournoy, WR</b> Games/Starts: 2024-1/0 Career-1/0											
Last Game 2024			eceiving Avg.	Lg	TD	Att.	Rusl Yds.		Lg	TD	

at Cleveland (9/8), vs. New Orleans (9/15), vs. Baltimore (9/22) and at N.Y. Giants (9/26) Inactive. at Pittsburgh (10/6) Made his Cowboys debut primarily playing special

teams

# 99 Chauncey Golston, DE Games/Starts: 2024-5/1 Career-52/4

<b>Solo</b> Last Game1 20242 Career45	<b>Tackles</b> <b>Asst –</b> 4 – 11 – 47 –	<b>Tot</b> 5 8 92	Sks/ Yds 0.5(0) 1.5(-1) 5.0(-22)	<b>Tkl/</b> Loss	<b>QB</b> <b>Prs</b> 3 4 34	<b>PBU</b> 3 5	<b>FF-FR</b>
	iolo Asst	Sp	ecial Teams Tot FF	- ( )	BP	BFG	BXP

Career ......2 2 -4 at Cleveland (9/8) Saw action in a reserve role on defense where he

notched two tackles and three quarterback pressures while also contributing on special teams.

- vs. New Orleans (9/15) Served as a reserve defensive end and registered three tackles and one sack. Tallied his second career blocked extra point in the third quarter and was also the last Cowboy to block an extra point in 2021 at Washington (12/12). vs. Baltimore (9/22) Played his 50th career game in a reserve role
- on the defensive line where he notched one tackle and saw action on special teams.
- at N.Y. Giants (9/26) Saw action on defense where he registered two tackles and one quarterback pressure. Part of a defensive line that halted the Giants running game to 1.08 yards-per-carry, the sixth low-
- est allowed rushing average in franchise history. at **Pittsburgh (10/6)** Made his first start of the season where he notched five tackles, half-a-sack and three quarterback pressures.

<b>29 C.J. Goodwin, CB</b> Games/Starts: 2024-5/0 Career-107/1									
Special Teams           Solo         Asst         –         Tot         FF         FR         BP         BFG         BXP           Last Game									
	Tac Solo As	kles st – T 4 –	Sk ot Yo	ks/ Is	Tkl/ Loss	<b>QB</b> Prs 2	<b>PBU</b> 2	FF-FR	
Career at Cleveland	0 73	Punt Ret s. Avg. 3 -	<b>FC L</b> 0 7	30	<i>i</i> e role c	on defe	nse and	l nrimar-	

ily contributed on special teams. vs. New Orleans (9/15) Played on special teams. vs. Baltimore (9/22) Contributed on special teams in his 105th career

game where he recovered an onside kick and made one tackle.

at N.Y. Giants (9/26) Saw action on special teams. at Pittsburgh (10/6) Contributed on special teams.

# 60 Tyler Guyton, T

#### Games/Starts: 2024-5/5 Career-5/5

- at Cleveland (9/8) Made his NFL debut at left tackle and blocked for an offense that tallied 265 net yards and 102 yards on the ground Combined with Beebe to become the second rookie offensive linema
- duo that the Cowboys have started in the season opener. vs. New Orleans (9/15) Started at left tackle and blocked for an of fense that registered 353 net yards with 68 on the ground.
- vs. Baltimore (9/22) Helped the offense log 412 net yards and 26 firs downs. Allowed Prescott to pass for 379 yards and two touchdowns
- at N.Y. Giants (9/26) Assisted an offense that netted 293 yards and allowed Prescott to pass for 227 yards and two touchdowns. at Pittsburgh (10/6) Suffered a knee injury in the second quarter that
- kept him out for the remainder of the game but contributed to an offense that recorded a season-high 445 net yards while adding 25 first downs and 109 yards on the ground.

#### 67 Brock Hoffman, C Games/Starts: 2024-5/0 Career-25/2

at Cleveland (9/8) Primarily contributed on special teams and saw limited action on offense late in the fourth quarter.

- vs. New Orleans (9/15), vs. Baltimore (9/22) and at N.Y. Giants (9/26) Saw action on special teams. at Pittsburgh (10/6) Contributed on special teams while also briefly
- stepping in at right guard when Zach Martin left the game for dehydration.

28 Malik Hooker, S Games/Starts: 2024-5/5 Career-88/64										
Solo Last Game4	Tackles Asst – Tot 2 – 6	Sks/ Yds	Tkl/ Loss	QB Prs	<b>PBU</b> 1	FF-FR				
<b>2024</b> 17 <b>Career</b> 210	6 – 23 104 – 314	0.0(0)	7(-91)	1 Fumble l	2 21	12-1				
<b>No.</b> <b>Career</b> 12	<b>Interceptions</b> <b>Yds. Avg. Lg</b> 175 14.6 32	<b>TD</b> 0	<b>No.</b> 4	Fumble   Yds. 41	<b>Avg.</b> 10.3	<b>Lg TD</b> 38t 1				

# **Special Teams**

Solo Asst -

0 – Career .....1

ż

at Cleveland (9/8) Posted five tackles in his 60th career start at safety. vs. New Orlean's (9/15) Played his 85th career game at safety where made two tackles

Tot

- vs. Baltimore (9/22) Registered five tackles to exceed 300 career tackles

at N.Y. Giants (9/26) Recorded five tackles and one pass breakup. at Pittsburgh (10/6) Tallied six tackles, a season-high, while also adding one pass breakup.

<b>57 Buddy Johnson, LB</b> Games/Starts: 2024-2/0 Career-8/0											
Solo					Tkl/ Loss	QB Prs	PBU	FF-FR			
	0 -	2									
So				FF	FR	RP	REG	ВХР			
	0 1 0 1		1 1 5			ы	ыu	DAI			
	Solo 2 So	Tackles           Solo         Asst –          2         0           Solo         Speci           Solo         Ass          2         0           Solo         Ass          0         1          3         2	Tackles           Solo         Asst         Tot          2         0         –         2           Special Tea           Solo         Asst         –          2         0         –         2           Special Tea         –         –          0         1         –          0         1         –	Tackles         Sk           Solo         Asst         Tot         Yd          2         0         -         2           Special Teams           Solo         Asst         -         Tot          2         0         -         2           Solo         Asst         -         Tot	Tackles         Sks/           Solo         Asst –         Tot         Yds          2         0         –         2           Special Teams           Solo         Asst –         Tot         FF	Tackles         Sks/         Tkl/           Solo         Asst –         Tot         Yds         Loss          2         0         –         2           Solo         Asst –         Tot         Yds         Loss          2         0         –         2           Solo         Asst –         Tot         FF         FR	Tackles         Sks/         Tkl/         QB           Solo         Asst –         Tot         Yds         Loss         Prs          2         0         –         2           Special Teams           Mast –         Tot         FF         FR         BP	Tackles     Sks/     Tkl/     QB       Solo     Asst -     Tot     Yds     Loss     Prs     PBU			

### at Cleveland (9/8), vs. New Orleans (9/15) and vs. Baltimore (9/22) Inactive.

at N.Y. Giants (9/26) Made his season debut, playing special teams. at Pittsburgh (10/6) Saw action on special teams and made one special teams tackle.

or	<b>93 Linval Joseph, DT</b> Games/Starts: 2024-5/0 Career-191/170										
or d. an of-	<b>Solo</b> Last Game1 20242 Career477	<b>Tackles</b> <b>Asst –</b> 0 – 3 – 343 –	Sks/           Tot         Yds           1         1.0(-14)           5         1.0(-14)           820         27.5(-198.0)	Tkl/ Loss	<b>QB</b> <b>Prs</b> 181	PBU 6	<b>FF-FR</b> 1-0 1-0 9-5				
st s. id	No.	Interce Yds. Avg	ptions	No. 5	Fumble Yds.	0					

at Cleveland (9/8) Saw action in a reserve role on defense tallying one tackle.

vs. New Orleans (9/15) Served in a reserve role for the defensive line where he made two tackles.

vs. Baltimore (9/22) Saw action in a reserve role as a defensive tackle where he tallied one tackle.

Linval Joseph, cont.

- at N.Y. Giants (9/26) Contributed on the defensive line in his 190th career game. Part of a defensive line that halted the Giants running game to 1.08 yards-per-carry, the sixth-lowest allowed rushing average in franchise history.
- **at Pittsburgh (10/6)** Tallied one tackle, a sack and a forced fumble, his first sack and forced fumble as a Cowboy. Marked his first sack since 2023 while playing for Buffalo at Philadelphia (11/26) and first forced fumble since 2019 while playing for Minnesota against Washington (10/24).

# 50 Eric Kendricks, LB

Games/Starts: 2024-5/5 Career-142/132

Solo	Tackles Asst –	Sks/ Tot Yds	Tkl/ Loss	QB Prs	PBU	FF-FR
Last Game4	6 –	10	1(-2)	2	1	1-0
<b>2024</b> 24 <b>Career</b> 682	28 - 406 - 1	52 2.0(-8.0) ,088 20.5(-139)		4 40	2 9	1-0 6-6

No.	Interceptions No. Yds. Avg. La TD				Fumble Recoveries No. Yds. Ava. La				тп
Last Game	Tus.	Avy.	Ly	10	NU.	Tus.	Avy.	Ly	10
<b>2024</b> 1	8	8.0	8	0					
Career10	141	14.1	77t	2	6	27	4.5	24	0

- at Cleveland (9/8) Made his debut in a Cowboys uniform where he started at linebacker. Recorded eight tackles, 2.0 sacks, an interception, two quarterback pressures and one pass defended. Became the third player in franchise history to tally an interception and 2.0 sacks in the same game (Jim Jeffcoat; against NYG, 12/15/1985 and Tommy Haynes; @NYJ, 10/4/87). Kendrick's 2.0 sacks tied for the second-most in his career.
- vs. New Orleans (9/15) Started at linebacker where he led the team with eight tackles.
- vs. Baltimore (9/22) Made his 130th career start where he led the team with 12 tackles.
- at N.Y. Giants (9/26) Led the team with 14 tackles, a season high.
- at Pittsburgh (10/6) Registered a team-leading 10 tackles while also tallying two pressures, one pass breakup and a forced fumble.

94 Marshawn Kneeland, DE Games/Starts: 2024-5/1 Career-5/1										
Solo	ackles Asst –	Tot	Sks/ Yds	Tkl/ Loss	QB Prs	PBU	FF-FR			
Last Game2 20246	0 – 5 –	2 11		1(-5)	6	1				
		S	pecial Team	s						
Solo	Asst	- '	Tot FF	FR	BP	BFG	BXP			
Last Game1	0	_	1							

- at Cleveland (9/8) Made his NFL debut on defense while recording four tackles, four quarterback pressures and one pass defended.
- vs. New Orleans (9/15) Played in a reserve role on the defensive line where he registered one tackle and saw some action on special teams.
- vs. Baltimore (9/22) Registered two tackles on defense while also contributing on special teams.
   at N.Y. Giants (9/26) Played as a reserve on the defensive line where he
- at N.Y. Giants (9/26) Played as a reserve on the defensive line where he tallied two tackles, one tackle for loss and two quarterback pressures while also contributing on special teams, making a tackle. Part of a defensive line that halted the Giants running game to 1.08 yards-percarry, the sixth lowest allowed rushing average in franchise history.
   at Pittsburgh (10/6) Started his first NFL game where he recorded two
- **at Pittsburgh (10/6)** Started his first NFL game where he recorded two tackles. Suffered a knee injury in the first quarter that kept him out for the remainder of the game.

# 88 CeeDee Lamb, WR Games/Starts: 2024-5/5 Career-71/66

_		_	Rushing						
R	ec. Yds	. Avg.	Lg	TD	Att.	Yds.	Avg.	Lg	TD
Last Game	.5 62		27	0	1	2	2.Ŏ	2	0
<b>2024</b> 2	25 378	15.1	65t	2	7	35	5.0	12	0
Career42	20 5,523	13.2	92t	34	50	353	7.1	33	3
	Р	unt Returi	15			Kickoff	Return	IS	
No	. Yds.	Avg.	FC L	g TD	No.	Yds.	Avg.	Lg	TD
Career	311	8.2	18 2	70	1	47	47.0	47t	1

- at Cleveland (9/8) Started at wide receiver, catching five passes for 61 yards and picked up 25 more yards on the ground across three carries. His 25 rushing yards marked the third-most rushing yards in his career.
- vs. New Orleans (9/15) Led all Cowboys receivers with four catches for 90 yards and a touchdown. With 90 receiving yards, Lamb (5,296) passed Frank Clarke (5,214) for seventh on the Cowboys all-time receiving yards list.
- vs. Baltimore (9/22) Reeled in four passes for 67 yards. Extended his streak to 10-straight games, including post season, with at least four catches and 50 yards. That is the longest active streak among wide receivers in the NFL, and Michael Irvin is the only other Cowboys to produce a streak of more than nine games (11, 1991-92).
- at N.Y. Giants (9/26) Led all Cowboys receivers with seven receptions for 98 yards and one touchdown while adding eight rushing yards on three carries. Recorded his 22nd career game with 100-plus scrimmage yards, fourth all-time among Cowboys receivers, trailing Michael Irvin (47), Tony Hill (26) and Bob Hayes (24). His 52-yard touchdown reception in the second quarter was the second-longest touchdown receptions from 50-plus yards, tied for the second-most over that span, trailing only Tyreek Hill (five).
- at Pittsburgh (10/6) Notched five receptions for 62 yards. Recorded at least four receptions in 38 consecutive games, tied with Julio Jones for the second-longest such streak in NFL history. Only Michael Thomas (43 games) has a longer streak of four-plus receptions. Tallied at least four receptions and 50 receiving yards in 12 straight games, the longest active stretch among NFL wide receivers and the longest streak in franchise history.

<b>15 Trey Lance, QB</b> Games/Starts: 2024-0/0 Career-8/4											
Career	<b>Att</b> 102	<b>Com</b> 56	<b>Yds</b> 797	Pct	<b>ssing Yds/Att</b> 7.8			<b>Lng</b> 76t	<b>Sk/Yds</b> 6/24	<b>Rtng</b> 84.5	
Career	<b>Att</b> 54			<b>ing vg. L</b> g	<b>g TD</b> 5 1		Rec.		ceiving . Avg.	Lg TD	

at Cleveland (9/8), vs. New Orleans (9/15), vs. Baltimore (9/22), at N.Y. Giants (9/26) and at Pittsburgh (10/6) Inactive/third quarterback.

# 90 DeMarcus Lawrence, DE Games/Starts: 2024-4/4 Career-141/123

Solo	Tackle Asst	-	Tot	Sks/ Yds	Tkl/ Loss	QB Prs	PBU	FF-FR
Last Game		R	ESER	VE/INJURE	D - FOOT			
<b>2024</b> 4	9	_	13	3.0(-19)	1(-2)	8	0	1-0
Career	166	-	406	61.5(-482)	61(-147)	330	22	21-8

	Interceptions				Fumble Recoveries					
No.	Yds.	Avg.	Lg	TD	No.	Yds.	Avg.	Lg	TD	
Career2	53	26.5	40t	1	8	24	3.0	19t	1	

- Placed on Reserve/Injured with a foot injury on Oct. 1.
- at Cleveland (9/8) Started his 120th game at defensive end where he registered three tackles, 2.0 sacks, one tackle for loss, five quarterback pressures and a forced fumble. With his sack in the third quarter, Lawrence (59.5) passed Tony Tolbert (59.0) for 11th all-time on the Cowboys sack list.

DeMarcus Lawrence, cont.

- vs. New Orleans (9/15) Started at defensive end where he tallied three
- tackles and two quarterback pressures.
   vs. Baltimore (9/22) Notched five tackles to exceed 400 career tackles in his 140th career game at defensive end.
   at N.Y. Giants (9/26) Tallied two tackles, one sack and a quarterback
- pressure. Recorded his ninth career sack against Daniel Jones, his high-est sack total against any quarterback in his career. Part of a defensive line that halted the Giants running game to 1.08 yards-per-carry, the sixth lowest allowed rushing average in franchise history. Left the game in the third quarter with a foot injury.

# 55 Carl Lawson, DE Games/Starts: 2024-3/0 Career-77/31

	Tackle	es		Sks/	Tkl/	QB		
Solo	Asst	-	Tot	Yds	Loss	Prs	PBU	FF-FR
Last Game0	1	-	1	0.5(-1)		3		
<b>2024</b> 0	1	_	1	0.5(-1)		6		
Career69	51	-	120	27.5(-175)	27(-150)	110	0	3-1

		Interceptions				Fumble Recoveries				
	No.	Yds.	Ávg.	Lg	TD	No.	Yds.	Avg.	Lg	TD
Career			•	-		1	0	Õ	0	0

- vs. Baltimore (9/22) Elevated from the practice squad where he made his Cowboys debut in a reserve role on the defensive line.
- at N.Y. Giants (9/26) Elevated from the practice squad where he registered three quarterback pressures and contributed on special teams. Part of a defensive line that halted the Giants running game to 1.08 yards-per-carry, the sixth-lowest allowed rushing average in franchise history.
- at Pittsburgh (10/6) Elevated from the practice squad for the third time where he registered his first half sack as a Cowboy and added one tackle and three quarterback pressures.



- at Cleveland (9/8) Started his 100th career game at corner where he tallied six tackles
- vs. New Orleans (9/15) Made two tackles and notched a pass breakuр
- vs. Baltimore (9/22) Started at corner where he recorded two tackles. at N.Y. Giants (9/26) Registered six tackles, tying his season high and tallied pass breakup.
- at Pittsburgh (10/6) Made a start at corner where he tallied one tackle, one pass breakup and a fumble recovery.

#### 35 Marist Liufau, LB Games/Starts: 2024-5/2 Career-5/2

Solo         Asst           Last Game         1           2024         5	<b>– Tot</b> – 1	Sks/ Yds	<b>Tki/</b> Loss 1(-3)	<b>QB</b> Prs	<b>PBU</b> 1 1	FF-FR
Solo A		cial Teams ot FF	FR	BP	BFG	BXP

**2024**.....1 2 1

at Cleveland (9/8) Made his NFL debut as a reserve linebacker where he notched one tackle and a quarterback pressure. Was also a contributor on special teams where he recorded one tackle.

- vs. New Orleans (9/15) Started his first career NFL game and registered four tackles while also seeing action on special teams.
- vs. Baltimore (9/22) Recorded two tackles while also contributing on special teams
- at N.Y. Giants (9/26) Made his second NFL start where he tallied three tackles and one tackle for loss while also making a tackle on special teams

at Pittsburgh (10/6) Registered one tackle and one pass breakup.

<b>40 Hunter Luepke, RB</b> Games/Starts: 2024-5/1 Career-22/1												
<b>Att.</b> <b>Last Game</b> 2 <b>2024</b> 4 <b>Career</b> 10	<b>Rushin</b> <b>Yds. Avg</b> 6 3.0 14 3.5 33 3.3	<b>Rec.</b> 1 7 10	<b>Rec</b> <b>Yds.</b> 18 91 109	<b>eiving</b> <b>Avg.</b> 18.0 13.0 10.9	18	<b>TD</b> 0 0						
Kickoff ReturnsNo.Yds.Avg.LgTDCareer157.5150												
So Last Game 2024	olo Asst –	Special Tot 5	FF	FR	BP	BFG	B	KP				

Career ......5 4 -9

- at Cleveland (9/8) Was a contributor on offense, catching two passes for 18 yards and played special teams where he registered one tackle.
- vs. New Orleans (9/15) Saw action in a reserve role on offense and contributed on special teams. vs. Baltimore (9/22) Played in his 20th career game where he caught
- two passes for 41 yards, a career high, and recorded one special teams tackle.
- at N.Y. Giants (9/26) Recorded two carries for eight yards while also catching two passes for 14 yards and made three tackles on special teams
- at Pittsburgh (10/6) Made his first career start where he tallied one reception for 18 yards and added two carries for six yards.

# 70 Zack Martin, G

Games/Starts: 2024-5/5 Career-157/157

- at Cleveland (9/8) Started the season opener at right guard and blocked for an offense that tallied 265 net yards and 102 yards on the ground.
- vs. New Orleans (9/15) Blocked for an offense that registered 353 net yards with 68 on the ground.
- vs. Baltimore (9/22) Helped the offense log 412 net yards and 26 first downs in his 155th career game. Allowed Prescott to pass for 379 yards and two touchdowns.
- at N.Y. Giants (9/26) Assisted an offense that netted 293 yards and allowed Prescott to pass for 227 yards and two touchdowns. at Pittsburgh (10/6) Blocked for an offense that recorded a sea-
- son-high 445 net yards while adding 25 first downs and 109 yards on the ground.

#### 24 Israel Mukuamu, S Games/Starts: 2024-5/0 Career-38/3

Last Game	Solo	Tackles Asst –	Tot	-	ks/ ds	Tkl/ Loss	QB Prs	PBU	FF-FR	
2024 Career		4 –	21				1	2	0-1	
Interceptions         Fumble Recoveries           No.         Yds.         Avg.         Lg         TD         No.         Yds.         Avg.         Lg         TD           Career         1         0         0.0         0         0         1         -3         -3.0         -3         0										
Special Teams										
	So	lo Ass	t –	Tot	FF	FR	BP	BFG	BXP	

at Cleveland (9/8) Saw action in the season opener and served as a reserve safety while contributing on special teams. vs. New Orleans (9/15) Played in his 35th career game where he

predominately played special teams and saw limited action at safety. vs. Baltimore (9/22) Contributed on special teams. at N.Y. Giants (9/26) Registered one tackle on special teams.

at Pittsburgh (10/6) Primarily played on special teams.

# 97 Osa Odighizuwa, DT

#### Games/Starts: 2024-5/5 Career-55/51

Solo	Tackles Asst –	Tot	Sks/ Yds	Tkl/ Loss	QB Prs	PBU	FF-FR
Last Game1	0 -	1	0.5(-1)		3		
<b>2024</b> 7	6 -	13	0.5(-1)	1(-2)	13	1	
Career75	65 -	140	9.5(-66)	16(-46)	77	1	1-0

at Cleveland (9/8) Started at defensive tackle where he registered three tackles and three guarterback pressures. Earned his 130th career tackle.

vs. New Orleans (9/15) Made a start at defensive tackle and recorded two tackles, one tackle for loss, a quarterback pressure and his first career pass breakup.

vs. Baltimore (9/22) Registered three tackles and two quarterback pressures.

at N.Y. Giants (9/26) Made his 50th start where he tallied four tackles and four quarterback pressures. Part of a defensive line that halted the Giants running game to 1.08 yards-per-carry, the sixth-lowest allowed

rushing average in franchise history. at Pittsburgh (10/6) Recorded one tackle, a half sack and three quarterback pressurés.

#### 27 Amani Oruwariye, CB Games/Starts: 2024-2/1 Career-55/37

duin			/ -	ouro			
Solo	Tackles Asst –	Tot	Sks/ Yds	Tkl/ Loss	QB Prs	PBU	FF-FR
Last Game3 20246 Career147			0.0(0)	1(-1) 5(-12)	0	2 26	0-2

	In	Interceptions				Fumble Recoveries						
No.	Yds.	Avg.	Lg	TD	No.	Yds.	Avg.	Lg	TD			
Last Game		-	-				-	-				
<b>2024</b> 1	0	0.0	0	0								
Career10	73	8.1	50	0	2	0	0.0	0	0			
	Snec	ial Tean	ns									

	Solo	Asst	_	Tot
Career	2	0	-	2

at N.Y. Giants (9/26) Elevated from the practice squad where he made his Cowboys debut, finishing with three tackles, one tackle for loss, two pass breakups and a game-clinching interception. Tallied his 10th career interception and first since the 2021 season finale with Detroit.

at Pittsburgh (10/6) Elevated from the practice squad were he made his first start for the Cowboys and recorded four tackles while playing every defensive snap.

#### 13 DeMarvion Overshown, LB Games/Starts: 2024-5/4 Career-5/4

Solo	Tackles Asst –	Tot	Sks/ Yds	Tkl/ Loss	QB Prs	PBU	FF-FR
Last Game6	3 –	9			2	1	
<b>2024</b> 25	13 -	38	1.0(-3)		3	2	
Career25	13 -	38	1.0(-3)		3	2	
		Spe	cial Teams				
Sc	olo Asst	- i	fot FF	FR	BP	BFG	BXP
Last Game	1 0	-	1				
2024	2 2	_	4				

Career ......2 2

at Cleveland (9/8) Made his NFL debut and first career start at linebacker. Recorded nine tackles, one sack and a quarterback pressure while also notching two special teams tackles. The last Cowboys player to record a sack in his NFL debut was Charles Tapper in 2017 against the N.Y. Giants (9/10).

4

vs. New Orleans (9/15) Played in a reserve role at linebacker where

he registered five tackles. vs. Baltimore (9/22) Made his second start at linebacker where he tallied six tackles and saw some action on special teams. at N.Y. Giants (9/26) Tallied nine tackles and one pass breakup while

also making one special teams tackle.

at Pittsburgh (10/6) Registered nine tackles, two pressures and a pass breakup while also adding a special teams tackle.

	<b>11 Mi</b> mes/Star				<b>DE</b> er-54/!	54	
Sole			Sks/ Yds /E/INJURE	Tkl/ Loss D - FOOT	QB Prs	PBU	FF-FR
<b>2024</b> 10 <b>Career</b> 123	8 -	18		1(-4)	21 223	1 9	7-4
No Career		ception Avg.	s Lg TD		Fumble I Yds. 36	Recover Avg. 12.0	ies Lg TD 36t 1

at Cleveland (9/8) Recorded three tackles, one sack, 11 pressures and one pass breakup. With his sack, has recorded 4.0 career sacks in season openers. Tallied at least 1.0 sack in three consecutive season openers.

vs. New Orleans (9/15) Notched four tackles and three guarterback pressures.

vs. Baltimore (9/22) Registered seven tackles, a season high, and three quarterback pressures.

at N.Y. Giants (9/26) Tallied four tackles, one tackle for loss and four quarterback pressures. Part of a defensive line that halted the Giants running game to 1.08 yards-per-carry, the sixth-lowest allowed rushing average in franchise history.

at Pittsburgh (10/6) Inactive/Injured - Foot.

#### 98 Jordan Phillips, DT Games/Starts: 2024-2/0 Career 122/62

Solo Last Game	Tackles Asst - RE		Y	<b>ks/</b> ds ED - V	Tki/ Loss Vrist	QB Prs	PBU	FF	-FR
<b>2024</b> 0 <b>Career</b> 120	1 - 62 -	- 1 - 182	24.0(-	183) 3	6(-198)	2 53	17		)-1 3-3
<b>No.</b> Career1	Inte Yds. 17	rception Avg. 17.0	ns Lg 17	<b>TD</b> 0	No. 2	Fumble F Yds. O	Recover Avg. 0.0	ries Lg O	<b>TD</b> 0

- Placed on Reserve/Injured with a wrist injury on Sept. 18. at Cleveland (9/8) Made his Cowboys debut where he served in a reserve role for the defense. Tallied one tackle, two pressures and a fumble recovery
- vs. New Orleans (9/15) Saw action playing as a reserve defensive tackle.

#### 4 Dak Prescott, QB Games/Starts: 2024-5/5 Career-119/119

Passing										
Att	Com	Yds	Pct '	Yds/Att	TD	Int	Lng	Sk/Yds	R	tng
Last Game42	29	352	69.0	8.4	2	2	48	2/16	9	0.6
<b>2024</b> 191	125	1,424	65.4	7.5	8	4	65t	12/72	9	2.9
Career4,064	2,720 3	30,883	66.9	7.6	210	78	92t	247/1,489	9	8.7
	Rushing Receiving									
Att.	. Yds	. Avg	. Lg	j TD		Rec.	Yd	s. Avg.	Lg	TD
Last Game1	3	3 3.Õ	3	<u>3</u> 0				-	-	
<b>2024</b> 8	24	3.0	8	31						
Career 415	1,908	4.6	42	2 29		1	1	1 11.0	11t	1

- at Cleveland (9/8) Opened the season 19-of-32 (59.4) for 179 yards with one touchdown and no interceptions after signing a four-year extension prior to kickoff. Added one rush for three yards and a first down. Won back-to-back season openers for Dallas for the first time since 2012-2013.
- vs. New Orleans (9/15) Completed 27-of-39 passes (69.2) for 293 yards, one touchdown and two interceptions while also adding two rushes for 12 yards. At 410 career rush attempts, Prescott tied Roger Staubach for the most rush attempts by a quarterback in franchise history.
- vs. Baltimore (9/22) Completed 28-of-53 passes for 379 yards and two touchdowns while adding a rushing touchdown. Achieved his 27th career 300-yard passing game, second in franchise history behind Tony Romo (46 games). Surpassed 30,000 career passing yards to become the ninth quarterback in NFL history to reach the mark in his first 117 career games. Recorded his 21st career game with a rushing touchdown and a passing touchdown in the same game, most in franchise history and second-most among NFL quarterbacks since 2016 (Josh Allen, 37 games). With his two rushes, Prescott (412) passed Roger Staubach (410) for the most rush attempts by a guarterback in franchise history
- at N.Y. Giants (9/26) Went 22-of-27 (81.5%) for 221 yards and two touchdowns while recording a 125.5 passer rating, his highest in a game since the 2023 Thanksgiving matchup against Washington (142.1). This marked his 62nd career game with a 100.0 passer rating, second in franchise history behind Tony Romo (67 games). Won 13 consecutive starts against the New York Giants, becoming the fourth quarterback in NFL history to register 13 consecutive wins against an opponent. With his two passing touchdowns, has thrown 29 career touchdowns against the Giants, the most against any opponent in his career.
- at Pittsburgh (10/6) Completed 29-of-42 pass attempts (69.0%) for 352 yards with two touchdowns and two interceptions. Led a 15-play, 70-yard game-winning drive to seal the Cowboys victory. Notched his 23rd career game-winning drive to sear the Cowboys victory. Notched his 23rd career game-winning drive, fifth among NFL quarterbacks since he was drafted in 2016. Tallied his second 300-yard passing game of the season, becoming one-of-four quarterbacks to have multiple 300-yard passing games in 2024. Improved his career record in primetime games to 26-11 (.703) and is one-of-four quarterbacks with a winning percentage of .700 or higher in primetime starts since 1970 (minmum 25 starts), joining Steve Young (.767, 23-7), Joe Montana (.733, 22-8) and Peyton Manning (.723 47-18).

#### 76 Asim Richards. T Games/Starts: 2024-5/0 Career-13/0

- at Cleveland (9/8) Served in a reserve role on the offensive line contributing mostly on special teams.
- vs. New Orleans (9/15) Saw limited action on special teams in his 10th career game.
- vs. Baltimore (9/22) Contributed in a limited capacity on special teams. at N.Y. Giants (9/26) Saw minimal action on special teams. at Pittsburgh (10/6) Contributed on special teams.

#### 10 Cooper Rush, QB Games/Starts: 2024-2/0 Career-28/6

Att	Com	Yds			sing ds/Att	TD	Int	Lna	Sk/Yds	Rtna
Last Game				DID	NOT F	PLAY		0	0/0	42.4
<b>Career</b>									11/76	42.4 83.1
Att.	Vd	Rush s. Av	ing vg.	۱a	TD		Rec.		eiving Avq. L	a TD
Last Game	-	1 -1	.0	-			1100.	103.	Avg. E	g 10

at Cleveland (9/8) Entered the game in the fourth quarter on the final possession and took a knee to secure the Cowboys victory. vs. New Orleans (9/15) Came into the game late in the fourth quarter

- on the Cowboys last possession where he completed one pass for six yards
- vs. Baltimore (9/22), at N.Y. Giants (9/26) and at Pittsburgh (10/6) Did not play.

86 Luke Schoonmaker, TE Games/Starts: 2024-5/1 Career-22/1										
<b>Rec.</b> Last Game1 20248 Career16	<b>Yds.</b> 8 56	8.0	<b>Lg</b> 8 15 18t	<b>TD</b> 0 0 2						

		Special Tea						
	Solo	Asst –	Tot	FF	FR	BP	BFG	BXP
Career	2	0 -	2					

- at Cleveland (9/8) Played on offense and contributed on special teams in the season opener
- vs. New Orleans (9/15) Made his first NFL start at tight end and tallied six receptions for 43 yards - both career highs. Also saw limited action on special teams
- vs. Baltimore (9/22) Saw action in his 20th career game at tight end. notching one reception for five yards, while also contributing on special teams
- at N.Y. Giants (9/26) Contributed as a reserve tight end and saw action on special teams
- at Pittsburgh (10/6) Played as a reserve where he caught one pass for eight yards and saw action on special teams.

<b>44 Trent Sieg, LS</b> Games/Starts: 2024-5/0 Career-102/0										
Last Game	Solo	Asst		Special 1 Tot		FR	BP	BFG	ВХР	
2024 Career		0 3	_	2 8						

- goals and three extra points while also making two special teams tack-les. at Cleveland (9/8) Contributed clean snaps on six punts, four field
- vs. New Orleans (9/15) Added clean snaps on four field goals, one PAT and one punt.
- vs. Baltimore (9/22) Tallied clean snaps in his 100th career game on
- at N.Y. Giants (9/26) Contributed clean snaps on three field goals, three punts and two extra points.
   at Pittsburgh (10/6) Snapped on three field goals, two extra points
- and one punt.

#### 58 Mazi Smith, DT Games/Starts: 2024-5/5 Career-22/8

Solo	Tackles Asst –	Tot	Sks/ Yds	Tkl/ Loss	QB Prs	PBU	FF-FR
Last Game3	1 –	4					
<b>2024</b> 8	4 –	12		1(-3)	1		
Career16	10 -	26	1.0(-9)	3(-8)	6		

at Cleveland (9/8) Started at defensive tackle where he contributed to a defense who allowed 54 total yards and just one first down in the first half, its lowest since 2023 against the N.Y. Giants (11/12; 27 yards). vs. New Orleans (9/15) Made his fifth career start at defensive tackle

- where he registered one stop. vs. Baltimore (9/22) Played in his 20th career game where he tallied three tackles
- at N.Y. Giants (9/26) Registered four tackles, a season high, while also adding one tackle for loss and a quarterback pressure. Part of a defensive line that halted the Giants running game to 1.08 yards-per-carry, the sixth-lowest allowed rushing average in franchise history.
- at Pittsburgh (10/6) Tallied four tackles.

# 73 Tyler Smith, G Games/Starts: 2024-5/5 Career-36/36

- at Cleveland (9/8) Started at left guard and blocked for an offense that
- tallied 265 net yards and 102 yards on the ground. vs. New Orleans (9/15) Blocked for an offense that registered 353 net
- yards with 68 on the ground. vs. Baltimore (9/22) Helped the offense log 412 net yards and 26 first downs. Allowed Prescott to pass for 379 yards and two touchdowns.
- at N.Y. Giants (9/26) Assisted an offense that netted 293 yards and allowed Prescott to pass for 227 yards and two touchdowns. at Pittsburgh (10/6) Started at left guard but then shifted to left tackle
- when Tyler Guyton left the game with an injury in the second quarter and blocked for an offense that recorded a season-high 445 net yards while adding 25 first downs and 109 yards on the ground.

# 89 Brevyn Spann-Ford, TE

Games/Starts: 2024-5/0 Career-5/0

		Red	ceiving		
1	Rec.	Yds.	Avg.	Lg	TD
Last Game	2	20	10.Ŏ	13	0
2024	2	20	10.0	13	0
	10 /01	N/a da	Inter MICI	-l -	L L L

at Cleveland (9/8) Made his NFL debut at tight end where he served as a blocker and played on special teams. vs. New Orleans (9/15) Contributed on offense at tight end and saw

- limited action on special teams. vs. Baltimore (9/22) Saw limited action on offense and special teams.
- at N.Y. Giants (9/26) Assisted on offense and special teams in a lim-
- ited capacity. at Pittsburgh (10/6) Recorded his first career receptions as a Cowboy,

reeling in two receptions for 20 yards.

#### 78 Terence Steele, T Games/Starts: 2024-5/5 Career-67/62

- at Cleveland (9/8) Started the season opener at right tackle and blocked for an offense that tallied 265 net yards and 102 yards on the ground.
- vs. New Orleans (9/15) Blocked for an offense that registered 353 net
- vs. Baltimore (9/22) Helped the offense log 412 net yards and 26 first downs in his 65th career game. Allowed Prescott to pass for 379 vards and two touchdowns.
- at N.Y. Giants (9/26) Assisted an offense that netted 293 yards and allowed Prescott to pass for 227 yards and two touchdowns. at Pittsburgh (10/6) Blocked for an offense that recorded a season
- high 445 net yards while adding 25 first downs and 109 yards on the ground.

#### 81 John Stephens, TE Games/Starts: 2024-0/0 Career-0/0

	Receiving		
Rec.	Yds. Avg.	Lg	TD
Last Game	INACTIVE	-	
2024			
Career			

at Cleveland (9/8), vs. New Orleans (9/15), vs. Baltimore (9/22) Inactive/Injured - Hamstring. at N.Y. Giants (9/26) and at Pittsburgh (10/6) Inactive.

<b>30 Juanyeh Thomas, S</b> Games/Starts: 2024-5/0 Career-21/1												
Tackles Sks/ Solo Asst – Tot Yds	Tkl/ Loss	QB Prs	PBU	FF-FR								
<b>Last Game1</b> 0 – 1 <b>Career</b> 14 6 – 20		1	4									
Special Teams           Solo         Asst         –         Tot         FF           Last Game         1         –         2           2024         1         –         5         1	FR	BP	BFG	BXP								
<b>Career</b>			1									
Punt Returns No. Yds. Avg. FC Lg Ti Last Game 2024 Career	<b>D No.</b> 2 6 6	<b>Kickof</b> Yds. 58 144 144	f Returns Avg. 29.0 24.0 24.0	<b>Lg TD</b> 33 0 33 0 33 0 33 0								

at Cleveland (9/8) Saw action in the season opener on defense where he made one tackle and predominately played special teams.
 vs. New Orleans (9/15) Registered his first stats as a returner, re-

turning four kickoffs for 86 yards (21.5 avg) while also seeing limited

vs. Baltimore (9/22) Fielded two kickoff returns for 58 yards (29.0 avg), while also registering two special teams tackles. at N.Y. Giants (9/26) Contributed on special teams, making one tackle

- and forcing a fumble in his 20th career game.
- at Pittsburgh (10/6) Primarily played on special teams and made two tackles.

#### 18 Jalen Tolbert, WR Games/Starts: 2024-5/5 Career-30/12

	R	eceiving		
Rec.		Avg.	Lg	TD
Last Game7	87	12.4	48	1
<b>2024</b> 20	247	12.4	48	2
Career44	527	12.0	48	4
		Ç.	ocial '	Teams
		əμ	Culdi	reallis

Solo Asst – Tot FF FR RP BFG **BXP** 0 -Career ......2

at Cleveland (9/8) Started at wide receiver where he caught one pass for 12 yards.

vs. New Orleans (9/15) Made a start at receiver where he tallied six receptions for 82 yards.

- vs. Baltimore (9/22) Reeled in three receptions for 42 yards and his first touchdown of the season on his 10th career start while also contributing on special teams.
- at N.Y. Giants (9/26) Caught three passes for 24 yards. at Pittsburgh (10/6) Led all Cowboys receivers with seven receptions for 87 yards, both career-highs in his 30th career game. Also reeled in a career-long 48-yard reception in the second quarter along with the game-winning touchdown. The touchdown pass with 20 seconds left is the fourth latest go ahead score in team history (2015 Romo to Witten, :07, NYG, 1967 Reeves to Meredith, 10:, Was.; 2007 Romo to Witten, :18, Det.) Four of his seven receptions resulted in a first down, a career-high.

#### 9 KaVontae Turpin, WR Games/Starts: 2024-5/0 Career-38/0

<b>Rec.</b> Last Game		Receiving Avg. 12.5 11.7 11.0		<b>TD</b> 0 1 4	<b>Att.</b> 1 3 17	<b>Ru</b> : <b>Yds.</b> -6 -3 124	shing Avg. -6.0 -1.0 7.3	<b>Lg</b> -6 2 46	<b>TD</b> 0 1
<b>No.</b> <b>Last Game</b>	<b>Pu</b> Yds. 96 478	nt Retur Avg. 19.2 10.2	<b>FC</b> L 2 5 6	<b>.g TD</b> Ot 1 Ot 1	<b>No.</b> 1 3 34	<b>Kickof</b> Yds. 38 107 907	f Return Avg. 38.0 35.7 26.7	<b>Lg</b> 38 38 38 63	<b>TD</b> 0 0 0
So	olo A	FR	BP	BFG	E	BXP			

at Cleveland (9/8) Saw action on offense but predominately served as the teams KR/PR on special teams. Returned one kickoff for 34 yards and returned five punts for 96 yards and a touchdown. His 60yard punt return for a touchdown was the first touchdown return of his career and the longest punt return of his career. It was Dallas' first punt return for a touchdown since 2017, when Ryan Switzer had an 83-yard touchdown return against Washington (11/30). The last time Dallas had a punt return for a touchdown in the season opener was in 1992 when Kelvin Martin returned a punt for a touchdown against Washington (9/7). Turpin became the fourth player in Cowboys history to record a punt return touchdown, a rushing touchdown and a receiving touchdown with the team. Only Bob Hayes, Kevin Williams and Wane McGarity have accomplished all three.

0

Career 1

- vs. New Orleans (9/15) Played in his 35th career game where he primarily served as the teams returner, tallying one kickoff return for 35 yards. Also caught two passes for four yards and registered one carry for two yards
- vs. Baltimore (9/22) Tallied career-highs in receptions (three) and receiving yards (51) while recording his fourth career touchdown reception, first of the season.
- at N.Y. Giants (9/26) Served as the team's primary returner on where he fair caught one punt and was a reserve receiver. at Pittsburgh (10/6) Reeled in a career-best four receptions for 50
- yards, the second-most of his career. Added one kickoff return for 38 yards.

#### 42 Deuce Vaughn, RB Games/Starts: 2024-4/0 Career-11/0

	R	ushing			Receiving					
Att.	Yds.	Avg.	Lg	TD	Rec.	Yds.	Avg.	Lg	TD	
Last Game		-	ĪN	ACTIVE			-	-		
<b>2024</b> 7	20	2.9	4	0	2	14	7.0	8	0	
Career 30	60	2.0	13	0	9	54	6.0	11	0	
Punt Returns         Kickoff Returns           No.         Yds.         Avg.         FC         Lg         TD         No.         Yds.         Avg.         Lg           Career										

at Cleveland (9/8) Registered one carry for four yards and saw action on special teams.

vs. New Orleans (9/15) Added four carries for 11 yards and one reception for six yards while seeing limited action on special teams. vs. Baltimore (9/22) Played in his 10th career game where he carried

the ball twice for five yards and added one reception for eight yards. at N.Y. Giants (9/26) Saw limited action on offense and special teams.

at Pittsburgh (10/6) Inactive.

#### 41 Nick Vigil, LB Games/Starts: 2024-4/0 Career-101/53

Last Game	Solo	Tackles Asst –	Tot	Sks/ Yds	Tkl/ Loss	QB Prs	PBU	FF-FR			
2024 Career	0	1 - 172 -		5.0(-22)	16(-56)	10	17	2-5			
Career	<b>No.</b> 3			Lg TD	<b>No.</b> 5	Fumble I Yds. 13	Avg.	Lg TD			
Special Teams Solo Asst – Tot FF FR BP BFG BXP											
Last Game 2024 Career		.2 0		2 23							

- Signed to Dallas' active roster on Oct. 5. at Cleveland (9/8) Elevated from the practice squad and played on both defense and special teams, making his debut in a Cowboys uniform. Made two tackles, one on defense and the other on special teams.
- vs. New Orleans (9/15) Elevated from the practice squad for the second time this season where he saw action on defense and special teams
- vs. Baltimore (9/22) Elevated from the practice squad for the third time where he played on special teams in his 100th career game and notched a special teams tackle.
- at Pittsburgh (10/6) Contributed on special teams.

#### 79 Matt Waletzko, T Games/Starts: 2024-0/0 Career-3/0

at Cleveland (9/8), vs. New Orleans (9/15), vs. Baltimore (9/22), at N.Y. Giants (9/26) and at Pittsburgh (10/6) Inactive.

#### 92 Carlos Watkins, DT Games/Starts: 2024-1/0 Career-73/37

Solo	Tackles Asst –	Tot		ks/ Is	Tkl/ Loss	QB Prs	PBU	FF-FR
Last Game0	2 -	2						
<b>2024</b> 0	2 -	2						
Career73	72 -	145	6.0(	-29)	16(-46)	12	7	1-3
							_	
		rceptio	ns			Fumble F	lecover	ies
No.	Yds.	Avg.	Lg	TD	No.	Yds.	Avg.	Lg TD
Career1	29	29.Ŏ	29t	1	3	0	0.0	ŌΟ

Career .....1 29 29.0 29t 3 0 1

Signed with Dallas on Sept. 18

vs. Baltimore (9/22) Played in his first game back in a Cowboys uniform four days later as a reserve defensive lineman. at N.Y. Giants (9/26) Saw action as a reserve on the defensive line.

at Pittsburgh (10/6) Recorded his first stats as a Cowboy, registering two tackles.

# 91 Tyrus Wheat, DE Games/Starts: 2024-3/0 Career-1 Career-15/0

	<b>ckles</b> Asst – 2 – 3 – 3 –	<b>Tot</b> 4 6 8	Sks/ Yds 0.5(0) 0.5(0) 0.5(0)	<b>Tkl/</b> <b>Loss</b> 1(-1) 1(-1) 1(-1)	<b>QB</b> <b>Prs</b> 3 3 3	PBU	FF-FR
<b>Solo</b> Last Game0 Career0	<b>Asst</b> 1 1	- 'To -	<b>cial Teams</b> ot FF	FR	<b>BP</b> 1	BFG	ВХР

at Cleveland (9/8) Registered two tackles on defense and made one tackle on special teams.

vs. New Orleans (9/15) Primarily played on special teams while also

 vs. Baltimore (9/22) and at N.Y. Giants (9/26) Inactive.
 at Pittsburgh (10/6) Saw a more prominent role on the defensive line when Marshawn Kneeland exited the game early with an injury. Capitalized on his reps, contributing four tackles, half-a-sack, one tackle for lace and threa quarterback processes. loss and three quarterback pressures.

54 Sam Williams, DE Games/Starts: 2024-0/0-IR Career-32/0											
Solo 2024	Tackles Asst –	Tot R	Sks/ Yds ESERVE/IN	Tki/ Loss IJURED-K	QB Prs ínee	PBU	FF-FR				
Career20	19 -	39	8.5(-53)	9(-21)	37	1	2-3				
Scareer	<b>Solo Asst</b> 4 0		ecial Teams Tot FF 4	FR	<b>BP</b> 1	BFG	BXP				

• Tore his ACL in his left knee during a training camp practice. Underwent surgery later in the summer and spent the season on Reserve/Injured.

# 6 Donovan Wilson, S Games/Starts: 2024-5/5 Career-71, Career-71/48

<b>Solo</b> Last Game3 <b>2024</b> 10 Career218	<b>Tackles</b> Asst – 4 – 20 – 114 –	<b>Tot</b> 7 30 332	Ŷ	<b>ks/ ds</b> (-60)	<b>Tkl/</b> Loss 1(-1) 1(-1) 8(-20)	<b>QB</b> <b>Prs</b> 1 17	<b>PBU</b> 2 12	<b>FF-FR</b> 6-5
No. Last Game	Intero Yds. 0 5	0.0 0.8	<b>IS</b> Lg	<b>TD</b>	No. F	Fumble F Yds.		<b>Lg TD</b>
	olo Assi 10 1	Sp	-	Teams FF	_	BP	BFG	вхр

at Cleveland (9/8) Started at safety where he recorded two tackles and a pass breakup.

vs. New Orleans (9/15) Made his 45th career start where he tallied

seven tackles one interception and a pass breakup. vs. Baltimore (9/22) Notched eight tackles, a season high. at N.Y. Giants (9/26) Registered six tackles and one quarterback pressure.

at Pittsburgh (10/6) Recorded seven tackles and one tackle for loss.