

GAME 3

RAVENS vs COWBOYS

SUNDAY, SEPTEMBER 22 at 3:25 PM CT AT&T STADIUM

DELIVERED BY:



QUICK FACTS

Dallas Cowboys (1-1) vs. Baltimore Ravens (0-2)

Regular Season Series Record:

Baltimore leads the series 5-1

Last Meeting:

@ Baltimore 34, Dallas 17, Dec. 8, 2020

Last Meeting in Dallas:

Dallas 27, Baltimore 17, Nov. 20, 2016

Last Cowboys Win:

@ Dallas 27, Baltimore 17, Nov. 20, 2016

Series Streak:

Baltimore has won two of the last three matchups.

★ COWBOYS PR ON TWITTER ★

The official Twitter account of the Dallas Cowboys Public Relations team (@DallasCowboysPR) will provide pertinent stats, information, transactions, game updates and more throughout the week and on gamedays. Follow us for the most up-to-date info related to the Cowboys organization.

TELEVISION & RADIO

FOX SPORTS/FOX 4 DFW

Play-By-Play: Kevin Burkhardt Analyst: Tom Brady Sideline Reporter: Erin Andrews Sideline Reporter: Tom Rinaldi

KMVK-FM 107.5 Mega

Play-By-Play: Victor Villalba Analyst: Luis Perez Sideline Reporter: Carlos Nava

KRLD-FM 105.3 THE FAN

PxP: Brad Sham
Analyst: Babe Laufenberg
Sideline: Kristi Scales

COMPASS MEDIA (National)

Play-By-Play: Kevin Ray
Analyst: Steve Beuerlein

BY THE NUMBERS

25 ha

Since the start of the 2023 season, Dak Prescott has recorded 25-plus completions in 11 games. No other quarterback has more than eight games with 25-plus completions during that span.

36

In their two games this season, the Cowboys have scored a combined 36 points in the first half. Only New Orleans (65) and Arizona (41) have scored more. In 2023 Dallas' 296 first half points led the NFI

50

Brandon Aubrey has made all 13 field goal attempts of 50-or-more yards to start his career, the most in NFL history. Prior to last week's game, he was tied with Blair Walsh, who had made 12 straight to begin his career.

TABLE OF CONTENTS Radio and TV broadcast info 1 Dallas Cowboys media schedule...... 1 Dallas Cowboys OMG info...... 1 Cowboys PR contact info......1 This Week's Uniform Matchup2 Mike McCarthy Facts and Figures 4 2024 Coaching Staff4 Head coach bios5 AT&T Stadium stats and figures 8 Pro Bowl Numbers9 Jake Ferguson......17 Micah Parsons 19-20 Alphabetical Roster......25 Team and Individual Stats......34-42 GxG Starters/Inactives41 GxG Elevations42 Non-Media Guide Bios.......43-59

2024 DALLAS COWBOYS SCHEDULE

DATE	REGULAR SEASON (TV)	KICKOFF
Sun., Sept. 8	@ Cleveland Browns (FOX)	W, 33-17
Sun., Sept. 15	NEW ORLEANS SAINTS (FOX)	L, 19-44
Sun., Sept. 22	BALTIMORE RAVENS (FOX)	3:25 p.m.
Thurs., Sept. 26	@ New York Giants (Prime Video)	7:15 p.m.
Sun., Oct. 5	@ Pittsburgh Steelers (NBC)*	7:20 p.m.
Sun., Oct. 13	DETROIT LIONS (FOX)	3:25 p.m.
Sun., Oct. 20	BYE	
Sun., Oct. 27	@ San Francisco 49ers (NBC)*	7:20 p.m.
Sun., Nov. 3	@ Atlanta Falcons (FOX)	Noon
Sun., Nov. 10	PHILADELPHIA EAGLES (CBS)	3:25 p.m.
Mon., Nov. 18	HOUSTON TEXANS (ESPN)	7:15 p.m.
Sun., Nov. 24	@ Washington Commanders (FOX)	Noon
Thurs., Nov. 28	NEW YORK GIANTS (FOX)	3:30 p.m.
Mon., Dec. 9	CINCINNATI BENGALS (ESPN)*	7:15 p.m.
Sun., Dec. 15	@ Carolina Panthers (FOX)	Noon
Sun., Dec. 22	TAMPA BAY BUCCANEERS (NBC)*	7:20 p.m.
Sun., Dec. 29	@ Philadelphia Eagles (FOX)	3:25 p.m.
Jan. 4/5	WASHINGTON COMMANDERS	TBD

Home Games in BOLD

Game times and television broadcasts are subject to change Select Prime Time games subject to change, Week 18 TBD



★ COWBOYS & AT&T ★



As the title sponsor for the Hispanic Heritage game against the Baltimore Ravens, AT&T will highlight the 2024 AT&T She's Connected by AT&T Small Business winner Aneesa Getaneh, owner of Daisy Medical Institute. Out of over 6K applicants, Aneesa's small business was selected to receive a \$50,000 grant, a year of service from AT&T, and her very own She's Connected episode. Aneesa will be recognized pre-game with a check presentation with a Dallas Cowboys Executive Team member, Kellyn Smith Kenny, Chief Marketing and Growth Officer of AT&T, Lori Lee, Global Marketing Officer & SEVP HR and International - AT&T, Michelle Jordan, Chief Diversity Officer of AT&T and Jennifer Van Buskirk, Executive Vice President and General Manager – Mid Markets Business, AT&T. Special Guest and AT&T Ambassador Diana Flores, star quarterback of Mexico's gold medal-winning Flag Football National Team, will be participating in pregame festivities in the AT&T East Plaza as well as color commentating with Victor Villalba during the game.

\star WHAT TO WATCH FOR IN WEEK 3 \star

DAK PRESCOTT

4

- * With 69 passing yards, Dak Prescott will reach 30,000 career passing yards and become the ninth quarterback in NFL history to reach 30,000 passing yards in his first 117 career games, joining Matthew Stafford, Dan Marino, Kurt Warner, Kirk Cousins, Peyton Manning, Jared Goff, Matt Ryan and Aaron Rodgers.
- * Prescott needs one rush to pass Roger Staubach (410) for the most rushing attempts by a quarterback in franchise history.
- * Prescott's only career matchup against Baltimore was in 2016, a 27-17 Dallas win, where Prescott completed 75.0% of his passes for 301 yards and three touchdowns. With three touchdowns against the Ravens, Prescott will record his 37th career game with three-plus touchdown passes, second in franchise history behind Tony Romo (40).

7

TREVON DIGGS

- Trevon Diggs' next interception will be the 20th of his career. He would become the second-fastest player (50 games) in franchise history to reach 20 interceptions, trailing only Everson Walls (28 games).
- * Sunday will mark Diggs' 50th career game.

15

EZEKIEL ELLIOTT

 Ezekiel Elliott needs 40 yards on the ground to reach 9,000 rushing yards in his career, including his eight-plus seasons with the Cowboys and his one season with New England.

17

BRANDON AUBREY

Brandon Aubrey has made eight field goals in 2024, tied with Richie Cunningham (1997) for the most made field goals through two games in team history. He would need five field goals on Sunday to tie Cunningham, John Carney and John Kasay for the most made field goals through the first three games of a season in NFL history.

87

JAKE FERGUSON

Jake Ferguson has 950 career receiving yards in 34 career games. With 50 receiving yards, Ferguson will become the second-fastest tight end in Cowboys history to reach the 1,000-yard mark, trailing Jason Witten (26 games).

22

CEEDEE LAMB

- CeeDee Lamb has recorded at least 10 receptions in 10 career games. With 10 receptions on Sunday, Lamb would tie Jason Witten (11 games) for the most 10-catch games in Cowboys history.
- Lamb has recorded nine straight games with four-plus receptions and 50-plus receiving yards dating back to last season, the longest active stretch among wide receivers. Michael Irvin is the only Cowboy to produce a streak of more than nine games (11 games, 1991-92).
- Lamb needs one touchdown reception to tie Miles Austin (34) for 10th on the Cowboys all-time receiving touchdowns list.



DALLAS COWBOYS

- Despite seeing their 16-game home winning streak snapped in Week Two, the Cowboys are one-of-two teams without a home loss to an AFC opponent since the start of the 2022 season (Dallas and Philadelphia are both 5-0 at home against AFC teams).
- * Since 2021, the Cowboys are 12-2 the week following a loss, an .857 winning percentage in weeks following a loss that is tied with Buffalo for best in the NFL over the last three-plus seasons.

MIKE McCARTHY

Head Coach

Baker University
Head Coach: 18th Year • NFL: 31st Year • Cowboys: 5th Year



★ WINNING HEAD COACH ★

The Dallas Cowboys named Mike McCarthy the ninth head coach in franchise history on Jan. 5, 2020. Along with 13 years of head coaching experience and 13 additional years as an assistant coach in the NFL, McCarthy came to Dallas with a 125-77-2 regular season coaching record - all with the Green Bay Packers (2006-18).

After a 43-26 record in four seasons with Dallas, he owns the third-most wins (18th all-time) and sixth-highest winning percentage (.619) among qualifying active NFL coaches. His teams have qualified for the postseason 12 times, won six NFC North Division titles and two NFC East titles, made four NFC Championship Game appearances and took home a Super Bowl XLV championship.

Most Regular Season Wins by Active Head Coach

Coach	Years	Won	Loss	Tied	Pct	
Andy Reid	1999-2024	260	144	1	.643	
Mike Tomlin	2007-2024	175	100	2	.635	
Mike McCarthy	2006-2024	168	103	2	.619	
Sean Payton	2006-2024	160	100	0	.615	
John Harbaugh	2008-2024	160	101	0	.613	

★ 2024 ASSISTANT COACHES ★

Booth (B); Sideline (S) OFFENSE

Brian Schottenheimer (S)Offensive Coordinator
Jeff Blasko (B)	Run Game Coord./Running Backs
Ramon Chinyoung Sr.	(S) Asst. Offensive Line/Quality Control
Ryan Feder (B)	Asst. Quarterbacks/Game Management
	Offensive Asst./Minority Fellowship
Chase Haslett (B)	Pass Game Specialist
Robert Prince (S)	Pass Game Coordinator/Wide Receivers
Steve Shimko (B)	Offensive Asst./Quality Control
Eric Simonelli (S)	Head Coach Asst./Quality Control
	Offensive Line
	Quarterbacks
	Tight Ends
(-)	

	DEFENSE
Mike Zimmer (S)	Defensive Coordinator
Greg Ellis (B)	Asst. Defensive Line/Quality Control
Cristian García (B)	Asst. Defensive Backs/Quality Control
Paul Guenther (S)	Defensive Run Game Coordinator
Al Harris (S)	Asst. Head Coach/Defensive Backs
Cannon Matthews (S)	Safeties
Scott McCurley (S)	Linebackers
	Asst. Linebackers/Quality Control
Jeff Zgonina (S)	Defensive Line

SPECIAL TEAMS

John Fassel (S	5)	Special Tea	ms Coordinator
	t´(S)		

STRENGTH AND CONDITIONING/OPERATIONS

Harold Nash Jr. (S	S)Strength and Conditioning Coordinator
Cedric Smith (S).	Asst. Strength and Conditioning
	Asst. Strength and Conditioning
Braylon Tatum (S)Markus Paul Strength and Conditioning Intern
luctin Rudd (S)	Coaching Operations Manager/Football Analytics

\star TOP OF THE LINE \star

In 2024 Mike McCarthy's Cowboys rank at the top of the league in several key categories:

T-4th

Interceptions (three)

7th

Points-Per-Game (26.0)

9th

Passing Yards-Per-Game (224.0)

+1

Turnover Differential - T-9th in the NFL

★ McCARTHY'S RECORD WHEN... >

Below is a look at Mike McCarthy's head coaching record under several different circumstances:

everal different circumstances:	
Regular season 168-103-2 Postseason 11-11 Overall 179-114-2	
Regular	Post
September 37-21-1 October 44-20 November 33-37-1 December 48-21	
January6-4 February	10-11 1-0
Playing at home	5-5 6-6 2-2 4-1
Thursday 15-8 Saturday 4-1 Sunday 138-83-2 Monday 11-10 Tuesday 0-1	3-2 7-9 1-0
Playing against the NFC East32-17 Playing against the rest of the NFC114-68-2 Playing against the AFC41-30	5-2 5-9 1-0
Playing on grass surface	8-7 3-4
Post Bye 12-5 Post Bye Home 5-1 Post Bye Road 7-4	
When scoring 30-plus points97-10 When team scores first	7-3 5-2 10-2

\star McCarthy's head coaching record and coaching experience \star

	Regular Season						Postseason			
Year	Team W	Ľ	Т	Pct.	Result	W	L	Pct.	Result	
2006	Green Bay 8	8	0	.500	2nd NFC North					
2007	Green Bay 13	3	0	.813	1st NFC North	1	1	.500	NFC Championship Game	
2008	Green Bay6	10	0	.375	3rd NFC North					
2009	Green Bay11	5	0	.688	2nd NFC North	0	1	.000	Wild Card Game	
2010	Green Bay 10	6	0	.625	2nd NFC North	4	0	1.000	Super Bowl XLV	
2011	Green Bay 15	1	0	.938	1st NFC North	0	1	.000	Divisional Game	
2012	Green Bay11	5	0	.688	1st NFC North	1	1	.500	Divisional Game	
2013	Green Bay 8	7	1	.531	1st NFC North	0	1	.000	Wild Card Game	
2014	Green Bay 12	4	0	.750	1st NFC North	1	1	.500	NFC Championship Game	
2015	Green Bay 10	6	0	.625	2nd NFC North	1	1	.500	Divisional Game	
2016	Green Bay 10	6	0	.625	1st NFC North	2	1	.667	NFC Championship Game	
2017	Green Bay 7	9	0	.438	3rd NFC North					
2018	Green Bay 4	7	1	.375						
2020	Dallas6	10	0	.375	3rd NFC East					
2021	Dallas12	5	0	.714	1st NFC East	0	1	.000	Wild Card Game	
2022	Dallas12	5	0	.714	2nd NFC East	1	1	.500	Divisional Game	
2023	Dallas12	5	0	.714	1st NFC East	0	1	.000	Wild Card Game	
2024	Dallas1	1	0	.500		0	0	.000		
Total	s 168	103	2	.619		11	11	.500		

Year	Position, Team
1987-88	Graduate Assistant, Fort Hays State
1989-91	Graduate Assistant, Pittsburgh
1992	Wide Receivers, Pittsburgh
	Offensive Quality Control, Kansas City Chiefs
1995-98	Quarterbacks, Kansas City Chiefs
1999	Quarterbacks, Green Bay Packers
2000-04	Offensive Coordinator, New Orleans Saints
2005	Offensive Coordinator, San Francisco 49ers
2006-18	Head Coach, Green Bay Packers
2020-24	Head Coach, Dallas Cowboys

Totals	168	103	2	0.619
Washington	7	6	0	0.538
Tennessee	2	2	0	0.500
Tampa Bay	3	4	0	0.429
Seattle	6	5	0	0.545
San Francisco	6	3	0	0.667
Pittsburgh	0	4	0	0.000
Philadelphia	9	5	0	0.643
N.Y. Jets	3	1	0	0.750
N.Y. Giants	11	3	0	0.786
New Orleans	3	5	0	0.375
New England	3	3	0	0.500
Minnesota	18	9	2	0.667
Miami	3	2	0	0.600
Las Vegas	3	1	0	0.750
LA Rams	7	3	0	0.700
LA Chargers	5	0	0	1.000
Kansas City	2	2	0	0.500
Jacksonville	2	2	0	0.500
Indianapolis	2	2	0	0.500
Houston	3	1	0	0.750

McCarthy vs. NFL (Reg. Season)

2 0

3 0

0

2 0

1 0

PCT

0.375

0.556

0.500

0.400

0.625

0.731

0.600

0.800

0.625

0.500

0.741

0.000

W L

3 5 0

5 4 0

2

5 3 0

19

3

5 3 0

2 2 0

20 7 0

0 1 0

Team

Arizona

Atlanta

Buffalo

Carolina

Chicago

Cincinnati

Cleveland

Dallas

Denver

Detroit

Green Bay

Baltimore

* HEAD COACHES *

MIKE McCARTHY (168-103-2, 18th Year, 43-26 with Dallas)

The Dallas Cowboys named Mike McCarthy the ninth head coach in franchise history on Jan. 8, 2020, and he has led the franchise to three consecutive playoff appearances for the first time since 1991-96. He also won 12 games in each of the last three seasons, the first time Dallas posted three consecutive 12-win seasons since 1993-95. The Cowboys 37 regular season wins since 2021 are the second-most in the NFL during the last three years, trailing only Kansas City (39).

McCarthy is in his 18th year as a head coach - 13 with Green Bay and four with Dallas - along with 13 years as an assistant coach in the NFL, including six as an offensive coordinator.

As a head coach, McCarthy has racked up a 168-103-2 regular season coaching record, and he owns the third-most wins (18th all-time) among active NFL coaches. His teams have qualified for the postseason 12 times, won six NFC North Division titles, two NFC East titles, made four NFC Championship Game appearances and took home a Super Bowl XLV championship held at AT&T Stadium in Arlington, Texas, following the 2010 NFL season.

In 2023 McCarthy led the charges of a team that finished 12-5 for the third straight season. En route to the team's third straight playoff berth, the Dallas offense led the league in points-per-game (29.9) while the Cowboys finished with a +10 turnover differential for the third consecutive season. During his time in Green Bay, McCarthy was known as a prolific offensive mind and the primary play-caller for the Packers. McCarthy's offense finished fourth in the NFL in total offense and third in points-per-game through his 14-year stint with the club.

McCarthy is only the fourth head coach in NFL history to lead a single franchise to eight-or-more consecutive playoff appearances, joining Tom Landry, Chuck Noll and Bill Belichick. Those eight appearances from 2009-16 were more than the rest of the NFC North Division combined over that span (Minnesota, three; Detroit, three; Chicago, one).

McCarthy's nine playoff appearances overall are the most by a Packers coach since the NFL postseason began in 1933, and he guided the Packers to a franchise-record fourth consecutive division title in 2014. With the victory over Dallas in the 2016 playoffs, McCarthy surpassed Vince Lombardi and Mike Holmgren for the most playoff victories in team history (10).

JOHN HARBAUGH (160-101, 17th Year)

John Harbaugh, who is in his 17th year with Baltimore, was named the third Ravens head coach on January 17, 2008. His 17-year tenure marks the second-longest head coach tenure in the NFL behind only Mike Tomlin - 18 years in Pittsburgh

NFL, behind only Mike Tomlin - 18 years in Pittsburgh.
The 2019 NFL Coach of the Year has led the Ravens to the playoffs in 11 of his 16 previous seasons (2008-12, 2014, 2018-20, and 2022-23). Harbaugh captured the second championship in franchise history, edging the San Francisco 49ers 34-31 in Super Bowl XLVII.

Since Harbaugh's 2008 arrival, the Ravens have posted the NFL's third-most victories (172, including playoffs). Baltimore's 12 playoff wins since 2008 tie Green Bay for the NFL's fourth-most during that span, trailing only Kansas City (16), New England (16) and San Francisco (13).

Over the course of his 17-year tenure, Harbaugh's defenses have allowed the league's fewest overall touchdowns (527) and the fewest points-per-game (19.0).

In 2019, Harbaugh's offense also set a precedent, becoming the first team ever to average 200 passing yards and 200 rushing yards-per-game in a season. The 2019 Ravens finished first in points (33.2) and rushing yards-per-game (206.0 - franchise record) while finishing second in total yards (407.6).

Prior to his time in Baltimore, Harbaugh began his NFL career in Philadelphia, serving as the Eagles special teams coordinator (1998-2006) and secondary coach (2007). The Eagles special teams elevated from 29th to first in league under his leadership.

Harbaugh found his coaching start in college football, first as a graduate assistant for his father, Jack Harbaugh, at Western Michigan. Then, he spent a year at Pittsburgh as the tight ends coach before an eight-year stint at Cincinnati (1989-96), where he coached special teams, tight ends, outside linebackers and running backs.

Harbaugh also served as recruiting coordinator for the Bearcats, recruiting 27 starters and coaching both the NCAA's top-two returners, Robert Tate (34.3 kickoff return average in 1995) and Chris Hewitt (31.5 kickoff return average in 1993).

Harbaugh, a Toledo, Ohio native, won the Football Scholar Athlete award at Miami (OH) as a defensive back for the RedHawks.

★ 2024 DRAFT PICKS ★

The Dallas Cowboys had nine total picks in the 2024 NFL Draft. Below is a snapshot of Dallas' 2024 Draft Class:

2024 Draft Choices

	D. (#) (29)	PLAYER Tyler Guyton	POS. T	COLLEGE Oklahoma
		Detroit along with a third r		
		round choice in		
2.	(56)	Marshawn Kneeland	DE	Western Michigan
	(73)			Kansas State
Cho	oice from	Detroit along with a first ro	ound choi	ice in 2024 for a third
		round choice in		
3.	(87)	Marist Liufau	LB	Notre Dame
	(174)	Caelen Carson	CB	Wake Forest
6.	(216)	Ryan Flournoy	WR	SE Missouri State
	(233)	Nate Thomas*	G/T	Louisiana
7	(244)	Justin Rogers	DT.	Auburn
Ι.	(244)	Justiii Nogers	וט	Aubuili

Six of Dallas' eight draft picks made the initial 53-man roster in 2024, the first time since 2019 that Dallas had multiple draft picks fail to make the initial roster.

bold indicates making 53-man roster; *Reserve/Injured

The Cowboys had one undrafted free agent make the roster in 2024 - tight end Brevyn Spann-Ford. Dallas has seen at least one of its undrafted free agents make the initial 53-man roster for all five of McCarthy's seasons in Dallas.

★ ROSTER MAKEUP ★

Over the last 10 seasons, the Cowboys opening-day 53-man roster has been constructed with an average of 84.1% veteran players and 15.9% rookies:

ŀ	Season	Vet%	Rookie%	_I Season	Vet%	Rookie%
2	2024	86.8%	13.2%	2019	88.7%	11.3%
2	2023	79.2%	20.8%	2018	84.9%	15.1%
12	2022	77.4%	22.6%	2017	86.8%	13.2%
12	2021	83.0%	17.0%	2016	86.8%	13.2%
2	2020	81.1%	18.9%	2015	86.8%	13.2%

★ NFL TOP 💯 ★

NFL Media released its annual Top 100 list, voted on by NFL players, to identify the best in the league heading into the 2024 season. Dallas had five players make this year's Top 100 list, tied for fourth in the league. CeeDee Lamb was the highest ranked Cowboy at No. 13, up 21 spots from his No. 34 ranking in 2023. Below is the list of Cowboys who made the NFL Top 100:

Dallas Cowboys, 2024 NFL Top 100								
Player F	Rank	Player	Rank					
WR CeeDee Lamb	13	CB DaRon Bland	31					
QB Dak Prescott	16	G Zack Martin	53					
DE Micah Parsons	17							

Dallas' five players tied for the fourth-most in the league. San Francisco led the pack with nine. Below are the teams with the most players on the 2024 NFL Top 100 list:

Most Players by Team, 2024 NFL Top 100								
Team	Players	Team .	Players					
San Francisco 49ers	9	Baltimore Ravens	5					
Miami Dolphins	8	Detroit Lions	5					
New York Jets	6	Philadelphia Eagles	5					
Dallas Cowboys		' "						

★ 2024 TEAM CAPTAINS ★

The Dallas Cowboys select three team captains weekly throughout the season, as chosen by the team prior to that week's game. Below are the captains from each week of the 2024 season:

2024 Dallas Cowboys Captains

Week 1 - at Cleveland	Week 2 - vs. New Orleans
OffenseDak Prescott	Offense CeeDee Lamb
DefenseDeMarcus Lawrence	Defense Jourdan Lewis
Special TeamsC.J. Goodwin	Special Teams Markquese Bell

★ ADDING EXPERIENCE ★

At the start of 2024 free agency, the Cowboys added two outside free agents before adding multiple key veterans later in the spring and deep into training camp. Overall, the Cowboys added 79 years of experience and 10 combined Pro Bowls to their 53-man roster and practice squad heading into the regular season.

Below is a list of Dallas' 2024 free agent additions that made the initial 53-man roster or practice squad:

External Free Agent, Date Eric Kendricks, 3/15 Ezekiel Elliott, 4/29		Exp 10 9	Pro Bowls 1 3
*Kelvin Harmon, 7/27		3	-
*Darius Harris, 8/6	LB	4	-
*Nick Vigil, 8/6	LB	9	-
*Carl Lawson, 8/18	DE	8	-
Linval Joseph, 8/27		15	2
*Dalvin Cook, 8/29	RB	8	4
*denotes practice squad			
Acquired via trade, Date			
Andrew Booth (Min), 8/9 Jordan Phillips (NYG), 8/15	CB	3	-
Jordan Phillips (NYG), 8/15	DT	10	
		79 years	10

★ WINNING TRADITION ★

The Dallas Cowboys currently own the league's highest all-time regular season winning percentage by current NFL teams:

Highest Win Pe	rcentage	- NFL R	egular	Season
Team	W	L	Ť	Pct.
Dallas	563	414	6	.576
Green Bay	800	599	38	.571
Baltimore		196	1	.566
Chicago	794	635	42	.556
New England	542	434	9	.555

^{*} Since 1972, ties have been calculated as half-win and half loss. Prior to 1972 tie games were ignored in calculating a team's winning percentage. Ties since 1972: Dallas (0), Miami (1) Chicago (1), Green Bay (6).

\star ALL-TIME STAT COMPARISON \star

This week's game marks the seventh game between Dallas and Baltimore. Below is a brief look into the stats of the series:

	TEAM TOTALS	Davana
	<u>Cowboys</u>	<u>Ravens</u>
Wins	1	5
Points	10	172
Total Net Yards	2,027	1,838
Net Rushing Yards	697	761
Net Passing Yards		1,077

SINGLE-GAME TEAM-HIGHS Cowboys 12/8/20 10/14/12 Total Net Yards481 10/14/12 479 11/19/00 Net Rushing Yards.......227 Net Passing Yards.......299 10/14/12 12/8/20 294 11/20/16 230 10/14/12

SINGLE-GAME INDIVIDUAL HIGHS <u>Cowboys</u> Passing Yards

301 - D. Prescott 11/20/16 269 - J. Flacco 11/20/16 **Rushing Yards**97 - E. Elliott 11/20/16 187 - J. Lewis 11/19/00

Receiving Yards95 - D. Bryant 10/14/12 101 - S. Sharpe 11/19/00

PLAYER HIGHLIGHTS VS. BAL

Brandin Cooks – Caught seven passes for 127 yards (18.1 avg) in two games against Baltimore with Houston and the LA Rams. In the last meetup in 2020, tallied five receptions for 95 yards (19.0).

Ezekiel Elliott - Notched 174 yards in 43 attempts across two meetups with the Ravens. Carried the ball 18 times for 77 yards (4.3) in the last game against Baltimore in 2020.

Eric Kendricks - Registered 38 tackles and five tackles for loss across three games against Baltimore with Minnesota (twice) and LA Chargers (once). In 2023 with the Chargers, tallied seven tackles and a tackle for loss.

Jourdan Lewis - In his last faceoff against the Ravens in 2020, recorded five tackles and a tackle for loss.

Dak Prescott - Completed 27-of-36 passes (75.0%) for 301 yards and three touchdowns as a rookle in his last game against Baltimore in 2016. Did not see action in Dallas' last matchup with the Ravens in 2020 due to an ankle injury earlier in the season.

2024 STAT COMPARISON *

(league ranking)								
, ,	Cowboys	<u>Ravens</u>						
Record	1-1	0-2						
Scoring Avg. (NFL rank)	26.0 (7)	21.5 (14t)						
Opp. Scoring Avg. (NFL rank)		26.5 (28)						
Total Off. (NFL rank)		417.5 (1)						
Rushing Off. (NFL rank)	85.0 (25)	168.0 (7)						
Passing Off. (NFL rank)		249.5 (4)						
Total Def. (NFL rank)		306.5 (15)						
Rushing Def. (NFL rank)		49.5 (1)						
Passing Def. (NFL rank)		257.0 (32)						
Kickoff Return Avg		23.0 (24t)						
Punt Return Avg	19.2 (2)	9.0 (14t)						
Turnover Margin	+1 (9t̀) ′	0 (14t)						
Penalties	15 (11t)	18 (3)						
Penalty Yards		173 (2)						

\star Dallas VS. AFC \star

The Dallas Cowboys record against opponents in the AFC is 114-90 since the NFL merger in 1970, tied for the second-most wins and second-best win percentage (.559) by an NFC club. This is Dallas' second game against the AFC in 2024:

NFC Team With Most W	ins Vs. Al	FC - Sir	
Team W	L	Т	Win%
San Francisco 115	96	0	.545
Philadelphia114	87	3	.566
Dallas114	90	0	.559
St. Louis/L.A Rams 106	102	0	.510
Minnesota104	101	0	.507

^{*}Seattle has 193 wins against AFC since 1970, but the team was a member of the AFC from 1977-2001.

THE NORTH FACE \star

By virtue of the NFL schedule, the Dallas Cowboys face the AFC North this season. All time, Dallas holds a 43-43 record against teams from the AFC North - the only division in which Dallas does not having a winning record against. The Cowboys lost three of the four matchups against the AFC North in 2020, but have won three straight since, two against the Cincinnati Bengals and the season opener at Cleveland (9/8).

Below is a look at Dallas' all-time record and current streaks against the AFC North:

Dallas vs. AFC North

					Current	
Team	W	L	Т	Win%	Streak	
Cincinnati1	10	4	0	.714	W5	
Pittsburgh1	17	16	0	.515	L1	
Cleveland1	15	18	0	.438	W1	
Baltimore	. 1	5	0	.167	L1	
Div. Totals4	13	43	0	.500	W3	_

★ SERIES HISTORY

Dallas and Baltimore have squared off six times, with the Ravens holding a 5-1 record. Below is a look at the outcome each of those six games:

		Dal				Dal	
Date	Loc.	W/L	Score	Date	Loc.	W/L	Score
11/19/00	Bal	L	0-27	10/14/12	Bal	L	29-31
11/21/04	Bal	L	10-30	11/20/16	Dal	W	27-17
				12/8/20			

INSIDE THE SERIES HISTORY

The series between the Dallas Cowboys and Baltimore Ravens has been a rare occurence. In total, the clubs have met six times.

In the six games of the series there have been:

- Four games decided by double digits
- Two games decided by three-or-more touchdowns
- One game decided by less than a touchdown
- A four-game winning streak by Baltimore longest series
- A three-point win by Dallas (11/20/16) only series win A 27-point loss by Dallas (11/19/00) biggest series loss
- Thirty-four points scored by Baltimore (12/8/20) most points of the series
- Only one game at AT&T Stadium (11/20/16 Cowboys win)
 - 107 points scored by Dallas, 172 allowed

FIRST TIME, LAST TIME

The first time these two clubs met, the Cowboys traveled to Baltimore for the first time in franchise history, carrying a 4-6 record. Dallas could not improve, as they were shutout 0-27 in front of 69,416 fans.

The last time these two teams met was Dec. 8, 2020 at M&T Bank Stadium. The Cowboys fell to the Ravens 17-34. After a COVID-19 breakout delayed a couple of Baltimore's games, the two clubs faced off on a Tuesday night, the franchise's first and only game on a Tuesday.

DATING GAME ★

This week's game against Baltimore is being played on Sept. 22. In the 64-plus years of Cowboys football, there have been eight Sept. 22 games. The Cowboys are 5-3 on Sept. 22. Dallas' first Sept. 22 game was in 1963 against Cleveland, and its last was in 2019 against Miami.

l		Opp	Dal		I	Opp	Dal	
l	Date	Loc.	W/L	Score	Date	Loc.	W/L	Score
l	9/22/63	Cle	L	24-41	9/22/96	@Buf	L	7-10
l	9/22/68	Cle	W	28-7	9/22/02	@Phi	L	13-44
l	9/22/85	Cle	W	20-7	9/22/13	StL	W	31-7
l	9/22/91	@Pho	W	17-9	9/22/19	Mia	W	31-6

BOYS OF SEPTEMBER

Over the last decade (2015-24), Dallas is one-of-seven teams to have a winning percentage of at least .600 through the season's first month. The Cowboys have the seventh-highest winning percentage in September within the last decade:

Highest Win Percentage in September - 2015-24

Team W Kansas City 23 Green Bay 23 LA Rams 20 New England 20	L	Т	Win%	Team W	L	Т	Win%
Kansas City 23	7	0	.767	Buffalo20	11	0	.645
Green Bay 23	9	1	.712	Philadelphia18	11	1	.617
LA Rams 20	11	0	.645	Dallas19	12	0	.613
New England 20	11	0	.645				

igstar home is where the TDS are γ

Dak Prescott has proven to be one of the top quarterbacks in the league when playing at home. Since he entered the league in 2016, Prescott's 137 total touchdowns (119 passing, 18 rushing) at AT&T Stadium are the most combined passing and rushing touchdowns at home during that span:

Passing and Rushing Touchdowns at Home - NFL Since 2016

Player	Gms	PassTD	RushTD	TotTD	
Dak Prescott	59	119	18	137	
Russell Wilson	60	124	7	131	
Tom Brady	54	118	6	124	
Kirk Cousins	61	116	7	123	
Aaron Rodgers	53	114	7	121	
Josh Allen	49	87	27	114	

Overall, Dallas has scored 229 touchdowns in 65 games at home versus 160 touchdowns in 65 games on the road since 2016. Dallas' 229 home touchdowns lead the NFL over that span:

Overall Touchdowns at Home Since 2016 - NFL

Team	Games	TD	TD/G	Pts/G
Dallas	65	229	3.52	30.2
New Orleans	65	211	3.25	27.7
Buffalo	66	201		25.8
Kansas City	66	194	2.94	26.0
Baltimore		194	2.94	26.6

★ HOME COOKING ★

Since AT&T Stadium opened in 2009, Dallas has posted a 74-48 regular season record at home. Since Head Coach Mike McCarthy arrived in 2020, the Cowboys have utilized their home field advantage, going 25-9 at AT&T Stadium, the fourth-most home wins in the NFL since 2020:

NFL Team Home Wins Since 2020

Team	Games	W	L	Т	Win %			
Buffalo	35	28	7	0	.800			
Kansas City	36	27	9	0	.750			
Green Bay	34	26	8	1	.765			
Dallas		25	9	0	.735			
Miami	36	25	11	0	.694			

★ POINT MEN AT HOME ★

Dallas lit up the 175-foot scoreboard at AT&T Stadium in 2023, as it led the NFL with 37.4 points-per-game at home. The Cowboys scored 299 total points at home, a single-season franchise record and the fifth-most home points in a single NFL regular season:

Points at Home in a Season - NFL History

Team, Season	Pts	Team, Season	Pts
New Órleans, 2011			316
Green Bay, 2011*	. 321	Dallas, 2023*	299
Green Bay 2014*	318	•	

^{*}Head Coach Mike McCarthy coached three of the five teams.

★ HISTORIC AT HOME ★

In addition to an undefeated record at AT&T Stadium in 2023, Dallas put up historic numbers at home. Dallas scored at least 30 points in seven of its eight home games this season, becoming the first team in NFL history to score 30-plus points in seven home games in a season:

30-Point Games at Home in a Se	eason - NF	L History
Team, Season	Gms	PtDiff
Dallas Cowboys, 2023	7	+172
Tampa Bay Buccaneers, 2021	6	+114
New England Patriots, 2007	6	+141

The Cowboys scored at least 40 points in four consecutive home games (LAR, 10/29/23 - Sea, 11/30/23), becoming the third team in the Super Bowl era with a four-game streak of 40-plus points, joining the 2014 Cincinnati Bengals and 2000 St. Louis Rams

★ AT&T STADIUM RECORD...

The Dallas Cowboys are in their 16th regular season calling AT&T Stadium home. Dallas' first game at the venue was on Sept. 20, 2009 - a 31-33 loss to the N.Y. Giants. The club's first win came a week later with a 21-7 decision over Carolina.

came a week later with a 21-7 decision over Carolina.

Dallas was 8-0 at AT&T Stadium in 2023, and before losing to New Orleans in Week 2 of 2024, they held a 16-game win streak at home, the second-longest home win streak in franchise history (18 from 1979-81). Dallas joined the New England Patriots as the only teams since 2000 to win at least 16 straight regular season home games. Below is a breakdown of the club's record at AT&T Stadium.

Re Po Ov	gular se stseasoi erall	aso n	n		74-48 3-3 77-51		
Novembe Decembe	r r				20-16 18-9		-3
						1 2	-3 -0
Saturday. Sunday					2-2 59-33	2	-0 -3
Fully close Fully oper Roof oper Roof close	ed stadion stadiur doors ed, door	um . n clos	sed		50-29 12-11 2-5 10-3	3	-3
			FC East FC (non- FC	-NFC East)			-0 -3
Team	W	L	Team-l Pct	oy-team Team	W	L	Pct
Arizona Atlanta Baltimore Buffalo Carolina Chicago	3 1 1	3 1 0 1 1 2	.000 .750 1.000 .500 .667	Minnesot New Eng New Orle N.Y. Giar N.Y. Jets Philadelp	land1 eans2 nts10 1	1 1 3 5 1 6	.500 .500 .400 .667 .500

Pittsburgh.....1 Cincinnati.....2 1.000 .500 Cleveland.....1 San Francisco...1 .500 .500 Denver0 .000 Seattle.....3 .600 1 .833 Tampa Bay.....3 .750 Detroit5 Green Bay.....0 .000 Tennesseé0 .000 Houston2 Indianapolis2 1.000 Washington..... 11 .733 1.000 Jacksonville1 500 **Postseason** Kansas City.....1 1.000 Detroit1 1.000 LA Chargers.....0 2 .000 Green Bay.....0 2 .000 Philadelphia1 ō 1.000 LA Rams4 .800 Las Vegas.....2 Seattle.....1 .667 1.000 Miami2 1.000 San Francisco...0 .000

Dallas finished 2023 with an 8-0 record at AT&T Stadium in 2023. It marked just the fourth time in franchise history that Dallas went undefeated at home, joining the 1980, 1981 and 1969 teams.

Undefeated Seasons at Home - Dallas Cowboys

Season	Wins	Consec. Wins	Home Record	
2023	8	8	8-0	
1981	8	8	8-0	
1980	8	8	8-0	
1969	6	4	6-0-1	

THE DALLAS COWBOYS - A CHAMPIONSHIP TRADITION \star

SUPER BOWL CHAMPIONSHIPS

6
6
5
5
4
4
3
3
3
3

POSTSEASON **GAMES**

DALLAS COWBOYS.	67
Pittsburgh Steelers	64
Green Bay Packers	63
San Francisco 49ers	62
New England Patriots	59
StL/LA Řams	
Minnesota Vikings	52

SUPER BOWL APPEARANCES

New England Patriots	11
DALLAS COWBOYS	8
Pittsburgh Steelers	8
Denver Broncos	
San Francisco 49ers	8
Kansas City Chiefs	6
Green Bay Packers	
Miami Dolphins	
New York Giants	
Oakland Raiders	5
Washington Commanders	5
-	

CONSEC. POSTSEASON APPEARANCES

New England Patriots (2009-19)1
DALLAS COWBOYS (1975-83)
Indianapolis Colts (2002-10) 9
DALLAS COWBOYS (1966-73)
Pittsburgh Steelers (1972-79)8
Los Angeles Rams (1973-80) 8
San Francisco 49ers (1983-90)8

POSTSEASON **VICTORIES**

San Francisco 49ers	38
New England Patriots	37
Green Bay Packers	37
DALLAS COWBOYS	. 36
Pittsburgh Steelers	36
StL/LA Řams	
Oak/LV Raiders	25
New York Giants	25
Philadelphia Eagles	25

CONSECUTIVE WINNING SEASONS

DALLAS COWBOYS (1966-85)	
New England Patriots (2001-19)	.19
Oakland Raiders (1965-80)	16
San Francisco 49ers (1983-98).	16
Chicago Bears (1930-44)	15
Green Bay Packers (1934-47).	.14

POSTSEASON APPEARANCES

DALLAS COWBOYS	. 36
Green Bay Packers	36
Pittsburgh Steelers	34
New York Giants	
Cle./StL/LA Rams	32
Minnesota Vikings	31
Philadelphia Eagles	
Indianapolis Colts	29
San Francisco 49ers	
New England Patriots	28
Chicago Bears	

ALL-TIME REGULAR SEASON WINNING %

DALLAS COWBOYS	0.576
Green Bay Packers	0.571
Baltimore Ravens	0.566
Chicago Bears	0.556
New England Patriots.	0.555
Miami Dolphins	0.554
Kansas City Chiefs	0.549

	46 SONS OR-BE	OF ETTER	POSTS APPEA	36 SEASON RANCES	20 DIVIS TITI	SION	CHAM GAME	FINA	SHIP LIST		C ONSHIPS	5 SUPER CHAMPIO	BOWL
1965 1966 1967 1968 1969 1970 1971 1972 1973 1974 1975 1976 1977 1978 1980 1981	1982 1983 1984 1991 1992 1993 1994 1995 1996 1998 2003 2005 2006 2007 2008	2009 2011 2012 2013 2014 2016 2017 2018 2019 2021 2022 2023	1966 1967 1968 1969 1970 1971 1972 1973 1975 1976 1977 1978 1980 1981 1982 1983	1991 1992 1993 1994 1995 1996 1998 1999 2003 2006 2007 2007 2009 2014 2016 2018 2021 2022	1966 1967 1968 1969 1970 1971 1973 1976 1977 1978 1979 1981 1985	1992 1993 1994 1995 1996 1998 2007 2009 2014 2016 2018 2021 2023	1966 1967 1970 1971 1972 1973	1975 1977 1978 1980 1981 1982	1992 1993 1994 1995	1970 1971 1975 1977 1978	1992 1993 1995	1971 1977	1992 1993 1995



PRO BOWL COWBOYS

Over the last decade, Dallas has selected 15 players in the NFL Draft that have gone on to make at least one Pro Bowl - the most in the NFL over that span. Baltimore has selected the second-most with 12 Pro Bowl draft picks since 2014. Since 1989 Dallas has sent 61 different players to the Pro Bowl, and of those, Dallas drafted 43.

COWBOYS PRO BOWL DRAFT PICKS SINCE 2014 (BY YEAR DRAFTED)

2014: Zack Martin (9)*

2014: DeMarcus Lawrence (4)

2015: Byron Jones (1)*

2016: Dak Prescott (3) 2016: Ezekiel Elliott (3)*

2016: Jaylon Smith (1)

2018: Leighton Vander Esch (1)*

2019: Tony Pollard (1)

*First round picks



2020: Tyler Biadasz (1)

2020: Trevon Diggs (2) 2020: CeeDee Lamb (3)*

2021: Micah Parsons (3)*

2022: DaRon Bland (1)

2022: Jake Ferguson (1)

2022: Tyler Smith (1)*

DAK PRESCOTT NOTES



All-Time Ranks - Cowboys QBs

- Completion Pct. (67.0%)

- Passing Touchdowns (204)

- **Passing Yards** (29,931) - Attempts (3,944)

- Completions (2,641)

- Total Wins (74)

PLAY ACTION MAESTRO

On play action passes in 2024, Prescott has completed 10-of-13 attempts (76.9%) for 128 yards, one touchdown and zero interceptions. Per NFL's Next Gen Stats, Prescott's 132.9 passer rating on play action passes lead the NFL in 2024:

Passer Rating on Play Action - NFL 2024

Player	Rating	1	Player	Rating
Dak Prescott	132.9		Gardner Minshew	122.8
Baker Mayfield	128.2		Matthew Stafford	121.9
Lamar Jackson			Tua Tagovailoa	121.9
Derek Carr	122.9		Trevor Lawrence	118.3

* QUICK DRAW DAK

Per PFF, Dak Prescott recorded an average time to throw of 2.34 seconds-per-dropack in the Week 1 win at Cleveland (9/8). the fastest among starting quarterbacks in Week 1.
Overall in 2024, Prescott is averaging 2.61 seconds-per-drop-

back, tied for sixth in the league:

Average Time To Throw - Per Dropback 2024

Player	Avg Release	Player [']	Avg Release
Tua Tagovailoa,		Dak Presco	ott, Dal 2.61
Aaron Rodgers,	NYJ 2.38	Patrick Mah	omes, KC2.61
Geno Smith, Se	a2.49	Jordan Love	, GB2.61
Jared Goff, Det		Kirk Cousins	, Atl2.68
Malik Willis, GB	2.58		•

PRESSURE IS PRIVELEGE

When opponents bring five-or-more pass rushers in 2024, Dak Prescott has completed 78.6% of his passes for 144 yards and two touchdowns, a 149.1 passer rating against the blitz that ranks second in the NFL, per Pro Football Focus:

Passer Rating Against the Blitz - NFL 2024

QB, Team		Att	Comp%	TD	INT	Rtng
Derek Carr, NO	4	6	66.7%	2	0	149.3
Dak Prescott, Dal	11	14	78.6%	2	0	149.1
Kyler Murray, Ari	12	10	83.3%	1	0	132.3
Baker Mayfield, TB	8	5	62.5%	1	0	130.2

Prescott's 78.6 completion percentage against the blitz in 2024 is also second in the NFL, trailing only Kyler Murray (83.3%). Prescott led the league in completion percentage against the blitz in 2023 (60.1%).

DAK TO THE FUTURE

Now in his ninth pro season, Dak Prescott ranks first in completion percentage (67.0%), second in passing touchowns (204), third in completions (2,641), attempts (3,944), passing yards (29,931) and fourth in wins (74) in team history:

Dallas Cowboys All-Time QB Chart

WINS AS STARTER Troy Aikman 94 Roger Staubach 85 Tony Romo 78 Dak Prescott 74 Danny White 62	PASSING YARDS Tony Romo 34,183 Troy Aikman 32,942 Dak Prescott 29,931 Roger Staubach 22,700 Danny White 21,959
ATTEMPTS Troy Aikman	PASSING TOUCHDOWNS Tony Romo 247 Dak Prescott 204 Troy Aikman 165 Danny White 155 Roger Staubach 153
COMPLETIONS Troy Aikman 2,898 Tony Romo 2,829 Dak Prescott 2,641 Danny White 1,761 Roger Staubach 1,685	COMPLETION PCT Dak Prescott

LEADING THE CHARGE

Over the last four seasons, the Cowboys are scoring 27.6 offensive points-per-game when Dak Prescott is under center, most in the NFL by any quarterback with 25-or-more starts since 2021:

Offensive Points-Per-Game With Starting Quarterback NFL - 2021-24

QB, Team	GS	PPG
Dak Prescott, Dal	47	27.6
Josh Allen, Buf	52	26.8
Patrick Mahomes, KC	52	25.6
Jalen Hurts, Phi		25.3
Lamar Jackson, Bal	42	25.3

DAK PRESCOTT NOTES, CONT.

DAK'S RECORD WHEN... *

Since taking over as Dallas' starting quarterback in 2016, Dak Prescott has compiled a 74-42 regular season record in 116 career starts, and he is 2-5 in the postseason. Below is a look at Prescott's record under several different circumstances:

•	rescott s record drider several t	amerent circumstant	
	Playing at home:Playing on the road:	Regular 43-16 31-26	Post 1-3 1-2
	Playing indoors:Playing outdoors:	40-16 34-26	1-3 1-2
	Playing against the NFC East: Playing against the NFC (non- Playing against the AFC:		2-5
	Playing on Thursday:	3-0 52-34 12-8	1-1 0-4 1-0
	Playing on artificial turf: Playing on natural grass:	57-27	1-3 1-2
	Offense totals over 400 yards: Throws for over 300 yards: Throws for 200-299 yards: Attempts 30 passes-or-more	17-9 43-19	1-2 1-2 1-3 2-5
	Throws only one touchdown: Throws more than one touchdo Completes 65.0%-or-more of h Averages more than 7.0 yards-Has more than one Big Play (28)	own: 46-17 his passes: 54-15 per-attempt 56-14	1-3 1-2 2-1 1-2 2-2
	Throws no interceptions:	17-16 otion: 6-14	1-1 1-2 0-2 1-1
	Commits no turnovers	42-9	1-1
	Against teams with winning rec Against teams with .500 record Against teams with losing reco	d:15-9	1-5 1-0
	Has between one-five rush atte Has five-or-more rush attempts	empts 47-33 s 26-9	0-4 2-1
	Sacked one time-or-less: Sacked more than once:	40-11 34-31	2-2 0-3
	· · · · · · · · · · · · · · · · · · ·		2-5
7	Team-b ا Team W L Pct	oy-team Team W	L Pct
A A E E C C C C E C F	Arizona 1 2 333 Atlanta 3 1 750 Baltimore 1 0 1.000 Buffalo 0 2 .000 Carolina 2 1 .667 Chicago 2 1 .667 Cincinnati 1 0 1.000 Cleveland 2 1 .667 Denver 0 2 .000 Detroit 5 0 1.000 Green Bay 1 3 .250 Houston 1 1 .500 Indianapolis 1 1.500	Minnesota 2 New England 2 New Orleans 2 N.Y. Giants 12 N.Y. Jets 1 Philadelphia 9 Pittsburgh 1 San Francisco . 2 Seattle 1 Tampa Bay 2 Tennessee 1 Washington 11	1 .667 1 .667 2 .500 2 .857 1 .500 4 .692 0 1.000 1 .667 3 .250 2 .500 1 .500 2 .846
Ł	Jacksonville 1 1 .500 Kansas City 1 1 .500 LA Chargers 2 1 .667 LA Rams 2 2 .500	Postseason Green Bay 0 L.A. Rams 0 San Francisco . 0	2 .000 1 .000 2 .000

500

.500

Seattle..... 1

Tampa Bay 1

Las Vegas

Miami 1

\star QB WINS \star

In his ninth season as the Dallas Cowboys quarterback, Dak Prescott has proven to be a winner, as his 74 regular season victories are fourth in team history and rank third among NFL quarterbacks since 2016:

Wins by Starting I	NFL Q	B - 2016	6-23	
Player	W	L	Т	Win%
Tom Brady, NE/TB		31	0	.718
Patrick Mahomes, KC	76	22	0	.776
Dak Prescott, Dal	74	42	0	.638
Aaron Rodgers, GB/NYJ	69	37	1	.650
Russell Wilson, Sea/Den	69	54	1	.560
Jared Goff, LAR/Det	67	51	1	.567

Since 2016, Prescott has the most wins against his division, going 32-8 in games he has started against the NFC East:

Player Win	s	Player Win	
Dak Prescott, Dal 3	2	Patrick Mahomes, KC 3	30
Tom Brady, NÉ/TB 3			

★ PRESCOTT TDs BY TEAM

Dak Prescott has thrown a touchdown pass against all 31 NFL teams in the regular season. He is the 30th quarterback in NFL history to throw at least one touchdown pass against 31-or-more opponents. Below is a team-by-team breakdown of his touchdowns through the air:



Prescott has added 14 passing touchdowns in his postseason career. Below is a team-by-team breakdown of his postseason touchdowns through the air:



0 1.000

0 1.000

DAK PRESCOTT NOTES, CONT.

★ RATE THIS ★

Dak Prescott showcased efficiency and accuracy in 2023, as his 69.5 completion percentage ranked second in the NFL, and his 105.9 passer rating was second in the league:

NFL Pa	asser	Rating	- 2023
--------	-------	--------	--------

QB, Team	Comp	Att	Comp%	TD	PsrRtng
Brock Purdy, SF	308 -	444	69.4%	31	113.0
Dak Prescott, Dal	410	590	69.5%	36	105.9
Kirk Cousins, Min		311	69.5%	18	103.8
Lamar Jackson, Bal	307	457	67.2%	24	102.7
Tua Tagovailoa, Mia	388	560	69.3%	29	101.1

Prescott's 105.9 passer rating in 2023 was a career-high and ranked second in single-season franchise history. In 2024 Prescott has an 81.4 passer rating through two games.

★ QB RATINGS AT 100.0 ★

Dak Prescott has 61 career games with a 100.0 passer rating, second in team history behind Tony Romo (67). In 2023 Prescott had 11 games with a 100.0 rating, most in the NFL:

100.0 QB Rating Games - NFL 2023					
Player	Games	_l Player	Games		
Dak Prescott, Da	l11	Derek Carr, NO	9		
Brock Purdy, SF	10	Four others tied	8		
Jordan Love, GB.	10				

Prescott's 11 games in 2023 also tied his franchise record that he set in 2016 for the most 100.0 rating games in a season.

Prescott's 61 career games with at least a 100.0 rating from 2016-24 are tied for the second-most 100.0 rating games by a quarterback in his first nine seasons in NFL history:

100.0 QB Rating Games - First Nine Seasons					
Player	Games	Seasons			
Russell Wilson	74	2012-20			
Dak Prescott	61	2016-24			
Matt Ryan	61	2008-16			
Patrick Mahomes	54	2018-24			

🖈 MAN-TO-MAN 🛨

Heading into the 2023 season, Dak Prescott had a career passer rating of 101.6 against man coverage, 13th in the NFL since 2016.

According to Next Gen Stats, Prescott's 128.9 passer rating against man coverage in 2023 led the NFL among qualifying quarterbacks:

Passer Rating	Against	Man	Coverage	- NF	L 202	3
QB, Team	Comp	Att	Comp%	TD	INT	Rtng
Dak Prescott, Dal	124	188	66.0%	23	2	128.9
Brock Purdy, SF	85	138	61.6%	17	1	128.0
Tua Tagovailoa, Mia	88	143	61.5%	16	2	117.0
Kirk Cousins, Min	55	88	62.5%	9	1	115.5
Patrick Mahomes, KC	185	100	59.9%	19	4	110.6

Dak Prescott Stats Against Man Coverage -	NFL Ran	nk 2023
Stats	Total	
Passing Yards	. 1,657	1st
Passing Touchdowns	23	1st
Passer Rating	. 128.9	1st
Completion Percentage	66.0%	1st
Completion Percentage	8.8	2nd

In 2024 Prescott is 11th in the NFL with a 95.4 passer rating against man coverage.

★ TOUCHDOWNS GALORE

Dak Prescott led the NFL with 36 touchdown passes in 2023. He joined Bob Waterfield (1945-46) as the only two quarterbacks in NFL history to lead the league in passing touchdowns just one year after leading the NFL in interceptions.

Passing Touchdowns - NFL 2023					
Player, Team	Pass TD	Player, Team	Pass TD		
Dak Prescott, Dal	36	Jared Goff, Det	30		
Jordan Love, GB	32	Josh Allen, Buf			
Brock Purdy, SF	31	Tua Tagovailoa, M	lia 29		

Prescott also became the first quarterback in Cowboys history to lead the NFL in passing touchdowns outright. Roger Staubach tied the league lead (23) in 1973.

Prescott's 36 touchdown passes in 2023 tied for second in single-season team history, trailing only his franchise record of 37 passing touchdowns that he set in 2021:

Passing Touchdowns in a Season - Cowboys History						
Player, Season	Pass TD	Player, Season	Pass TD			
Dak Prescott, 2021.	37	Tony Romo, 2014.	34			
Dak Prescott, 2023	36	Tony Romo, 2013.	31			
Tony Romo, 2007		Tony Romo, 2011.	31			

★ QBS MULTIPLE TOUCHDOWNS ★

Dak Prescott had 11 multi-passing touchdown games in 2023, tied with Jordan Love for most in the NFL and tied for second in single-season franchise history:

Multi-Passing Touchdown Games in a Season Cowboys History

Player, Season		Player, Season	Games
Tony Romo, 2007	12	Tony Romo, 2014	11
Dak Prescott, 2023		Tony Romo, 2011	11
Dak Prescott, 2021	11		

Prescott's 63 career games with two-or-more touchdown passes rank second in team history behind Tony Romo (79).

Prescott also recorded three-or-more touchdown passes in six games in 2023, most in the NFL. Prescott's 36 career three-touchdown games rank second in franchise history:

Three Passing Touchdown Games - Dallas Cowboys					
Player	Games	Player	Games		
Tony Romo	40	Roger Staubach Don Meredith	17		
Dak Prescott	36	Don Meredith	14		
Danny White	20	Troy Aikman	20		

Prescott threw four touchdowns in four games in 2023, most in the NFL. His 11 career games with four scores through the air are the most in franchise history:

Four Passing Touchdown Games - Dallas Cowboys					
Player	Games	Player	Games		
Dak Prescott	11	Don Meredith	6		
Tony Romo	10	Troy Aikman	3		
Danny White	8	Craig Morton	2		

★ COMPLETE CONTROL ★

Dak Prescott completed 410-of-590 passes in 2023, a completion rate of 69.5% that ranked second in the NFL:

Highest Completion Percentage Among NFL QBs - 2023						
Player, Team	Comp%	Player, Team	Comp%			
Jake Browning, Cin	70.4%	Brock Purdy, SF	69.4%			
Dak Prescott, Dal	69.5%	Tua Tagovailoa, Mia	69.3%			
Kirk Cousins, Min	69.5%	Derek Carr, NO	68.4%			

Prescott's career-best 69.5% completion rate was also the second-highest mark in a season in franchise history, trailing Tony Romo's 2014 69.9 completion percentage.

DAK PRESCOTT NOTES, CONT.

\star THIRD DOWN DARLING \star

Dak Prescott's ability to make the play that extends the drive on third down should not be overlooked, especially in passing situations. On 145 third down passing attempts in 2023, Prescott led all NFL quarterbacks in completion percentage (69.0%) and passer rating (116.7):

Third Down Passer Rating - 2023 NFL QBs min. 60 third down pass attempts

Player	Att.	Comp	Pct%	TD	INT	Rtng
Dak Prescott, Dal	145	100	69.0%	11	3	116.7
Patrick Mahomes, KC '	147	94	63.9%	15	3	112.6
Kirk Cousins, Min	. 84	55	45.7%	6	1	111.5

Although Dallas ranks 17th on third down in 2024, Prescott has proved to be successful through the air on third down throughout his career, as his 104.6 third down passer rating since 2021 ranks fifth among all NFL quarterbacks:

Third Down Passer Rating - 2021-24

Player	Att.	Comp	Pct%	TD	INT	Rtng
Kyler Murray, Ari	.280	176	62.9%	25	5	109.2
Brock Purdy, SF	.170	109	64.1%	12	2	107.9
Joe Burrow, Cin			70.1%	26	8	107.7
Patrick Mahomes, KC	.447	283	63.3%	41	17	105.6
Dak Prescott, Dal	.407	257	63.1%	32	12	104.6

★ TOP 5 PRESCOTT ★

Dak Prescott placed himself in the 2023 MVP conversation with his performance last season. Prescott finished in the top-five of almost every main statistical passing category:

Dak Prescott 2023 Stats - NFL Rank				
Stats Total	Rank			
Passing Touchdowns36	1st			
Completions410	1st			
Completion Percentage69.5%	2nd			
Passer Rating105.9	2nd			
Passing Yards4,516	3rd			
Interception Percentage1.5%	4th			
Interception Percentage 1.5% 25+ Yard Completions 38	4th			

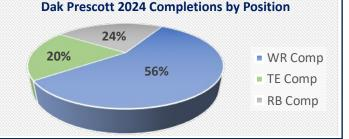
★ PASS DISTRIBUTION ★

In 2024 Dak Prescott has completed 46-of-71 passes for 472 yards, two touchdowns and two interceptions. Below is a breakdown of Prescott's targets by position and player in 2024:

Position Breakdown

One Vols TD

WR26 TE9	1,7	as 72 71	2	RB1		272	0
Р	layer	 Break		n by Completic Player		Yds	TD
C. Lamb J. Tolbert B. Cooks L. Schoonmaker R. Dowdle	7 6 6	151 94 59 43 35	1 0 1 0	E. Elliott J. Ferguson J. Brooks H. Luepke K. Turpin	3 2 2	25 15 28 18	0000



★ DOWN FIELD DAK ★

Dak Prescott pushed the ball down the field in 2023. Starting in Week 6, Prescott completed 47 passes of 20-plus yards, third in the NFL during that span. Overall in 2023, Prescott tied for fourth in the league with 62 big play (20+ yards) passes:

Big Play Passes - NFL 2023					
Player	20+ Comp	Player Matthew Stafford	20+ Comp		
Brock Purdy	72 ·	Matthew Stafford	62 ·		
Jared Goff	69	Baker Mayfield	60		
C.J. Stroud		Tua Tagovailoa			
Dak Prescott		Jordan Love			

In 2024 Prescott has completed three-of-eight pass attempts with 20-or-more air yards. His eight attempts of 20-plus yards down the field are tied for the sixth-most in the NFL.

★ FOURTH QUARTER WINS ★

Since taking over as the Dallas Cowboys starting quarterback in 2016, Dak Prescott has engineered his share of fourth quarter wins for the club. Included in his 73 regular season wins as a starter are 22 occasions in which he led the team to victory when the club was tied or trailing in the fourth quarter or overtime. Prescott's 22 wins are the second-most by a Dallas signal caller:

4th Quarter/OT Wins - Cowboys						
Quarterback	Wins	Quarterback	Wins			
Tony Romo	24	Roger Staubach	13			
Dak Prescott		Danny White				
Troy Aikman	15	1				

Below is a look at each of Prescott's 22 games in which the game was tied or the team trailed in the fourth quarter to pull out the win and his fourth quarter/overtime stats:

Date Opp Score 9/18/16 @Was 20-23 10/30/16 PHI* 23-23 11/13/16 @Pit 29-30 12/1/16 @Min 7-9 12/18/16 TB 20-20 9/25/17 @Ari 14-14 12/10/17 @NYG 10-10 12/1717 @Oak 17-17 12/31/17 @Phi 0-0 9/30/18 DET 23-24 11/11/18 @Phi 20-20 11/18/18 @Atl 19-19 12/9/18 PHI* 23-23 12/30/18 @NYG 28-32 9/20/20 Atl 24-36 9/19/21 @LAC 17-17 10/17/21 @NE* 29-29 12/11/22 Hou 20-23 12/24/22 Phi 34-34 10/16/23 @LAC 17-17 11/30/23 Sea 30-35 12/30/23 Det 10-13	Time Left 10:35 10:00 0:42 14:11 9:35 14:45 9:29 6:30 15:00 2:17 7:27 1:52 10:00 3:21 1:49 7:53 3:20 4:19 7:11 7:04 12:18	Att 6 5 4 4 2 2 3 6 6 1 4 6 5 9 2 5 5 7 5 6 5 5	Com 55532223537345415563345	Yds 56 66 28 26 10 41 77 82 54 45 58 75 24 45 54 35 54	TD 0 1 0 1 0 1 0 0 0 1 1 0 0 0 0 0 1 1 1	Int 0 0 0 0 0 0 0 0 0 0 0 0 0 0 0 0 0 0 0	Final Score 27-23 29-23 35-30 17-15 26-20 28-17 30-10 20-17 6-0 26-24 27-20 22-19 29-23 36-35 40-39 27-23 40-34 20-17 35-29 27-23 40-34 20-17 25-29 20-17 35-29 27-23 40-34 20-17 35-29 27-23 40-34 20-17 25-29 27-23 40-34 20-19
--	---	---	--------------------------------	--	--	---	---

*italics indicate overtime and are reflected in the stats totals

Amongst all NFL quarterbacks, Prescott has the fifth-most game-winning drives from 2016-24:

Game-Winning Drives - NFL (2016-24)					
Player	Drives	Player `	Drives		
Derek Carr	29	Matthew Stafford	24		
Russell Wilson	25	Dak Prescott	22		
Kirk Cousins	25	Tannehill/Roethlisbe	rger 20		

*Game Winning Drive = Fourth quarter drive that puts team ahead for the final time *4th Quarter Comeback = Offense overcomes a deficit to win the game



NO SILENCING THIS LAMB

CeeDee Lamb started his Cowboys career loudly, establishing a franchise record for receptions by a Cowboys rookie (74). In 2023 Lamb's 135 receptions set the single-season franchise record, and he is the first player in Cowboys history with multiple seasons of 100-plus catches:

Receptions in a Season - Cowboys History				
Player	Season	Řec		
CeeDee Lamb	2023	135		
Michael Irvin	1995	111		
Jason Witten	2012	110		
CeeDee Lamb	2022	107		

In addition to setting the franchise record, Lamb's 135 receptions rank sixth in single-season NFL history:

Receptions in a Season - NFL History Rec Player, Team Season Michael Thomas, NO......2019 149 Cooper Kupp, LAR2021 145 Marvin Harrison, Ind......2002 143 Antonio Brown, Pit......2015 136 Julio Jones, Atl2015 CeeDee Lamb, Dal2023

Lamb also set the single-season franchise record in receiving yards (1,749), which also ranks eighth in single-season NFL history:

Receiving Yds in a Season - Cowboys History					
Player	Season	Rec Yds			
CeeDee Lamb	2023	1,749			
Michael Irvin		1,603			
Michael Irvin	1991	1,523			

136 135

YAC ATTACK

CeeDee Lamb has a dynamic ability to make defenders miss after the catch. Lamb led the NFL with 680 yards after the catch in 2023, per TruMedia, and he currently ranks 11th in 2024 with 89 yards after the catch in two games:

Yards After Catch - NFL 2024

Player, Team	YAC	Player, Team	YAC
De'Von Achane, Mia	163	Austin Ekeler, Was	109
Rashee Rice, KC	120	Malik Nabers, NYG	
Rachaad White, TB	117	Isaiah Likely, Bal	. 95
Alvin Kamara, KC	112	Bijan Robinson, Atl	
Tyreek Hill, Mia	109	CeeDee Lamb, Dal	. 89
Chris Godwin, TB	109	Justin Jefferson, Min	

\star ON THE LAMB

CeeDee Lamb quickly rose to the No. 1 receiver spot for the Dallas Cowboys. Lamb had eight 100-yard performances in 2023, a single-season career-high and the second-most by a Cowboys player in a single season behind only Michael Irvin (11) in 1995:

100-Yard Receiving Games in a Season Cowboys History

Player	100-Yd Gms	Player	100-Yd Gms
Michael Irvin, 19	995 11	Terrell Ower	ns, 20076
CeeDee Lamb,	20238	Michael Irvir	n, 1992 6
Michael Irvin, 19	9917	Bob Hayes,	1967 6

Lamb has 18 games with at least 100 receiving yards, tied with Bob Hayes for the most 100-yard performances by a Cowboys player in his first 68 career games:

100-Yard Receiving Games Through First 68 Career Contests Cowboys History

Player	100-Yd Gms	Player	100-Yd Gms
CeeDee Lamb Bob Hayes		Dez Bryant Miles Austin	12 11
Michael Irvin	17	Drew Pearsor	

Below are all 18 of Lamb's 100-yard performances:

CeeDee Lamb Career 100-Yard Rec Games

Opp, Date	Rec Yds	Opp, Date vs. Phi, 12/24/22	Rec Yds
vs. Det, 12/30/23	227	vs. Phi, 12/24/22	120
at Phi, 11/5/23	191	at Mia, 12/24/23	118
vs. LAR, 10/29/23		at LAC, 10/16/23	
vs. NYG, 11/12/23	151	vs. Sea, 11/30/23	116
at GB, 11/13/22	150	at Min, 10/31/21	112
at NE, 10/17/21	149	vs. Atl, 9/20/20	106
vs. NÝJ, 9/17/23	143	vs. NÝG, 11/24/22.	106
at Jax, 12/18/22	126	at TB, 9/9/21	104
vs. NYG, 10/11/20		at Ten, 12/29/22	

CEEDEE FOR 400 ★

CeeDee Lamb reeled in his 400th career reception Week 1 at Cleveland (9/8), becoming just the 10th player in NFL history first in Cowboys history - with 400 receptions in his first 67 career games. Lamb has the ninth-most receptions through a player's first 68 games in NFL history:

Most Receptions in First 68 Career Games- NFL History

Player, Team	Rec	Player, Team	Řec
Michael Thomas, NO	493	Keenan Allen, LAC	411
Odell Beckham Jr., NYG	434	Christian McCaffrey, Car.	411
Julio Jones, Atl	424	Cooper Kupp, LAR	410
Jarvis Landry, Mia/Cle	424	CeeDee Lamb, Dal	404
Anquan Boldin, Ari	413	Justin Jefferson, Min	400

CEEDEE LAMB NOTES, CONT.

★ LAMB CHOP ★

CeeDee Lamb has also racked up yards in his career. Lamb's 5,463 career scrimmage yards are the fourth-most by a wide receiver in NFL history in a player's first four seasons, trailing only Randy Moss (5,486), Michael Thomas (5,503) and Justin Jefferson (5,927).

Lamb led all wide receivers in 2023 with 1,862 scrimmage yards, tied for the fifth-most in a season by any NFL wide receiver:

Scrimmage Yards by Wide Receiver in a Season NFL History

Player, Seasons	Scrm Yd
Cooper Kupp, 2021	1,965
Calvin Johnson, 2012	1,964
Jerry Rice, 1995	
Julio Jones, 2015	1,871
CeeDee Lamb, 2023	1,862
Antonio Brown, 2015	

Lamb has 5,296 career receiving yards, the 11th-most receiving yards by an NFL player in his first 68 career games:

Most Receiving Yards in First 68 Career Games

NFL HISTORY				
Player		Player	Yds	
Julio Jones	6,389	A.J. Green	5,576	
Odell Beckham Jr	6,108	Torry Holt	5,464	
Justin Jefferson	6,091	Anquan Boldin	5,458	
Michael Thomas	5,761	A.J. Brown	5,430	
Jerry Rice	5,750	Mike Evans	5,349	
Randy Moss	5,631	CeeDee Lamb	5,296	

★ CEEDEE'S BIG PLAYS ★

CeeDee Lamb is no stranger when it comes to big plays. Lamb reeled in a career-high 29 receptions of 20-plus yards in 2023, tied for the most in the NFL:

20-Plus Yard Reception Leaders - NFL 2023

Player	20-Yd Rec	Plaver	20-Yd Rec
CeeDee Lamb, De		Puka Nacua,	
Tyreek Hill, Mia			hi25
Brandon Aiyuk, SI	=28	Justin Jeffers	
Nico Collins, Hou.			,

Lamb has caught two passes over 20 yards in 2024, a 38-yard catch on third down that set up the Cowboys first touchdown drive at Cleveland (9/8) and a 65-yard touchdown reception against New Orleans (9/15), the seventh-longest touchdown in the NFL this season.

★ SLOT MACHINE ★

CeeDee Lamb proved to be elusive when lining up as a slot receiver in 2023, as his 907 yards out of the slot led the NFL:

NFL Reception Leaders Wh	en Lining	Up in Th	e Slot - 202
Player	Targets	Rec.	Rec. Yds
CeeDee Lamb, Dal	98	69	907
Amon-Ra St. Brown, Det		68	747
Jayden Reed, GB	67	44	653
Evan Engram, Jax Adam Thielen, Car	88	71	624
Adam Thielen, Car	83	61	601

In 2024 Lamb has caught five passes out of the slot for 43 yards.

5,296

With 5,296 receiving yards, CeeDee Lamb passed Frank Clarke (5,214) for seventh on the Cowboys all-time receiving yards list. He needs 1,999 receiving yards to catch Bob Hayes (7,295) for sixth in franchise history.

★ 10-PIECE ★

CeeDee Lamb reeled in 13 receptions against Washington (1/7/24), giving him seven games with at least 10 receptions in 2023, most in the NFL, a single-season franchise record and tied for the second-most such games in a season in NFL history:

Games with 10 Receptions Player Games	in a Season - NFL History Player Games
Michael Thomas, 20199	Wes Welker, 2009 7
CeeDee Lamb, 20237	Andre Johnson, 2008 7

Lamb has 10 career games with double-digit catches, tied for the third-most 10-catch games in an NFL player's first 68 career contests:

Games with Double-Digit Catches in First 68 Career Games

INI ETHISTOLY			
Player		Player	Games
Michael Thomas, NO	18	Julio Jones, Atl	10
Christian McCaffrey, SF	11	Brandon Marshall	, Den10
CeeDee Lamb, Dal	10		

Lamb's 10 career games with at least 10 receptions rank second in franchise history:

Games with 10 Receptions - Cowboys History			
Player	Games	ı Player	Games
Jason Witten	11	Amari Cooper	6
CeeDee Lamb	10	Miles Austin	5
Michael Irvin	7	Dez Bryant	4

Below are Lamb's 10 career games with 10-plus receptions:

CeeDee Lamb Games with 10-Plus Receptions Opp/Date Rec. Yds Det, 12/30/23 13 227 @Was, 1/7/24 13 98 LAR, 10/29/23 12 158 Sea, 11/30/23 12 116 @Phi, 11/5/23 11 191 NYG, 11/12/23 11 151 NYJ, 9/17/23 11 143 @GB, 11/13/22 11 150 @Ten, 12/29/22 11 100 Phi, 12/24/22 10 120

CEEDEE'S BREAKDOWN

Below is a chart detailing CeeDee Lamb's receptions in 2024, Pro Football Focus:

Outside Left	Between N	umbers	Outside F	Right
0/0 (0) - 0 (0) - 0 TD, 0 INT - 0 NFL	0/1 (0) 0 (0) 0 TD, 0 INT 39.6 NFL	59.3	0/0 (0) 0 (0) 0 TD, 0 INT	90.2
0/1 (0) 0 (0) 0 TD, 0 INT 39.6 NFL	0/1 (0) 0 (0) 0 TD, 1 INT 0 NFL	<u> </u>	1/2 (0) 65 (50) 1 TD, 0 INT 135.4 NFL	93.8
1/1 (0) - 4 (2) - 0 TD, 0 INT - 83.3 NFL	4/6 (1) 37 (8) 0 TD, 0 INT 83.3 NFL	■ 68.9	0/0 (0) 0 (0) 0 TD, 0 INT 0 NFL	
0/0 (0) 0 (0) 0 TD, 0 INT 0 NFL	2/2 (0) 11 (19) 0 TD, 0 INT 89.6 NFL	77.2	0/0 (0) 0 (0) 0 TD, 0 INT 0 NFL	

EZEKIEL ELLIOTT NOTES



All-Time Ranks - Cowboys RBs

2nd - Yards-Per-Attempt (4.38)

- Rushing Yards (8,318)
- Rushing Touchdowns (69)
- Carries (1,897)

Scrimmage Yards (10,679)

★ ALL-TIME COWBOYS RUSHERS ★

Below are Ezekiel Elliott's rankings in several key offensive categories in Cowboys history:

RUSH	ATTE	MPTS
------	------	------

Emmitt Smith 4	,052
Tony Dorsett 2	.755
Ezekiel Elliott 1	,897
Don Perkins1	

RUSH YARDS

Emmitt Smith	17,162
Tony Dorsett	12,036
Ezekiel Elliott	
Don Perkins	

YARDS-PER-ATTEMPT

DeMarco Murray	4.85
Ezekiel Elliott	
Tony Dorsett	
Walt Garrison	

RUSHING TOUCHDOWNS

Emmitt Smith	153
Tony Dorsett	72
Ezekiel Elliott	

SCRIMMAGE YARDS

Emmitt Smith	20,174
Tony Dorsett	15,468
Jason Witten	
Michael Irvin	
Ezekiel Elliott	

SCRIMMAGE YPG

DeMarco Murray	108.0
Ezekiel Elliott	101.7
Emmitt Smith	100.4
Tony Dorsett	98.5

TOTAL TOUCHDOWNS

Emmitt Smith	164
Tony Dorsett	86
Ezekiel Elliott	
Bob Hayes	
Dez Bryant	75
- ,	

★ COMPLETE BACK ★

Ezekiel Elliott plays an integral part in protecting the quarterback in Dallas' passing attack, picking up blitzers and helping combat opposing rushers. He posted efficiency numbers above 90.0% for the first eight years of his career, and his 97.6% pass blocking efficiency rate in his last year with Dallas (2022) was the best of his career, per *PFF*:

Year	Pass E	3IK Snps	s Eff%	Year	Pass E	sik Snps	Eff%
2024	9 (1	t-9th)	100.0%	2019.	106	(2nd) (93.7%
2023*	69	(14th)	89.6%	2018 .	88	(5th) ´	95.2%
2022			97.6%	2017	43	(23rd)	94.7%
2021	73	(8th) ´	92.2%	2016 .	60	(20th)	95.5%
2020	99	(1st)	94.0%			,	

*New England

Since 2022, Ezekiel Elliott has rushed for 16 touch-downs. Thirteen of his 16 rushing scores have come from inside the 10-yard line, cementing his stance on one of the most productive short yardage backs in the NFL.

★ EATING UP SCRIMMAGE YDS

Ezekiel Elliott is the third Cowboys running back to reach 10,000 scrimmage yards, joining Emmitt Smith (20,174) and Tony Dorsett (15,648):

Most Scrimmage Yards All-Time, Cowboys RBs

Player	Scrm. Yds	Player	Scrm. Yds
Emmitt Smith	20,174	Don Perkins	7,572
Tony Dorsett	15,468	Calvin Hill	6,368
Ezekiel Elliott	10,679	Herschel Walker .	6,047

Elliott recorded at least 1,000 scrimmage yards in each of his first six seasons, which is the second-longest streak in Cowboys history (Emmitt Smith, 13 seasons). Elliott's six 1,000 scrimmage yard seasons are the fourth-most in Cowboys history:

Most Seasons with 1,000 Scrimmage Yards, Cowboys History

Player	1,000-Yd Yrs	Player	1,000-Yd Yrs
Emmitt Smith	13	Michael Irvin	7
Tony Dorsett	9	Ezekiel Elliot	t6

★ KEEP IT 💯 ★

Ezekiel Elliott has posted 30 games with at least 100 rushing yards since 2016 - second in the NFL during that time and third in Cowboys history:

DeMarco Murray..... 19

\star THE PUNISHER \star

Ezekiel Elliott punishes defenses in short yardage situations. In third/fourth down-and-one situations in 2023 while with New England, Elliott converted all four of his short yardage chances for a first down. He was one-of-three running backs to sport a 100% short yardage conversion rate in 2023 (min. four chances):

3rd/4th Down and 1 Rushing Conversion Pct. - 2023 NFI RBs (min. four attempts)

	ioui ai	itempis,	
Player `	Att.	Conv.	Pct%
Ezekiel Elliott, Dal	4	4	100.0%
Hunter Luepke, Dal	4	4	100.0%
Jerick McKinnon, KC	4	4	100.0%
Kyren Williams, LAR	14	15	93.3%
Derrick Henry Ten	9	8	88.9%

OFFENSIVE NOTES

★ SUSTAINING SUCCESS

Partly due to a successful third down conversion rate, the Cowboys sustained long drives in 2023. Dallas led the league with 47 10-play drives in 2023, eight more than any other team in the league, and cashed in for points on all but eight of those 10play drives:

10-Play Drives - NFL 2023						
Team	10-Play Ďr	TDs	FGs	Tot Scores	Efficy	
Dallas	47	18	21	39	83.0%	
Philadelphia	39	16	18	34	87.2%	
LA Chargers	38	13	16	29	76.3%	
Buffalo	37	16	13	29	78.4%	

Dallas' 47 10-play drives were the most by any NFL team since the stat was tracked in 1995:

П	10-Play Drives in a Season - Since 1995				
	Team, Year		Team, Year	10-PlyDr	
	Dallas, 2023	47	LA Chargers, 2021.	44	
F	Pittsburgh, 2022	45	Kansas Čity, 2021	43	

The Cowboys have four 10-play drives in 2024, cashing in for one touchdown and three field goals on those four drives.

TAKE CARE (FT. COWBOYS)

One portion of Dallas' complementary football formula was its ability to take care of the ball on offense. Dallas' 16 giveaways tied for second in the NFL, trailing only Houston (14).

Fewest Turnovers in a Season - Cowboys History				
Season T	О 1	Season	TO	
1998	15	2018	17	
2016	15	2019	18	
2023	16	2009	19	

Since the start of the 2023 season, Dallas' 18 giveaways are the third-fewest giveaways in the NFL:

Fewest Turnovers - NFL 2023-24				
Team		Team	TO	
Houston	15	Cincinnati	19	
Pittsburgh	16	Seattle	19	
Dallas		Tampa Bay	19	

HALFTIME LEADS = WINS

In 2024 Dallas is 1-0 when they lead at the break and 0-1 when trailing at the half. Since 2021, the Cowboys are 29-2 when they lead at halftime, the most wins when leading at half in the last three-plus seasons:

Most Wins When Leading at Halftime - NFL 2021-24

Team W	L	Win%	_I Team W	L	Win%
Dallas29	2	.935	Baltimore24	10	.706
Buffalo27	6	.818	Tampa Bay23	4	.852
San Francisco27	6	.818	Philadelphia23	6	.793
Kansas City26	5	.840	·		

THIRD DOWN SUCCESS

Dallas was exceptional on third down in 2023. The Cowboys were second in the NFL with a 48.3% third down conversion rate:

Third Down C	onversion	Percentage -	NFL 2023
Team	3DAtt	3DConv.	3DPct
Buffalo	219	109	49.8%
Dallas	230	111	48.3%
Philadelphia	225	108	48.0%
San Francisco	179	85	47.5%
Green Bay	223	105	47.1%

The Cowboys are 10-of-27 on third down in 2024, a 37.0% third down conversion rate that is tied for 17th in the NFL.

FERGALICIOUS ★

Second-year tight end Jake Ferguson excelled in his first season as the No. 1 tight end for the Dallas Cowboys in 2023. Ferguson had 71 receptions for 761 yards and five touchdowns. His 761 receiving yards were eighth among NFL tight ends in 2023.

Ferguson has seven career touchdown catches, the third-most by a Cowboys tight end through the first 34 games of a career:

Receiving TDs in First 34 Career Games - Cowboys TEs				
Player	Rec TD	Player	Rec TD	
Billy Joe Dupree, 1973-	75.10	Gavin Escobar	, 2013-15 7	
Jason Witten, 2022-24		Blake Jarwin, 2	2017-20 6	
Jake Ferguson, 2022-	247	David LaFleur,	1997-996	

Ferguson's 90 career receptions are also the second-most catches by a Cowboys tight end through the first 34 games of a career:

Receptions in First 34 Career Games - Cowboys TEs					
Player Jason Witten	Rec	Player	Rec		
Jason Witten	133	Billy Joe Dupree	66		
Jake Ferguson	93	Blake Jarwin	59		
Eric Bjornson	75				

Lastly, Ferguson has the third-most receiving yards by a Cowboys tight end through the first 34 games of a career:

Receiving Yds in First 34 Career Games - Cowboys TEs				
Player	Yds	Player	Yds	
Jason Witten	1,327	Blake Jarwin	684	
Jake Ferguson				
Jake Ferguson	950	1		

\star Beebe's Blocking \star

Rookie center Cooper Beebe has held his ground in not only his first pro season, but his first time playing center in his football career. Beebe has allowed just one pressure on 87 pass blocking snaps in 2024, just one-of-six centers in the NFL to allow one pressure-or-less (min. 70 pass blocking snaps) per PFF:

Least Pressures Allowed - NFL Centers 2024 min. 70 pass blocking snaps

Player	Snaps	Prsrs
Austin Corbett, Car	73	0
Tyler Linderbaum, Bal	96	1
Aaron Brewer, Mia		1
Cooper Beebe, Dal	87	1
Tyler Biadasz, Was	78	1
Creed Humphrey, KC	71	1
Ted Karras, Cin	82	2
Lloyd Cushenberry, Ten	77	2

TIME OF POSSESION

Part of Mike McCarthy's complementary football formula is dominating the time of possession. In 2023 Dallas averaged 31:48 in time of possession, good for third in the NFL:

Time of Possesion Leaders - NFL 2023				
Team	TOP	Team	TOP	
Cleveland	32:19	Buffalo	31:46	
Chicago	31:58	Detroit	31:14	
Dallas	31:48	New Orleans	31:10	

Dallas is averaging 29:18 of possesion in 2024, 19th in the NFL.

STARTING FIELD POSITION

Through two games in 2024, the Dallas Cowboys offense is averaging 26.0 points-per-game. Dallas has an average starting field position at the -33.0 yard-line, the sixth-highest starting field position in the NFL in 2024:

Average Starting Field Position - NFL 2024				
Team	AvgSP	Team	AvgSP	
New Orleans	40.2	Denver	33.1	
Buffalo	38.8	Dallas	33.0	
LA Chargers	34.8	N.Y. Giants	32.9	
Green Bay	33.6	Las Vegas	32.5	

TREVON DIGGS/Daron Bland Notes



★ CAN YOU DIGG(S) IT? ★

Trevon Diggs tallied an interception in the season opener at Cleveland (9/8), bringing his career total to 19. Diggs' 19 interceptions are the second-most by a Cowboys player through the first 49 career games, trailing Everson Walls (25).

Diggs is also one-of-14 players - first since J.C. Jackson - in NFL history with 19 interceptions in his first 49 career games:

Most Interceptions in First 4	Most Interceptions in First 49 Career Games - NFL History				
Player INT	Player INT				
Everson Walls, 1981-84 25	Lemar Parrish, 1970-7319				
Dwight Hicks, 1979-82 21	Jake Scott, 1970-7319				
Ed Reed, 2002-04 21	Bill Bradley, 1970-7219				
Kenny Easley, 1981-84 21	Mike Haynes, 1976-79 19				
Mark Kelso, 1986-90 20	Erik McMillan, 1988-9119				
Richard Sherman, 2011-13 20	J.C. Jackson, 2018-2119				
Marcus Peters, 2015-18 20	Trevon Diggs, 2020-24 19				

★ NOT SO BLAND ★

The Dallas Cowboys selected cornerback DaRon Bland in the fifth round (167th overall) of the 2022 NFL Draft. As a rookie, Bland filled in as a starter at both nickel corner and outside corner due to injuries. Bland stepped up for the Dallas secondary, tying for second among NFL rookies with five interceptions, and his five picks were the most by a Cowboys rookie since 2002 (Roy Williams and Derek Ross).

Bland was up to the task once again in 2023, as he led the NFL with nine interceptions. He also has more interceptions (14) than any other player since entering the league in 2022:

interceptions - NFL 2022-24			
	INT I	Player	INT
DaŘon Bland, Dal	14	Justin Simmons, Den	9
Jessie Bates III, Cin/Atl	11	Riq Woolen, Sea	9
Rasul Douglas, GB/Buf	9	Kerby Joseph, Det	9

\star TO THE HOUSE \star

DaRon Bland led the NFL with nine interceptions in 2023. Bland returned five of his interceptions for touchdowns, a single-season NFL record and the most all-time in Cowboys history:

Pick-Sixes in a Season - NFL History				
Player, Season	INT TD	Player, Season	INT TD	
DaRon Bland, 2023	5	Ken Houston, 1971.	4	
Player, Season DaRon Bland, 2023 Eric Allen, 1993	4	Jim Kearney, 1972	4	

Bland also became one-of-five defensive players since the NFL merger to record five touchdowns in a season:

Defensive TDs in a Season - NFL History				
Player, Season	Def TD	Player, Season	Def TD	
Devin Hester, 2007			5	
DaRon Bland, 2023	5	Roy Green, 1981	5	
J.J. Watt, 2014	5	Ken Houston, 1971.	5	

\star LOOK AWAY \star

Dallas is currently tied for fourth in the NFL with three interceptions in 2024:

Interceptions - NFL 2024				
Team	ÎNT	, Team	INT	
Green Bay	5	Buffalo	3	
New Orleáns	4	Houston	3	
Pittsburgh	4	Minnesota	3	
Dallas	3			

Since 2021, the Cowboys lead the league in interceptions (62), while Dallas' secondary has allowed an 80.3 passer rating, the second-lowest mark in the NFL during that span:

Passer Rating Allowed - NFL 2021-24			
Team	INT	PsRtingAg	
Buffalo Bills	57	76.4	
Dallas Cowboys	62	80.3	
New Orleans Saints	47	80.7	
New England Patriots.	52	82.1	
Cleveland Browns	42	83.3	

\star DYNAMIC DUO \star

Spurred by his franchise record 11 interceptions in 2021, Diggs leads the league in interceptions (16) since 2021. Standing on the opposite side of Diggs is third-year corner DaRon Bland, who is tied for the second-most interceptions since 2021:

Interceptions - NFL 2021-2	24
Player, Team	INTs
Trevon Diggs, Dal	16
DaRon Bland, Dal	14
Rasul Douglas, GB/Buf	14
Justin Simmons, Den/Atl	14
Jessie Bates III. Cin/Atl	

★ NO FLY ZONE ★

The Dallas Cowboys allowed a mere 187.4 net passing yardsper-game, fifth in the NFL in 2023 and the team's lowest mark in a season since 2003 (164.4).

In Week 1 at Cleveland, the Cowboys held Deshaun Watson to a 51.1 passer rating, fourth-lowest in the NFL that week. Through two games in 2024, the Cowboys are allowing the ninth-lowest passer rating (73.9) in the league:

Opponent Passer Rating -	NFL 2024
Team	OppPsrRtng
Pittsburgh	56.8
New Orleans	56.9
Green Bay	61.0
Seattle	61.7
Houston	68.0
Minnesota	
Buffalo	
Tampa Bay	72.3
Dallas	73.9

MICAH PARSONS NOTES



★ THE LIONBACKER ★

Micah Parsons showed his explosiveness off the edge in 2023. Parsons tallied a career-best 103 pressures, per *Pro Football Focus*, which led the league. Parsons tied Aidan Hutchison for the most pressures in the NFL in Week One (11), and through two games, Parsons ranks third in the NFL in pressures per PFF:

Quarterback Pressures, <i>PFF</i> 2024				
Player	Pressures	Ps Rush	Prsr%	
Aidan Hutchison, Det	17	71	23.9%	
Boye Mafe, Sea	15	63	23.8%	
Micah Parsons, Dal	14	71	19.7%	
Yaya Diaby, TB	12	59	20.3%	
Jonathan Greenard, Min		69	17.4%	
Trey Hendrickson, Cin	12	53	22.6%	

In 2023 Parsons became one-of-four players since 2006 with at least 100 pressures in a season, per *PFF*:

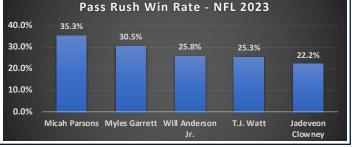
Pressures in a Season, PFF - NFL Since 2006			
Player, Team	Season	Pressures	
J.J. Watt, Hou		119	
Aaron Donald, LAR	2015	106	
Micah Parsons, Dal	2023	103	
Maxx Crosby, LV	2021	100	

igstar BEWARE OF THE LION igstar

Micah Parsons is one of the game's top pass rushers, and he led the league in pass rush win rate (30.0%) in 2022. In 2023 Parsons again led the NFL in pass rush win rate (35.3%), which occurs when a defender beats his block in less than 2.5 seconds:

Pass Rush Win Rate - NFL 2023

Rk	Player, Team	Wins	Plays	PRWR
1.	Micah Parsons, Dal	84	238	35.3%
2.	Myles Garrett, Cle	82	269	30.5%
	Will Anderson Jr., Hou		221	25.8%
	T.J. Watt, Pit		296	25.3%
5.	Jadeveon Clowney, Bal	66	267	22.2%



★ THE LION IS ALWAYS HUNGRY **→**

Micah Parsons has been a game wrecker for opposing defenses since he was drafted in 2021, and is coming off a career-high 14.0 sacks in 2023.

Parsons' career sack total is up to 41.5, tied for the 10th-most sacks in a NFL player's first 52 career games since sacks became official in 1982:

Most Sacks Through First 52	Career Games	- Since 1982
Player/Team	Seasons	Sacks
Reggie White, Phi	1985-88	64.5
Von Miller, Den	2011-14	47.0
Derrick Thomas, KC	1989-92	46.0
Dwight Freeney, Ind	2002-05	45.0
Aldon Smith, SF	2011-15	44.0
Myles Garrett, Cle	2017-20	43.5
Shawne Merriman, SD	2005-09	43.5
Nick Bosa, SF	2019-22	43.0
John Abraham, NYJ	2000-04	42.0
Micah Parsons, Dal	2021-24	41.5
Leslie O'Neal, SD	1986-90	41.5

Parsons has 13 career multi-sack games, tied for the sixthmost multi-sack games in an NFL player's first 52 career games:

Most Multi-Sack Games Through First 52 Career Games Since 1982

Player/Team	Multi-Sack Gms	Seasons
Reggie White, Phi	21	1985-88
Aldon Smith, SF	17	2011-14
Richard Dent, Chi	15	1983-86
Andre Tippett, NE	14	1983-85
Shawne Merriman, SD.	14	2005-09
Micah Parsons, Dal	13	2021-23
Von Miller, Den	13	2011-14

* SACK KING *

Micah Parsons had 14.0 sacks in 2023 and is the first player in Cowboys history with double-digit sacks in each of his first three seasons. Parsons became the second NFL player since 1982 with at least 12.0 sacks in each of his first three seasons, joining Hall of Famer Reggie White:

Parsons Sack	s by Season
Season	Sacks
2021	13.0
2022	13.5
2023	14.0
2024	1.0

PARSONS/DEFENSIVE NOTES

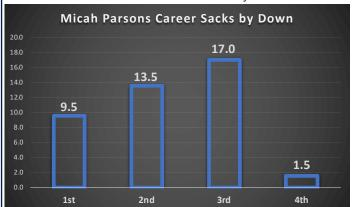
\star SEEING DOUBLE \star

Along with Micah Parsons' league-leading 35.3% pass rush win rate, Dallas' opponents tried every trick in the bag to limit Parsons from reaching the quarterback. Parsons was double teamed on 35% of his pass rush plays in 2023, first in the NFL according to Next Gen Stats:

Double Team Rate - NFL Edge Players 2023			
Rk Player, Team	DblTeam %		
1. Micah Parsons, Dal	35%		
2. Myles Garrett, Ćle	29%		
Nick Bosa, SF	26%		
 Jadeveon Clowney, Bal. 	25%		
5. Will Anderson Jr., Hou	23%		

★ PARSONS SACKS BY DOWN ★

Micah Parsons has recorded 41.5 career sacks in the regular season. Below is a breakdown of his sacks by down:



★ SACK ATTACK ★

Dallas was effective in rushing opposing passers in 2023, as Dallas' 46 sacks tied for 13th in the NFL. In 2024, the Cowboys six sacks are tied for 10th in the NFL.

Below are all of Dallas' 2024 sacks broken down by player:

Dallas Cowboys Sack Leaders - 2024			
Player	Sacks	Player	Sacks
Eric Kendricks	2.0	DeMarvion Overs	hown1.0
DeMarcus Lawrence	2.0	Micah Parsons	1.0
Chauncev Golston	1.0		

In Week One at Cleveland (9/8), Dallas recorded five sacks, its 12th game with five-plus sacks since the 2021 season - most in the NFL over that span:

Most Games with 5.0-Plus Sacks - NFL 2021-24			
Team	Games	Team	Games
Dallas			9
Philadelphia	11	Minnesota	9
Kansas City	11		

★ THIRD-AND-I GOT THIS ★

In Week One under new Defensive Coordinator Mike Zimmer, the Cowboys held the Browns to two-of-15 on third down, a 13.3% opponent third down conversion rate ranked second in the NFL after Week One. The Cowboys allowed New Orleans to convert five-of-eight third downs in Week Two, bringing Dallas' third down defense season total to seven-of-23 (30.4%), tied for 10th in the NFL.

Below is a breakdown of the Cowboys opponent third down conversions by distance in 2024:

Cov	24		
3rd & Short (<4 Yds)	3rd & Med (4-6 Yds)	3rd & Long (>6 Yds)	3rd & 10+
4-4 (100.0%)	2-4 (50.0%)	1-15 (6.7%)	1-10 (10.0%)
Rank: t-28th	Rank: t-21st	Rank: 2nd	Rank: t-10th

★ LAYING DOWN THE LAW

DeMarcus Lawrence is tied for 11th in the NFL with 2.0 sacks in 2024. In his career, Lawrence has 60.5 sacks, good for 10th in franchise history:

Dallas Cowboys Sacks Leaders - All-Time			
		_I Player	Sacks
DeMarcus Ware	117.0	Jim Jeffcoat	94.5
Lee Roy Jordan	114.0	Bob Lilly	94.0
Randy White	111.0	Greg Ellis	77.0
Ed "Too Tall" Jones	106.0	DeMarcus Lawren	ce 60.5
George Andrie	97.0	Larry Cole	60.0
Jethro Pugh	95.5	Tony Tolbert	59.0

★ KENDRICKS MOTOR SPEEDWAY ★

Eric Kendricks signed a one-year contract with Dallas in 2024 free agency, reuniting with Defensive Coordinator Mike Zimmer, who was his head coach in Minnesota from 2015-21.

Kendricks had quite the debut in his first game wearing the star, tallying 2.0 sacks and an interception at Cleveland (9/8). He became the third player in Cowboys history to have 2.0 sacks and an interception in the same game:

Cowboys with	Multiple Sacks + Inter	ception in	a Game
Player	Game, Date	Sacks	INT
Jim Jeffcoat	@NYĠ, 12/15/85	2.0	1
Tommy Haynes	@NYJ, 10/04/87	2.0	1
Eric Kendricks	@CLE, 09/08/24	2.0	1

Kendricks was also the third NFL player in the last 30 years to have multiple sacks and an interception in his debut for a team:

Players with Multiple Sacks + Interception in a Debut NFL 1994-2024

Player	Game, Date	Sacks	INT
T.J. Watt	IND, 9/11/22	2.0	1
Jerry Hughes	@CLE, 9/10/17	2.0	1
Erić Kendricks	@CLE, 09/08/24	2.0	1

★ UNDER PRESSURE ★

The Cowboys front-six have established themselves as one of the premier pass rushing units in the league. Dallas led the NFL with 271 pressures in 2022, tied for fifth with 264 pressures in 2023 and rank third with 45 pressures in 2024, per *Pro Football Focus*:

QB Pressures per PFF - NFL 2024		
Team	Pressures	
Seattle	50	
Minnesota	49	
Dallas	45	
Kansas City	42	
Detroit	41	
Tampa Bay	41	
Houston	41	

\star Takeaways in Bunches \star

The Cowboys led the NFL in takeaways in both 2021 (34) and 2022 (33), becoming the first team to lead the NFL in takeaways in back-to-back seasons since the Pittsburgh Steelers from 1972-74 (three straight seasons).

Since 2021, the Cowboys lead the NFL in both takeaways (96) and interceptions (62):

Takeaways in the NFL - 2021-24

Team Dallas	INT	FR 34	Takeaways 96
Buffalo		34	9 0 91
San Francisco		29	82
New England		28	80
Indianapolis	44	35	79
Houston		29	79

SPECIAL TEAMS NOTES



BUTTER AUBREY ★

Brandon Aubrey, who spent his collegiate athletic career as a soccer player at Notre Dame, led the NFL in field goals made (36) and ranked third in field goal percentage (94.7%) in 2023. After Aubrey made a game-winning field goal at the LA Chargers (10/16), Dak Prescott called Aubrey "Butter Aubrey" in reference to his historic start and how he played "as smooth as butter."

Aubrey made his first 35 field goal attempts in 2023, an NFL

record for field goals made without a miss to start a career.

Aubrey has made all eight field goal attempts in 2024 - tied for most in the NFL - and the most made field goals through two games by a Cowboys kicker since Richie Cunningham (1997).

Most Field Goals Made - NFL 2024		
Player, Team	FGM	FGA
Brandon Aubrey, Dal	8	8
Chris Boswell, Pit	8	8
Jake Moody, SF	7	7
Ka'imi Fairbairn, Hou	7	7
Austin Seibert, Was	7	7

LONG BALL BRANDON

Aubrey made all 10 field goal attempts from 50-plus yards in 2023, the most 50-yard field goals in a season by any Cowboys player and tied for the second-most 50-yard makes in a season in NFL history:

Most 50-Yard Field Goals Made in a Season - NFL History

	30 T I	urG
Player, Season	FGM	
Daniel Carlson, 2022	11	13
Brandon Aubrey, 2023	10	10
Brandon McManus, 2020		15
Justin Tucker, 2016	10	10
Blair Walsh, 2012	10	10

Aubrey has made three field goals from 50-plus yards in 2024. He is now 13-of-13 on field goals from 50-plus yards in his career, the third-most 50-yard makes in franchise history:

Most 50-Yard Field Goals Made in a Career - Cowboys History

	50+ Y	arG	
Player, Season	FGM	FGA	
Dan Bailey, 2011-17	27	40	
Brett Maher, 2018-22	19	26	
Brandon Aubrey, 2023-24		13	
Rafael Septien, 1978-86	8	19	

Brandon Aubrey has made all 13 field goal attempts of 50-or-more yards to start his career, the most in NFL history. Prior to the game against New Orleans, he was tied with Blair Walsh, who had made 12 straight to begin his career.

POINT PERSON ★

Along with precision, Brandon Aubrey racked up points thanks to touchdowns from all three phases. Aubrey's 157 kicking points led the league in 2023 and were the most points scored in a player's first season in NFL history.

His 185 career kicking points are the second-most through a player's first 18 career games:

Points Scored in First 19 Career Games - NFL History

Player	FGM	FGA	FG%	PAI	Pts
Harrison Butker, 2017-18.	49	53	92.5%	54	201
Brandon Aubrey, 2023-24	44	46	95.7%	53	185
Kevin Butler, 1985-86	38	50	76.0%	59	173
Younghoe Koo, 2017-20	45	52	86.5%	38	173

Aubrey's 157 points in 2023 were also the most points in a season in franchise history, surpassing Emmitt Smith (150):

Points Scored in a Season - Cowboys History

Player, Season	Pts	Player, Season	Pts
Brandon Aubrey, 2023	.157	Dan Bailey, 2011	135
Emmitt Smith, 1995	.150	Greg Zuerlein, 2020	135
Brett Maher, 2022	.137	Emmitt Smith, 1994	132

★ ACCURATE AUBREY

Along with setting the franchise record for field goals made in a season (36), Brandon Aubrey's precision was on display in 2023. Aubrey's 94.7 field goal percentage ranked second in single-season franchise history:

Single-Season Field Goal Percentage - Cowboys History

Player	FGIVI	FGA	FG%	
Chris Boniol, 1995	27	28	96.4%	
Brandon Aubrey, 2023	36	38	94.7%	
Dan Bailey, 2015	30	32	93.8%	
Dan Bailey, 2012	29	31	93.5%	

Aubrey's career 95.7 field goal percentage is the highest field goal percentage by any player in NFL history through 19 career games (min. 20 attempts):

Field Goal Percentage in First 19 Career Games - NFL History

Player	FGM	FGA	FG%	
Brandon Aubrey, 2023-24	44	46	95.7%	
Cameron Dicker, 2022-23	34	36	94.4%	
Blair Walsh, 2012-13	41	44	93.2%	
Dustin Hopkins, 2015-16	37	40	92.5%	

NFL kickers are 35-for-37 on 50-plus yard field goals in 2024, a 94.6% success rate.

SPECIAL TEAMS NOTES, CONT.

44

★ AUBREY ACCOLADES ★

Brandon Aubrey has made 44-of-46 career field goal attempts in just 19 career games. His 44 made field goals are the third-most by an NFL player in their first 19 career contests:

Most Field Goals Made In First 19 Career G	ames	- NFL	History
Player, Seasons Fo	GM F	GA	•
Harrison Butker, 2017-184		53	
Younghoe Koo, 2017-204	-5	52	
Brandon Aubrey, 2023-244	14	46	
Chester Marcol, 1972-734	13	66	

★ BLOCK PARTY ★

Blair Walsh, 2012-1341

The Cowboys were one-of-three teams in the NFL in 2023 with three blocked kicks, joining Cleveland and Pittsburgh. In 2024 Dallas has blocked one extra point and became one-of-six teams to block at least one kick thus far in 2024.

Since John "Bones" Fassel arrived as Dallas' special teams coordinator in 2020, the Cowboys 11 blocked kicks lead the NFL (punts, field goals and PATs):

Blocked Kicks - NFL 2020-24				
Team	BIKPAT	BIkFG	BlkPunt	BlkKck
Dallas	3	2	6	11
Cleveland	2	6	0	8
Pittsburgh	2	2	4	8
Indianapolis	1	1	6	8
Minnesota		3	3	8

★ TURPIN TIME ★

Dallas Cowboys return man KaVontae Turpin returned a punt 60 yards for a touchdown in Week One at Cleveland (9/8), the only punt return for a touchdown in the NFL last week. The score marked Dallas' first punt return for a touchdown since Ryan Switzer had an 83-yard return in 2017.

With the touchdown, Turpin also became the fourth player in Cowboys history to record a punt return TD, a rushing TD and a receiving TD over the course of a career. Only Bob Hayes, Kevin Williams and Wane McGarity have accomplished all three.

★ THE PUNT-ISHER ★

Bryan Anger had a career season in 2023 and was selected to his second career Pro Bowl. Anger punted 44 times and had a net average of 44.9, second in the NFL and setting the single-season franchise record:

Single-Season Net Punti	ng Avera	ige - Cowbo	oys History
Player	Punts	Net Yds	NetAvg
Brýan Anger, 2023	44	1,975	44.9
Bryan Anger, 2021	65	2,900	44.6
Bryan Anger, 2022	68	2,913	42.8

Anger's 44.9 net punting average also finished fifth in single-season NFL history.

Anger also led the NFL and set the single-season franchise record in gross punting average (51.4). Anger's 51.4 punting average also ranks third in a season in NFL history:

Single-Season Gross Punting	g Average - NI	FL History
Player Punt		NetAvg
Ryan Stonehouse, 2022 90	4,779	53.1
Ryan Stonehouse, 2023 53		53.1
Bryan Anger, 2023 44		51.4



2024 DALLAS COWBOYS UNOFFICIAL DEPTH CHART

(As of September 17, 2024)

OFFENSE

WR	88 CeeDee Lamb	83 Jalen Brooks
LT	60 Tyler Guyton	76 Asim Richards
LG	73 Tyler Smith	66 T.J. Bass
С	56 Cooper Beebe	67 Brock Hoffman
RG	70 Zack Martin	66 T.J. Bass
RT	78 Terence Steele	79 Matt Waletzko
TE	87 Jake Ferguson	86 Luke Schoonmak

WR 1 Jalen Tolbert 9 KaVontae Turpin

WR 3 Brandin Cooks 80 Ryan Flournoy
QB 4 Dak Prescott 10 Cooper Rush

RB 15 Ezekiel Elliott

10 Cooper Rush 23 Rico Dowdle 19 Trey Lance40 Hunter Luepke

91 Tyrus Wheat

89 Brevyn Spann-Ford

81 John Stephens

epke 42 Deuce Vaughn

DEFENSE

DE	90 DeMarcus Lawrence	99 Chauncey Golston
NT	58 Mazi Smith	93 Linval Joseph
DT	97 Osa Odighizuwa	98 Jordan Phillips
DE	11 Micah Parsons	94 Marshawn Kneeland
LB	35 Marist Liufau	13 DeMarvion Overshown
LB	50 Eric Kendricks	57 Buddy Johnson
LB	18 Damone Clark	
CB	7 Trevon Diggs	29 C.J. Goodwin
NCB	2 Jourdan Lewis	24 Israel Mukuamu

NCB2 Jourdan Lewis24 Israel MukuamuCB21 Caelen Carson25 Andrew BoothS6 Donovan Wilson14 Markquese BellS28 Malik Hooker30 Juanyeh Thomas

SPECIALISTS

K	17	Brandon Aubrey
Р	5	Bryan Anger
LS	44	Trent Sieg
Н	5	Bryan Anger
ΚD	0	Kallontan Turnin

KR 9 KaVontae Turpin 30 Juanyeh ThomasPR 9 KaVontae Turpin 42 Deuce Vaughn

23 Rico Dowdle

PRONUNCIATION GUIDE

Markquese Bell	mar-KEESE
Damone Clark	
Trevon Diggs	TRAY-von
Rico Dowdle	
Ryan Flournoy	fla-NOY
Linval Joseph	LIN-vahl
Marist Liufau	MARE-ist LEE-oo-FOW
Hunter Luepke	
Israel Mukuamu	M00-kwah-moo

oh-DIGGY-zoowa
de-MAR-vee-on over-SHOWN
AH-sum
SKOON-maker
SIG
MAH-zee
ONE-yay
ONE-yay kuh-VON-tay

COACHING STAFF

HEAD COACH: Mike McCarthy

ASSISTANTS: Jeff Blasko (Running Game Coordinator/Running Backs), Ramon Chinyoung (Asst. Offensive Line/Quality Control), Greg Ellis (Asst. Defensive Line/Quality Control), John Fassel (Special Teams Coordinator), Ryan Feder (Asst. Quarterbacks/Game Management), Cristian Garcia (Asst. Defensive Backs/Quality Control), Paul Guenther (Def. Run Game Coordinator), Evan Harrington (Offensive Assistant/Minority Fellowship), Al Harris (Asst. Head Coach/Defensive Backs), Chase Haslett (Pass Game Specialist), Cannon Matthews (Safeties), Scott McCurley (Linebackers), Harold Nash (Strength & Conditioning Coordinator), Robert Prince (Pass Game Coordinator/Wide Receivers), Justin Rudd (Coaching Operations Manager/Football Analytics), Brian Schottenheimer (Offensive Coordinator), Steve Shimko (Offensive Assistant/Quality Control), Eric Simonelli (Head Coach Assistant/Quality Control), Cedric Smith (Assistant Strength & Conditioning), Kendall Smith (Assistant Strength & Conditioning), Mike Solari (Offensive Line), Rayna Stewart (Assistant Special Teams), Darian Thompson (Asst. Linebackers/Quality Control), Scott Tolzien (Quarterbacks), Lunda Wells (Tight Ends), Jeff Zgonina (Defensive Line), Mike Zimmer (Defensive Coordinator).

2024 DALLAS COWBOYS ALPHABETICAL ROSTER

NO.	NAME	POS	НТ	WT	DOB	EXP	COLLEGE	HOMETOWN
				214			California	
5 17	Anger, Bryan Aubrey, Brandon	P K	6-3 6-3	208	10/6/1988 3/14/1995	13 2	Notre Dame	Camarillo, Calif. St. Louis, Mo.
66	Bass, T.J.	G	6-4	315	3/31/1999	2	Oregon	Deming, Wash.
56	Beebe, Cooper	G/C	6-3	322	5/19/2001	R	Kansas State	Kansas City, Kansas
14	Bell, Markquese	S	6-2	218	12/31/1999	3	Florida A&M	Bridgeton, N.J.
25	Booth, Andrew	CB	6-0	200	9/28/2000	3	Clemson	Lawrenceville, Ga.
83	Brooks, Jalen	WR	6-1	203	5/7/2000	2	South Carolina	Harrisburg, N.C.
21	Carson, Caelen	CB	6-0	193	3/3/2002	R	Wake Forest	Waldorf, Maryland
18	Clark, Damone	LB	6-2	245	6/28/2000	3	Louisiana State	Baton Rouge, La.
3	Cooks, Brandin	WR	5-10	193	9/25/1993	11	Oregon State	Stockton, Calif.
7	Diggs, Trevon	CB	6-1	204	9/20/1998	5	Alabama	Gaithersburg, Md.
23	Dowdle. Rico	RB	5-11	218	6/14/1998	5	South Carolina	Asheville, N.C.
15	Elliott. Ezekiel	RB	6-0	226	7/22/1995	9	Ohio State	St. Louis. Mo.
87	Ferguson, Jake	TE	6-5	252	1/18/1999	3	Wisconsin	Madison, Wisc.
80	Flournoy, Ryan	WR	6-1	202	10/27/1999	R	Southeast Missouri State	Hazelcrest, III.
99	Golston, Chauncey	DE	6-5	285	2/10/1998	4	lowa	Detroit, Mich.
29	Goodwin, C.J.	СВ	6-3	195	2/4/1990	9	California (PA)	Wheeling, W.V.
60	Guyton, Tyler	T	6-7	322	6/11/2002	R	Oklahoma	Austin, TX
67	Hoffman, Brock	Ċ	6-4	315	7/2/1999	2	Virginia Tech	Statesville, N.C.
28	Hooker, Malik	S	6-1	215	4/2/1996	8	Ohio State	New Castle, Pa.
57	Johnson, Buddy	LB	6-2	240	2/27/1999	2	Texas A&M	Dallas, TX
93	Joseph, Linval	NT	6-4	329	10/10/1988	15	East Carolina	Christiansted, U.S. Virgin Islands
50	Kendricks, Eric	LB	6-0	232	2/29/1992	10	UCLA	Fresno, Calif.
94	Kneeland, Marshawn	DE	6-3	267	7/8/2001	R	Western Michigan	Grand Rapids, Mich.
88	Lamb, CeeDee	WR	6-2	197	4/8/1999	5	Oklahoma	Richmond, Texas
19	Lance, Trey	QB	6-4	226	5/9/2000	4	North Dakota State	Marshall, Minn.
90	Lawrence, DeMarcus	ĎΕ	6-3	254	4/28/1992	11	Boise State	Aiken, S.C.
2	Lewis, Jourdan	СВ	5-10	190	8/31/1995	8	Michigan	Detroit Mich.
35	Liufau, Marist	LB	6-2	234	2/9/2001	Ř	Notre Dame	Kalihi, Hawaii
40	Luepke, Hunter	FB	6-1	245	2/28/2000	2	North Dakota State	Spencer, Wisc.
70	Martin, Zack	G	6-4	315	11/20/1990	11	Notre Dame	Indianapolis, Ind.
24	Mukuamu, Israel	Š	6-4	215	11/28/1999	4	South Carolina	Charlotte, N.C.
97	Odighizuwa, Osa	DT	6-2	294	8/13/1998	4	UCLA	Dayton, Ohio
13	Overshown, DeMarvion	LB	6-3	230	8/13/2000	2	Texas	Arp, Texas
11	Parsons, Micah	DE	6-3	250	5/26/1999	4	Penn State	Harrisburg, Pa.
98	Phillips, Jordan	DT	6-6	341	9/21/1992	10	Oklahoma	Towanda, Kan.
4	Prescott, Dak	QB	6-2	228	7/29/1993	9	Mississippi State	Haughton, La.
76	Richards, Asim	Ť	6-4	315	10/2/2000	2	North Carolina	Philadelphia, Pa.
10	Rush, Cooper	QB	6-3	224	11/21/1993	7	Central Michigan	Charlotte, Mich.
86	Schoonmaker, Luke	ŤΕ	6-5	255	9/28/1998	2	Michigan	Hamden, Conn,
44	Sieg, Trent	LS	6-3	240	5/19/1995	7	Colorado State	Eaton, Colo.
58	Smith, Mazi	DT	6-3	328	6/16/2001	2	Michigan	Grand Rapids, Mich.
73	Smith, Tyler	G/T	6-5	320	4/3/2001	3	Tulsa	Fort Worth, Texas
89	Spann-Ford, Brevyn	TE	6-6	260	12/27/1999	Ř	Minnesota	St. Cloud, Minn.
78	Steele, Terence	T	6-6	320	6/4/1997	5	Texas Tech	Cibolo, Texas
81	Stephens, John	TE	6-6	245	9/23/1999	2	Louisiana-Lafayette	Logansport, LA.
30	Thomas, Juanyeh	S	6-1	215	6/24/2000	2	Georgia Tech	Niceville, Fla.
1	Tolbert, Jalen	WR	6-1	200	2/27/1999	3	South Alabama	Mobile, Ala.
9	Turpin, KaVontae	WR	5-7	155	8/2/1996	3	TCU	Monroe, La.
42	Vaughn, Deuce	RB	5-5	180	11/2/2001	2	Kansas State	Round Rock, Texas
79	Waletzko, Matt	T	6-8	320	12/15/1999	3	North Dakota	Cold Spring, Minn.
91	Wheat, Tyrus	DE	6-2	263	12/8/1999	2	Mississippi State	Amite, La.
6	Wilson, Donovan	S	6-0	205	2/21/1995	6	Texas A&M	Shreveport, La.
DDACTI	CE SQUAD							·
75	Ball, Josh	Т	6-8	320	5/15/1998	4	Marshall	Fredericksburg, Va.
31	Butler, Josh	CB	6-0	186	11/25/1996	1	Michigan State	Mesquite, Texas
20	Cook, Dalvin	RB	5-10	210	8/10/1995	8	Florida State	Opa-locka, FL
16	Cropper, Jalen	WR	5-11	180	5/3/2001	1	Fresno State	Parlier, Calif.
34	Davis, Malik	RB	5-10	205	11/26/1998	2	Florida	Tamp, Fla.
95	Davis, Marik Daxon, Denzel	DT	6-2	304	3/27/1999	R	Illinois	Nassau, Bahamas
85	Fant, Princeton	TE	6-2	250	3/11/1999	1	Tennessee	Nashville, Tenn.
43	Hall, Kemon	CB	5-11	190	6/2/1997	2	North Texas	Calhoun City, Miss.
84	Harmon, Kelvin	WR	6-2	215	12/15/1996	3	North Carolina State	Palmyra, N.J.
47	Harris, Darius	LB	6-2	238	1/17/1996	5	Middle Tennessee	Horn Lake, Miss.
96	Hoskins, Phil	DT	6-5	315	1/2/1997	4	Kentucky	Toledo, OH
33	Johnson, Emany	S	6-2	218	11/17/2000	R	Nevada	Richmond, Calif.
55	Lawson, Carl	DE	6-2	265	6/29/1995	8	Auburn	Alpharetta, GA
59	Mogensen, Brock	LB	6-2	234	2/9/2001	R	South Dakota	Farmington, Minn.
27	Oruwariye, Amani	CB	6-2	202	2/9/1996	5	Penn State	Tampa, Fla.
65	Shepley, Dakoda	G	6-4	290	12/27/1994	3	British Columbia	Windsor, Ontario
41	Vigil, Nick	LB	6-2	230	8/20/1993	9	Utah State	Plain City, Utah
	•		J L	_00	0, 20, 1770	•	0.000	3, 3
	E/INJURED	0.0		000	7/10/1000	•	France State	Madasta Calif
26	Bland, DaRon	CB	6-2	202	7/12/1999	3	Fresno State	Modesto, Calif.
64	Bostick, Earl	T	6-6	315	12/31/1998	1	Kansas	Barnwell, S.C.
71	Edoga, Chuma	0L	6-4	315	5/25/1997	6	Southern California	Atlanta, Ga.
51	Johnson, Durrell	DE	6-3	260	6/26/1998	1	Liberty	Baltimore, Md.
62	Thomas, Nate	G/T	6-5	332	8/22/2001	R	Louisiana	New Orleans, La.
54	Williams, Sam	DE	6-4	262	3/31/1999	3	Mississippi	Montgomery, Ala.

2024 DALLAS COWBOYS NUMERICAL ROSTER

NO.	NAME	-				EMB.	0011505	1101111100
NO.	NAME	POS	HT	WT	AGE	EXP	COLLEGE	HOW ACQ
1	Jalen Tolbert	WR	6-1	200	25	3	South Alabama	D3-'22
2	Jourdan Lewis	CB	5-10	190	29	8	Michigan	D3-'17
3	Brandin Cooks	WR	5-10	193	30	11	Oregon State	T(Hou)-'23
4	Dak Prescott	QB	6-2	228	31	9	Mississippi State	D4b-'16
5	Bryan Anger	P	6-3	214	35	13	California	FA-'21
6	Donovan Wilson	S	6-0	205	29	6	Texas A&M	D6-'19
7	Trevon Diggs	CB	6-1	204	25	5	Alabama	D2-'20
9	KaVontae Turpin	WR	5-7	155	28	3 7	TCU	UDFA-'22
10	Cooper Rush	QB	6-3	224	30		Central Michigan	FA-'20 D1-'21
11 13	Micah Parsons DeMarvion Overshown	DE LB	6-3	250	25 24	2	Penn State	D1-21 D3-'23
	Markquese Bell	S	6-3 6-2	230	24 24	3	Texas Florida A&M	UDFA-'22
14 15	Ezekiel Elliott	RB	6-2 6-0	218 226	29	3 9	Ohio State	FA-'24
17	Brandon Aubrev	K	6-3	208	29	2	Notre Dame	FA-24 FA-'23
18	Damone Clark	LB	6-3 6-2	245	29	3	Louisiana State	D5c-'22
19	Trey Lance	QB	6-4	226	24	4	North Dakota State	T(SF)-'23
21	Caelen Carson	CB	6-0	193	22	R	Wake Forest	D5-'24
23	Rico Dowdle	RB	5-11	218	26	5	South Carolina	UDFA-'20
24	Israel Mukuamu	S	6-4	215	24	4	South Carolina South Carolina	D6b-'21
25	Andrew Booth	CB	6-0	200	23	3	Clemson	T(MIN)-'24
28	Malik Hooker	S	6-1	215	28	8	Ohio State	FA-'21
29	C.J. Goodwin	CB	6-3	195	20 34	9	California (PA)	PS(Cin)-'18
30	Juanyeh Thomas	S	6-3 6-1	215	34 24	2	Georgia Tech	UDFA-'22
30 35	Marist Liufau	S LB	6-1 6-2	215	24 23	Z R	Notre Dame	D3b-'24
35 40	Marist Liutau Hunter Luepke	FB LB	6-2 6-1	234 245	23 24	к 2	North Dakota State	UDFA-'23
42		RB	5-5		22	2		D6b-'23
	Deuce Vaughn Trent Sieg	LS LS	5-5 6-3	180 240	22	7	Kansas State Colorado State	рбб-23 FA-'23
44	Fric Kendricks	LS LB			29 32		UCLA	FA-23 FA-'24
50		G/C LB	6-0	232		10 D	UCLA Kansas State	FA-'24 D3a-'24
56 57	Cooper Beebe Buddy Johnson	G/C LB	6-3 6-2	322 240	23 25	R 2	Kansas State Texas A&M	D3a-24 FA '23
58					23		Michigan	D1-'23
	Mazi Smith	DT	6-3	328		2		
60	Tyler Guyton	T	6-7 6-4	322	22 25	R	Oklahoma	D1-'24 UDFA-'23
66	T.J. Bass	G		315		2	Oregon	UDFA-23 FA-'22
67	Brock Hoffman	C G	6-4	315	25	2	Virginia Tech	D1-'14
70	Zack Martin		6-4	315	33	11	Notre Dame	
73	Tyler Smith	G/T	6-5	320	23	3	Tulsa	D1-'22
76	Asim Richards	Ţ	6-4	315	23	2	North Carolina	D5-'23
78	Terence Steele	Ţ	6-6	320	27	5	Texas Tech	UDFA-'20
79	Matt Waletzko	T	6-8	320	24 24	3	North Dakota	D5a-'22 D6-'24
80	Ryan Flournoy	WR	6-1	202		R	Southeast Missouri State	UDFA-'23
81	John Stephens Jalen Brooks	TE	6-6	245	24	2	Louisiana-Lafayette South Carolina	D7-'23
83		WR	6-1	203	24 25	2		D7-23 D2-'23
86	Luke Schoonmaker	TE	6-5	255		2	Michigan	
87	Jake Ferguson	TE	6-5	252	25	3	Wisconsin	D4-'22
88	CeeDee Lamb	WR	6-2	197	25	5	Oklahoma	D1-20
89	Brevyn Spann-Ford	TE	6-6	260	24	R	Minnesota	UDFA-'24
90	DeMarcus Lawrence	DE DE	6-3	254	32	11	Boise State	D2-'14 UDFA-'23
91	Tyrus Wheat		6-2	263	24	2	Mississippi State	
93	Linval Joseph	NT DE	6-4	329	35 23	15 R	East Carolina	FA-'24
94	Marshawn Kneeland		6-3	267			Western Michigan	D2-'24
97	Osa Odighizuwa	DT	6-2	294	26 21	4 10	UCLA Oklahoma	D3a-'21 T(NYG)-'24
98	Jordan Phillips	DT DE	6-6	341	31	10	Oklahoma	
99	Chauncey Golston	DΕ	6-5	285	26	4	lowa	D3b-'21
PRACTICE								
16	Jalen Cropper	WR	5-11	180	23	1	Fresno State	UDFA-'23
20	Dalvin Cook	RB	5-10	210	29	8	Florida State	FA-'24
27	Amani Oruwariye	CB	6-2	202	28	5	Penn State	FA-'24
31	Josh Butler	CB	6-0	186	27	1	Michigan State	FA-'23
33	Emany Johnson	S	6-2	218	23	R	Nevada	UDFA-'24
34	Malik Davis	RB	5-10	205	25	2	Florida	UDFA-'22
41	Nick Vigil	LB	6-2	230	31	9	Utah State	FA-'24
43	Kemon Hall	CB	5-11	190	27	2	North Texas	W(SF)-'24
47	Darius Harris	LB	6-2	238	28	5	Middle Tennessee	FA-'24
55	Carl Lawson	DE	6-2	265	29	8	Auburn	FA-'24
			6-2	234	23	R	South Dakota	UDFA-'24
59	Brock Mogensen	LB	0-2			3	British Columbia	FA-'23
59 65		LB G	6-4	290	29	•		
59	Brock Mogensen			290 320	29 26	4	Marshall	D4b-'21
59 65	Brock Mogensen Dakoda Shepley	G	6-4					
59 65 75	Brock Mogensen Dakoda Shepley Josh Ball	G T	6-4 6-8	320	26	4	Marshall	D4b-'21
59 65 75 84 85	Brock Mogensen Dakoda Shepley Josh Ball Kelvin Harmon	G T WR	6-4 6-8 6-2	320 215	26 27	4 3	Marshall North Carolina State	D4b-'21 FA-'24
59 65 75 84	Brock Mogensen Dakoda Shepley Josh Ball Kelvin Harmon Princeton Fant	G T WR TE	6-4 6-8 6-2 6-2	320 215 250	26 27 25	4 3 1	Marshall North Carolina State Tennessee	D4b-'21 FA-'24 UDFA-'23
59 65 75 84 85 95 96	Brock Mogensen Dakoda Shepley Josh Ball Kelvin Harmon Princeton Fant Denzel Daxon Phil Hoskins	G T WR TE DT	6-4 6-8 6-2 6-2 6-2	320 215 250 304	26 27 25 25	4 3 1 R	Marshall North Carolina State Tennessee Illinois	D4b-'21 FA-'24 UDFA-'23 UDFA-'24
59 65 75 84 85 95 96 RESERVE /	Brock Mogensen Dakoda Shepley Josh Ball Kelvin Harmon Princeton Fant Denzel Daxon Phil Hoskins	G T WR TE DT DT	6-4 6-8 6-2 6-2 6-2 6-5	320 215 250 304 315	26 27 25 25 27	4 3 1 R 4	Marshall North Carolina State Tennessee Illinois Kentucky	D4b-'21 FA-'24 UDFA-'23 UDFA-'24 FA-'24
59 65 75 84 85 95 96 RESERVE / 26	Brock Mogensen Dakoda Shepley Josh Ball Kelvin Harmon Princeton Fant Denzel Daxon Phil Hoskins INJURED DaRon Bland	G T WR TE DT DT	6-4 6-8 6-2 6-2 6-2 6-5	320 215 250 304 315	26 27 25 25 27 25	4 3 1 R 4	Marshall North Carolina State Tennessee Illinois Kentucky Fresno State	D4b-'21 FA-'24 UDFA-'23 UDFA-'24 FA-'24 D5b-'22
59 65 75 84 85 95 96 RESERVE / 26 51	Brock Mogensen Dakoda Shepley Josh Ball Kelvin Harmon Princeton Fant Denzel Daxon Phil Hoskins INJURED DaRon Bland Durrell Johnson	G T WR TE DT DT CB	6-4 6-8 6-2 6-2 6-2 6-5 6-2 6-3	320 215 250 304 315 202 260	26 27 25 25 27 25 27	4 3 1 R 4	Marshall North Carolina State Tennessee Illinois Kentucky Fresno State Liberty	D4b-'21 FA-'24 UDFA-'23 UDFA-'24 FA-'24 D5b-'22 UDFA-'23
59 65 75 84 85 95 96 RESERVE / 26 51 54	Brock Mogensen Dakoda Shepley Josh Ball Kelvin Harmon Princeton Fant Denzel Daxon Phil Hoskins INJURED DaRon Bland Durrell Johnson Sam Williams	G T WR TE DT DT CB DE DE	6-4 6-8 6-2 6-2 6-2 6-5 6-2 6-3 6-4	320 215 250 304 315 202 260 262	26 27 25 25 27 25 27 25 26 25	4 3 1 R 4	Marshall North Carolina State Tennessee Illinois Kentucky Fresno State Liberty Mississippi	D4b-'21 FA-'24 UDFA-'23 UDFA-'24 FA-'24 D5b-'22 UDFA-'23 D2-'22
59 65 75 84 85 95 96 RESERVE / 26 51 54 62	Brock Mogensen Dakoda Shepley Josh Ball Kelvin Harmon Princeton Fant Denzel Daxon Phil Hoskins INJURED DaRon Bland Durrell Johnson Sam Williams Nate Thomas	G T WR TE DT DT CB DE DE G/T	6-4 6-8 6-2 6-2 6-2 6-5 6-2 6-3 6-4 6-5	320 215 250 304 315 202 260 262 332	26 27 25 25 27 25 26 25 26 25 23	4 3 1 R 4 3 1 3 R	Marshall North Carolina State Tennessee Illinois Kentucky Fresno State Liberty Mississippi Louisiana	D4b-'21 FA-'24 UDFA-'23 UDFA-'24 FA-'24 D5b-'22 UDFA-'23 D2-'22 D7a-'24
59 65 75 84 85 95 96 RESERVE / 26 51 54	Brock Mogensen Dakoda Shepley Josh Ball Kelvin Harmon Princeton Fant Denzel Daxon Phil Hoskins INJURED DaRon Bland Durrell Johnson Sam Williams	G T WR TE DT DT CB DE DE	6-4 6-8 6-2 6-2 6-2 6-5 6-2 6-3 6-4	320 215 250 304 315 202 260 262	26 27 25 25 27 25 27 25 26 25	4 3 1 R 4	Marshall North Carolina State Tennessee Illinois Kentucky Fresno State Liberty Mississippi	D4b-'21 FA-'24 UDFA-'23 UDFA-'24 FA-'24 D5b-'22 UDFA-'23 D2-'22

2024 DALLAS COWBOYS POSITIONAL ROSTER

NO.	NAME	POS.	HT.	WT.	AGE	EXP.	COLLEGE	HOW ACQ.
				OLIARTE	ERBACKS (3)			
4	Dak Prescott	QB	6-2	228	31	9	Mississippi State	D4b-'16
10	Cooper Rush	QB	6-3	224	30	7	Central Michigan	FA-'20
19	Trey Lance	QB	6-4	226	24	4	North Dakota State	T(SF)-'23
	,				G BACKS (4)			,
15	Ezekiel Elliott	RB	6-0	226	29	9	Ohio State	FA-'24
23	Rico Dowdle	RB	5-11	218	26	5	South Carolina	UDFA-'20
40	Hunter Luepke	FB	6-1	245	24	2	North Dakota State	UDFA-'23
42	Deuce Vaughn	RB	5-5	180	22	2	Kansas State	D6b-'23
					CEIVERS (6)			
1	Jalen Tolbert	WR	6-1	200	25	3	South Alabama	D3-'22
3	Brandin Cooks	WR	5-10	193	30	11	Oregon State	T(Hou)-'23
9	KaVontae Turpin	WR	5-7	155	28	3	TCU	UDFA-'22
80	Ryan Flournoy	WR	6-1	202	24	R	Southeast Missouri State	D6-'24
33	Jalen Brooks	WR	6-1	203	24	2	South Carolina	D7-'23
88	CeeDee Lamb	WR	6-2	197	25	5	Oklahoma	D1-20
					FENDS (4)			
81	John Stephens	TE	6-6	245	24	2	Louisiana-Lafayette	UDFA-'23
86	Luke Schoonmaker	TE	6-5	255	25	2	Michigan	D2-'23
87	Jake Ferguson	TE	6-5	252	25	3	Wisconsin	D4-'22
89	Brevyn Spann-Ford	TE	6-6	260	24	R	Minnesota	UDFA-'24
					IVE LINE (9)			
56	Cooper Beebe	G/C	6-3	322	23	R	Kansas State	D3a-'24
60	Tyler Guyton	T	6-7	322	22	R	Oklahoma	D1-'24
56	T.J. Bass	G	6-4	315	25	2	Oregon	UDFA-'23
57	Brock Hoffman	С	6-4	315	25	2	Virginia Tech	FA-'22
70	Zack Martin	G	6-4	315	33	11	Notre Dame	D1-'14
73	Tyler Smith	G/T	6-5	320	23	3	Tulsa	D1-'22
76	Asim Richards	T	6-4	315	23	2	North Carolina	D5-'23
78	Terence Steele	Ţ	6-6	320	27	5	Texas Tech	UDFA-'20
79	Matt Waletzko	Т	6-8	320	24	3	North Dakota	D5a-'22
					IVE LINE (9)	<u>.</u>		
11	Micah Parsons	DE	6-3	250	25	4	Penn State	D1-'21
58	Mazi Smith	DT	6-3	328	23	2	Michigan	D1-'23
90	DeMarcus Lawrence	DE	6-3	254	32	11	Boise State	D2-'14
91	Tyrus Wheat	DE NT	6-2 6-4	263 329	24 35	2 15	Mississippi State	UDFA-'23
93 94	Linval Joseph	DE	6-3	267	23	R	East Carolina	FA-'24 D2-'24
97	Marshawn Kneeland Osa Odighizuwa	DT	6-2	294	26	4	Western Michigan UCLA	D3a-'21
97 98	Jordan Phillips	DT	6-6	341	31	10	Oklahoma	T(NYG)-'24
99	Chauncey Golston	DE	6-5	285	26	4	lowa	D3b-'21
,,	Chauncey doiston	<i>DE</i>	0.0		ACKERS (5)	•	lowa	D30° 21
10	DeMarvier Overshown	LB	6-3	230	24	2	Toyon	D3-'23
13 18	DeMarvion Overshown Damone Clark	LB	6-2	245	24	3	Texas Louisiana State	D3- 23 D5c-'22
16 35	Marist Liufau	LB	6-2	234	23	R	Notre Dame	D3b-'24
50	Eric Kendricks	LB	6-0	232	32	10	UCLA	FA-'24
57	Buddy Johnson	LB	6-2	240	25	2	Texas A&M	FA '23
	,				E BACKS (10)			
2	Jourdan Lewis	СВ	5-10	190	29	8	Michigan	D3-'17
<u>2</u> 5	Donovan Wilson	S	6-0	205	29	6	Texas A&M	D6-'19
7	Trevon Diggs	СВ	6-1	204	25	5	Alabama	D2-'20
14	Markquese Bell	S	6-2	218	24	3	Florida A&M	UDFA-'22
21	Caelen Carson	СВ	6-0	193	22	R	Wake Forest	D5-'24
24	Israel Mukuamu	S	6-4	215	24	4	South Carolina	D6b-'21
25	Andrew Booth	СВ	6-0	200	23	3	Clemson	T(MIN)-'24
28	Malik Hooker	S	6-1	215	28	8	Ohio State	FA-'21 [^]
29	C.J. Goodwin	CB	6-3	195	34	9	California (PA)	PS(Cin)-'18
30	Juanyeh Thomas	S	6-1	215	24	2	Georgia Tech	UDFA-'22
				SPECI	ALISTS (3)			
_	Bryan Anger	Р	6-3	214	35	13	California	FA-'21
)	, ,							
5 17	Brandon Aubrey	K LS	6-3 6-3	208	29 29	2	Notre Dame	FA-'23

HOW THE COWBOYS WERE BUILT/CONTRACT STATUS

YEAR	DRAFT PICKS (32)	FREE AGENTS (10)	COLLEGE FREE AGENTS (12)	TRADES/WAIVERS (4)	PRACTICE SQUAD (1)
2014	Z. Martin (1st) D. Lawrence (2nd)				
2016	E. Elliott (1st) D. Prescott (4th)				
2017	J. Lewis (3rd)				
2018					C. Goodwin (PS Cin -'18)
2019	D. Wilson (6th)				
2020	C. Lamb (1st) T. Diggs (2nd)	C. Rush (FA-'20)	R. Dowdle (UDFA-'20) T. Steele (UDFA-'20)		
2021	M. Parsons (1st) O. Odighizuwa (3rd-a) C. Golston (3rd-b) I. Mukuamu (6th-b)	B. Anger (FA-'21) M. Hooker (FA-'21)			
2022	T. Smith (1st) S. Williams (2nd) * J. Tolbert (3rd) J. Ferguson (4th) D. Bland (5th) * D. Clark (5th) M. Waletzko (5th)	B. Hoffman (FA-'22)	M. Bell (UDFA-'22) J. Thomas (UDFA-'22) K. Turpin (UDFA-'22)		
2023	M. Smith (1st) L. Schoonmaker (2nd) D. Overshown (3rd) A. Richards (5th) D. Vaughn (6th) J. Brooks (7th)	B. Aubrey (FA-'23) C. Edoga (UFA Atl -'23) * B. Johnson (FA '23) T. Sieg (FA-'23)	T. Bass (UDFA-'23) E. Bostick (UDFA-'23) * D. Johnson (UDFA-'23) * H. Luepke (UDFA-'23) J. Stephens (UDFA-'23) T. Wheat (UDFA-'23)	B. Cooks (T Hou -'23) T. Lance (T SF -'23)	
2024	T. Guyton (1st) M. Kneeland (2nd) C. Beebe (3rd-a) M. Liufau (3rd-b) C. Carson (5th) R. Flournoy (6th) N. Thomas (7th-a) *	L. Joseph (FA-'24) E. Kendricks (FA-'24)	B. Spann-Ford (UDFA-'24)	A. Booth (T MIN -'24) J. Phillips (T NYG -'24)	

Key: * Reserve/Injured

	CONTRACT STATUS									
PLAYER	SIGNED THROUGH	PLAYER	SIGNED THROUGH	PLAYER	SIGNED THROUGH					
Bryan Anger	2024	Tyler Guyton	2027	Dak Prescott	2028					
Brandon Aubrey	2025	Brock Hoffman	2024	Asim Richards	2026					
T.J. Bass	2025	Malik Hooker	2026	Cooper Rush						
Cooper Beebe	2027	Buddy Johnson	2025	Luke Schoonmaker	2026					
Markquese Bell	2024	Durrell Johnson *	2025	Trent Sieg	2024					
DaRon Bland *	2025	Linval Joseph	2024	Mazi Smith	2026					
Andrew Booth	2025	Eric Kendricks	2024	Tyler Smith	2025					
Earl Bostick *	2025	Marshawn Kneeland	2027	Brevyn Spann-Ford	2024					
Jalen Brooks	2026	CeeDee Lamb	2028	Terence Steele	2028					
Caelen Carson	2027	Trey Lance	2024	John Stephens	2025					
Damone Clark	2025	DeMarcus Lawrence	2024	Juanyeh Thomas	2025					
Brandin Cooks	2024	Jourdan Lewis	2024	Nate Thomas *	2027					
Trevon Diggs	2028	Marist Liufau	2027	Jalen Tolbert	2025					
Rico Dowdle	2024	Hunter Luepke	2025	KaVontae Turpin	2024					
Chuma Edoga *	2024	Zack Martin	2024	Deuce Vaughn	2026					
	2026	Israel Mukuamu	2024		2025					
Jake Ferguson	2025	Osa Odighizuwa	2024	Tyrus Wheat	2024					
Ryan Flournoy	2027	DeMarvion Overshown	2026		2025					
Chauncey Golston	2024	Micah Parsons	2024	Donovan Wilson	2025					
	2024	Jordan Phillips	2024							

2024 DALLAS COWBOYS CONTRACT ANALYSIS

	OFFENSE	2024	2025	2026	2027	2028	2029	2030
	Lance, Trey		UFA					
QB	Prescott, Dak						UFA	
٥	Rush, Cooper		UFA					
	Dowdle, Rico		UFA					
RB	Elliott, Ezekiel		UFA					
2	Luepke, Hunter			RFA	UFA			
	Vaughn Deuce				UFA			
	Brooks, Jalen				UFA			
	Cooks, Brandin		UFA					
WR	Flournoy, Ryan					UFA		
	Lamb, CeeDee						UFA	
	Tolbert, Jalen			UFA				
	Turpin, KaVontae		RFA	UFA				
	Ferguson, Jake			UFA				
Щ	Schoonmaker, Luke				UFA			
-	Spann-Ford, Brevyn				RFA	UFA		
	Stephens, John			RFA	UFA			
	Bass, T.J.			RFA	UFA			
	Beebe, Cooper					UFA		
	Bostick, Earl (IR)*			ERFA	RFA	UFA		
	Edoga, Chuma (IR)*		UFA					
	Guyton, Tyler					OPTION	UFA	
	Hoffman, Brock		ERFA	RFA	UFA			
0	Martin, Zack		UFA					
	Richards, Asim				UFA			
	Smith, Tyler			OPTION	UFA			
	Steele, Terence						UFA	
	Thomas, Nate (IR)*					UFA		
	Waletzko, Matt			UFA				

	DEFENSE	2024	2025	2026	2027	2028	2029	2030
	Golston, Chauncey		UFA					
	Johnson, Durrell (IR)*			ERFA	RFA	UFA		
	Joseph, Linval		UFA					
	Kneeland, Marshawn					UFA		
	Lawrence, DeMarcus		UFA					
	Odighizuwa, Osa		UFA					
-	Parsons, Micah		OPTION	UFA				
	Philips, Jordan		UFA					
	Smith, Mazi				OPTION	UFA		
	Wheat, Tyrus		ERFA	RFA	UFA			
	Williams, Sam (IR)*			UFA				
	Clark, Damone			UFA				
_	Johnson, Buddy			UFA				
<u> </u>	Kendricks, Eric		UFA					
-	Liufau, Marist					UFA		
	Overshown, DeMarvion				UFA			
	Bell, Markquese		RFA	UFA				
	Bland, DaRon (IR-R)*			UFA				
	Booth, Andrew			UFA				
	Carson, Caelen					UFA		
_ m	Diggs, Trevon						UFA	
DB	Goodwin, C.J.		UFA					
_	Hooker, Malik				UFA			
	Lewis, Jourdan		UFA					
	Mukuamu, Israel		UFA					
	Thomas, Juanyeh		RFA	UFA				
	Wilson, Donovan			UFA				

	SPECIAL TEAMS	2024	2025	2026	2027	2028	2029	2030
	Anger, Bryan		UFA					
ST	Aubrey, Brandon			RFA	UFA			
0,	Sieg, Trent		UFA					

Player is under contract for season
Player will be an exclusive rights free agent
Player will be an unrestricted free agent
Player will be a restricted free agent
Player has a club option available

WHEN BUILT AND WHEN THEY GOT TO THE COWBOYS

1st Round (10)

- [16] Zack Martin (2014)
- [20] Brandin Cooks (2014-NO)
- [4] Ezekiel Elliott (2016)
- [15] Malik Hooker (2017-IND)
- [17] CeeDee Lamb (2020)
- [3] Trey Lance (2021-SF)
- [12] Micah Parsons (2021)
- [24] Tyler Smith (2022)
- [26] Mazi Smith (2023)
- [29] Tyler Guyton (2024)

2nd Round (8)

- [46] Linval Joseph (2010-NYG)
- [34] DeMarcus Lawrence (2014)
- [45] Eric Kendricks (2015-MIN)
- [52] Jordan Phillips (2015-MIA)
- [51] Trevon Diggs (2020)
- [42] Andrew Booth (2022-MIN)
- [58] Luke Schoonmaker (2023)
- [56] Marshawn Kneeland (2024)

3rd Round (8)

- [70] Bryan Anger (2012-JAX)
- [92] Jourdan Lewis (2017)
- [75] Osa Odighizuwa (2021)
- [84] Chauncey Golston (2021)
- [88] Jalen Tolbert (2022)
- [90] DeMarvion Overshown (2023)
- [73] Cooper Beebe (2024)
- [87] Marist Liufau (2024)

4th Round (3)

- [135] Dak Prescott (2016)
- [140] Buddy Johnson (2021-PIT)
- [129] Jake Ferguson (2022)

5th Round (4)

- [155] Matt Waletzko (2022)
- [176] Damone Clark (2022)
- [169] Asim Richards (2023)
- [174] Caelen Carson (2024)

6th Round (4)

- [213] Donovan Wilson (2019)
- [227] Israel Mukuamu (2021)
- [212] Deuce Vaughn (2023)
- [216] Ryan Flournoy (2024)

7th Round (1)

[244] Jalen Brooks (2023)

Undrafted (15)

C.J. Goodwin (2014-PIT)

Cooper Rush (2017)

Trent Sieg (2018)

Rico Dowdle (2020)

Terence Steele (2020)

Markquese Bell (2022)

Brock Hoffman (2022)

Juanyeh Thomas (2022)

KaVontae Turpin (2022)

Brandon Aubrey (2023)

T.J. Bass (2023)

Hunter Luepke (2023)

John Stephens (2023)

Tyrus Wheat (2023)

Brevyn Spann-Ford (2024)

WHEN THEY GOT TO THE COWBOYS

2014 (2)

Zack Martin, Round 1 DeMarcus Lawrence, Round 2

2016 (2)

Ezekiel Elliott, Round 1 Dak Prescott, Round 4

2017 (1)

Jourdan Lewis, Round 3

2018 (1)

C.J. Goodwin, Practice Squad (CIN)

2019 (1)

Donovan Wilson, Round 6

2020 (5)

CeeDee Lamb, Round 1 Trevon Diggs, Round 2 Rico Dowdle, UDFA Cooper Rush, FA Terence Steele, UDFA

2021 (6)

Micah Parsons, Round 1 Chauncey Golston, Round 3 Osa Odighizuwa, Round 3 Israel Mukuamu, Round 6 Bryan Anger, FA Malik Hooker, FA

2022 (9)

Tyler Smith, Round 1
Jalen Tolbert, Round 3
Jake Ferguson, Round 4
Damone Clark, Round 5
Matt Waletzko, Round 5
Markquese Bell, UDFA
Brock Hoffman, FA
Juanyeh Thomas, UDFA
KaVontae Turpin, UDFA

2023 (15)

Mazi Smith, Round 1
Luke Schoonmaker, Round 2
DeMarvion Overshown, Round 3
Asim Richards, Round 5
Deuce Vaughn, Round 6
Jalen Brooks, Round 7
Brandon Aubrey, FA
T.J. Bass, UDFA
Brandin Cooks, Trades (HOU)
Buddy Johnson, FA
Trey Lance, Trades (SF)
Hunter Luepke, UDFA
Trent Sieg, FA
John Stephens, UDFA
Tyrus Wheat, UDFA

2024 (11)

Tyler Guyton, Round 1 Marshawn Kneeland, Round 2 Cooper Beebe, Round 3 Marist Liufau, Round 3 Caelen Carson, Round 5 Ryan Flournoy, Round 6 Andrew Booth, Trades (MIN) Linval Joseph, FA Eric Kendricks, FA Jordan Phillips, Trades (NYG) Brevyn Spann-Ford, UDFA

2024 TRANSACTIONS BY DATE

- Jan. 15......Signed Earl Bostick, Josh Butler, Jalen Cropper, Princeton Fant, Buddy Johnson, Durrell Johnson, Racey McMath and Sheldrick Redwine as Reserve/Future.
- Jan. 16..... Signed Dakoda Shepley as Reserve/Future.
- Jan. 17..... Signed Martavis Bryant, Snoop Conner and Malik Davis as Reserve/Future.
- March 6..... Signed Carl Davis.
- March 14... Signed Jourdan Lewis and Trent Sieg.
- March 15... Signed C.J. Goodwin and Eric Kendricks.
- March 19... Signed Rico Dowdle.
- April 11..... Signed Chuma Edoga.
- April 16 Signed Royce Freeman.
- April 29 Signed Damien Wilson.
- April 30 Signed Tyron Billy-Johnson.
- May 8...... Released Martavis Bryant.
- May 10......Signed Cooper Beebee, Caelen Carson, Corey Crooms, Denzel Daxon, Josh DeBerry, Ryan Flournoy, Tyler Guyton, Alec Holler, Cam Johnson, Emany Johnson, Jason Johnson, Marist Liufau, Brock Mogensen, Nathaniel Peat, Justin Rogers, Brevyn Spann-Ford, Nate Thomas, Byron Vaughns and Julius Wood.
- June 11 Signed Marshawn Kneeland.
- June 18..... Signed Gareon Conley and Willie Harvey.
- July 25 Placed Trevon Diggs on Active/PUP.
- July 27 Signed Deontay Burnett and Kelvin Harmon and released Gareon Conley.
- July 28 Acquired Kemon Hall off waivers from San Francisco.
- July 30 Trevon Diggs passed his physical and was removed from Active/PUP.
- August 1 ... Signed Al-Quadin Muhammad and Shaka Toney and waived/injured Corey Crooms.
- August 6 ... Waived Byron Vaughns, placed CeeDee Lamb on Reserve/Did Not Report, placed Sam Williams on Reserve/Injured and signed Darius Harris, Albert Huggins and Nick Vigil.
- August 9 ... Traded **Nahshon Wright** to Minnesota for **Andrew Booth**.
- August 14 . Waived/Injured Shaka Toney and signed Cohl Cabral.
- August 15 . Released Carl Davis and acquired Jordan Phillips via trade from the N.Y. Giants.
- August 18 . Placed Earl Bostick on Reserve/Injured and signed Carl Lawson.
- August 20 . Released Sheldrick Redwine.
- August 26 . Waived Deontay Burnett, Cohl Cabral, Josh DeBerry, Willie Harvey, Alec Holler, Cam Johnson, Jason Johnson, Nathaniel Peat and Eric Scott. Waived/Injured David Durden, Viliami Fehoko and Durrell Johnson. Released Tyron Billy-Johnson, Albert Huggins and Damien Wilson.
- August 27 . Waived Josh Ball, Josh Butler, Snoop Conner, Jalen Cropper, Malik Davis, Denzel Daxon, Princeton Fant, Kemon Hall, Kelvin Harmon, Emany Johnson, Racey McMath, Brock Mogensen, Justin Rogers, Julius Wood. Released Royce Freeman, Darius Harris, Carl Lawson, Dakoda Shepley and Nick Vigil. Placed DaRon Bland on Reserve/Injured Designated for Return and Nate Thomas on Reserve/Injured. Signed Linval Joseph. Placed CeeDee Lamb on Reserve/Exempt.
- August 28 . Signed Josh Ball, Josh Butler, Jalen Cropper, Malik Davis, Denzel Daxon, Princeton Fant, Kemon Hall, Darius Harris, Kelvin Harmon, Emany Johnson, Carl Lawson, Brock Mogensen, Dakoda Shepley and Nick Vigil to the practice squad. Released Al-Quadin Muhammad.
- August 29 . Signed Dalvin Cook, Amani Oruwariye and Phil Hoskins to the practice squad and placed Chuma Edoga on Reserve/Injured.
- Sept. 7 Activated CeeDee Lamb from Reserve/Exempt.

2024 TRANSACTIONS BY PLAYER

BEEBEE, Cooper - G/C	EDOGA, Chuma - T	LAWSON, Carl - DE
5/10Signed	4/11Signed	8/18Signed
BILLY-JOHNSON, Tyron - WR	8/29Placed on Reserve/Injured	8/27Released
4/30Signed	FANT, Princeton- TE	8/28Signed to practice squad
8/26Released	1/15Signed as a Reserve/Future	LEWIS, Jourdan - CB
BOOTH, Andrew - CB	8/27Waived	3/14Signed
8/9Acquired via trade from Minnesota	8/28Signed to practice squad	LIUFAU, Marist - LB
BOSTICK, Earl - T	FEHOKO, Viliami - DE	5/10Signed
1/15Signed as a Reserve/Future	8/26Waived/Injured	McMATH, Racey - WR
8/18Placed on Reserve/Injured	FLOURNOY, Ryan -WR	1/15Signed as a Reserve/Future
BRYANT, Martavis - WR	5/10Signed	8/27Waived
1/17Signed as a Reserve/Future	FREEMAN, Royce - RB	MOGENSEN, Brock - LB
5/8Released	4/16Signed	5/10Signed
BURNETT, Deontay - WR	8/27Released	8/27Waived
7/27Signed	GOODWIN, C.J CB	8/28Signed to practice squad
8/26Waived	3/15Signed	MUHAMMAD, Al-Quadin - DE
BALL, Josh - T	GUYTON, Tyler - T	8/1Signed
8/27Waived	5/10Signed	8/28Released
8/28Signed to practice squad	HALL, Kemon - CB	ORUWARIYE, Amani - CB
BLAND, DaRon - CB	7/28Acquired off waivers	8/29 Signed top practice squad
8/27Placed on Reserve/Injured-DFR	8/27Waived	PEAT, Nathaniel - RB
BUTLER, Josh - CB	8/28 Signed to practice squad	5/10Signed
1/15Signed as a Reserve/Future	HARRIS, Darius - LB	8/26Waived
8/27Waived	8/6Signed	PHILLIPS, Jordan - DT
8/28 Signed to practice squad	8/27Released	8/15 Acquired via trade from the N.Y. Giants
CABRAL, Cohl - C	8/28Signed to practice squad	REDWINE, Sheldrick - S
8/14Signed	HARMON, Kelvin - WR	1/15Signed as a Reserve/Future
8/26Waived	7/27Signed	8/20Released
CARSON, Caelen - CB	8/27Waived	ROGERS, Justin - DT
5/10Signed	8/28Signed to practice squad HARVEY, Willie - LB	5/10 Signed 8/27 Waived
CONNER, Snoop - RB 1/17Signed as a Reserve/Future	6/18Signed	SCOTT, Eric - CB
8/27Waived	8/26Waived	8/26Waived
CONLEY, Gareon - CB	HOLLER, Alec - TE	SHEPLEY, Dakoda - G
6/18Signed	5/10Signed	1/16Signed as a Reserve/Future
7/27Released	8/26Waived	8/27Released
COOK, Dalvin - RB	HOSKINS, Phil - DT	8/28Signed to practice squad
8/29 Signed top practice squad	8/29 Signed top practice squad	SIEG, Trent - LS
CROOMS, Corey - WR	HUGGINS, Albert - DT	3/14Signed
5/10Signed	8/6Signed	SPANN-FORD, Brevyn - TE
8/1Waived/injured	8/26Released	5/10 Signed
CROPPER, Jalen - WR	JOHNSON, Buddy - LB	THOMAS, Nate - T
1/15Signed as a Reserve/Future	1/15Signed as a Reserve/Future	5/10 Signed
8/27 Waived	JOHNSON, Cam - WR	8/27 Placed on Reserve/Injured
8/28Signed to practice squad	5/10Signed	TONEY, Shaka - DE
DAVIS, Carl - DT	8/26Waived	8/1Signed
3/6Signed	JOHNSON, Durrell - DE	8/14Waived/Injured
8/15Released	1/15Signed as a Reserve/Future	VAUGHNS, Byron - LB
DAVIS, Malik - RB	8/26Waived/Injured	5/10Signed
1/17Signed as a Reserve/Future	JOHNSON, Emany - S	8/6Waived
8/27Waived	5/10Signed	VIGIL, Nick - LB
8/28Signed to practice squad	8/27Waived	8/6Signed
DAXON, Denzel - DT	8/28Signed to practice squad	8/27Released
5/10Signed	JOHNSON, Jason - LB	8/28Signed to practice squad
8/27Waived	5/10Signed	WILLIAMS, Sam - DE
8/28Signed to practice squad	8/26Waived	8/6Placed on Reserve/Injured
DEBERRY, Josh- CB	JOSEPH, Linval - NT	WILSON, Damien - LB
5/10Signed	8/27Signed	4/29Signed
8/26Waived	KENDRICKS, Eric- LB	8/26Released
DIGGS, Trevon - CB	3/15Signed	WOOD, Julius - S
7/25Placed on Active/PUP	KNEELAND, Marshawn - DE	5/10Signed
7/30Passed physical	6/11Signed	8/27Waived
DOWDLE, Rico - RB	LAMB, CeeDee - WR	WRIGHT, Nahshon - CB
3/19Signed	8/6Placed on Reserve/DNR	8/9Traded to Minnesota
DURDEN, David - WR	8/27Placed on Reserve/Exempt	
8/26Waived/Injured	9/7Activated	



2024 DALLAS COWBOYS STATISTICS

FIELD GOALS, AVG. TIME OF SCORE BY PE	S/ATTEM ONVERSION (ATTEMP) POSSES	ON/ATT. Ts	Q2 Q3	1 4/4 0/0 8/8 29:18	7/ 0/ 2/ 30:4	8 0 2
FIELD GOALS, AVG. TIME OF	S/ATTEM ONVERSION (ATTEMP) POSSES	ON/ATT. Ts		4/4 0/0 8/8	7/ 0/ 2/ 30:4	8 0 2 2
FIELD GOALS	S/ATTEM ONVERSIONATEMP	ON/ATT. Ts		4/4 0/0 8/8	7/ 0/ 2/	8 0 2
	S/ATTEM ONVERSI	ON/ATT.		4/4 0/0	7/ 0/	8 0
	S/ATTEM			4/4	7/	8
TWO POINT C		PTS		· · · · · · · · · · · · · · · · · · ·		-
EXTRA POINT	ns			l l		U
Retur				1		0
Pass	5			2		3
Rush	ing			1		5
TOUCHDOWN	S			4		8
FUMBLES/BA	LL LOST			2/0	1/	0
PENALTIES/Y	ARDS			15/111	16/10	4
INTERCEPTIO	N RETURI	N/AVG.		3/3.0	2/23.	5
KICKOFF RET	URN/AVG.			6/25.8	4/24.	3
PUNT RETURI	N/AVG.			5/19.2	5/14.	4
Net F	unting Av	erage		39.3	38.	8
PUNTS/AVER	AGE			7/49.6	8/50.	8
Had I	ntercepte	d		2		3
Pct. o	of Comple	tion		63.5%	57.49	%
Atten	npts/Com	pletions		74/47	61/3	5
Gross	s Yards			478	41	2
Sack	ed/Yards I	Lost		6/30	7/3	3
Avg.	Per Game			224.0	189.	5
NET YARDS P				448	37	9
Avg.	Per Rush			3.7	4.	9
Total	Rushes			46	5	8
Avg.	Per Game			85.0	141.	5
NET YARDS R	USHING			170	28	3
Avg.	Per Play			4.9	5.	3
Total	Plays			126	12	6
Avg.	Per Game			309.0	331.	0
TOTAL NET Y	ARDS			618	66	2
Fourt	h Down Ef	fficiency		33.3%	60.09	%
Fourt	h Down-M	lade/Átt		1/3	3/	5
	Down Eff			37.0%	30.49	
	Down-Ma	ide/Att		10/27	7/2	-
Pena	•			2		3
Pass	9			21	1	
Rush	-			12	2	
FIRST DOWNS				35	3	
2024 TEAM S	TATISTIC	S		DAL	OPP).
9/13	-	17-44	New Officaris		93,03	, ,
9/15	Ľ	19-44	New Orleans		93,69	
9/8	W	33-17	at Cleveland		67,43	31

SCORE BY PERIODS		Q1	Q2		Q3	Q4		OT	PTS
TEAM		10	26		13	3	1	0	52
OPPONENTS		17	21		13	10	1	0	61
SCORING	TD	RU	PA	RT	PAT	FG	2PT	S	PTS
B. Aubrey	0	0	0	0	4/4	8/8	0	0	28
B. Cooks	1	0	1	0	0/0	0/0	0	0	6
E. Elliott	1	1	0	0	0/0	0/0	0	0	6
C. Lamb	1	0	1	0	0/0	0/0	0	0	6
K. Turpin	1	0	0	1	0/0	0/0	0	0	6
TEAM	4	1	2	1	4/4	8/8	0	0	52
OPPONENTS	8	5	3	0	7/8	2/2	0	0	61

2-Pt Conv: TM 0-0, OPP 0-0

WON 1, LOST 1

SACKS: E. Kendricks 2.0, D. Lawrence 2.0, M. Parsons 1.0, C. Golston 1.0, D. Overshown 1.0, \mathbf{TM} 7.0, \mathbf{OPP} 6.0

RUSHING	NO.	YDS	AVG	LONG	TD
R. Dowdle	15	56	3.7	10	0
E. Elliott	16	56	3.5	9	1
C. Lamb	3	25	8.3	12	0
D. Prescott	3	15	5.0	8	0
D. Vaughn	5	15	3.0	4	0
B. Cooks	2	2	1.0	5	0
K. Turpin	1	2	2.0	2	0
C. Rush	1	-1	-1.0	-1	0
TEAM	46	170	3.7	12	1
OPPONENTS	58	283	4.9	16	5

RECEIVING	NO.	YDS	AVG	LONG	TD
C. Lamb	9	151	16.8	65t	1
J. Tolbert	7	94	13.4	39	0
B. Cooks	6	59	9.8	21t	1
L. Schoonmaker	6	43	7.2	15	0
R. Dowdle	5	35	7.0	9	0
E. Elliott	4	25	6.3	15	0
J. Ferguson	3	15	5.0	7	0
K. Turpin	2	4	2.0	5	0
J. Brooks	2	28	14.0	18	0
H. Luepke	2	18	9.0	12	0
D. Vaughn	1	6	6.0	6	0
B. Spann-Ford	0	0	0.0	0	0
TEAM	47	478	10.2	65t	2
OPPONENTS	35	412	11.8	70t	3

INTERCEPTIONS	NO.	YDS	AVG	LONG	TD
E. Kendricks	1	8	8.0	8	0
T. Diggs	1	1	1.0	1	0
D. Wilson	1	0	0.0	0	0
TEAM	3	9	3.0	8	0
OPPONENTS	2	47	23.5	47	0

NO.	YDS	AVG	NET	TB	IN	LG	В
7	347	49.6	39.3	0	1	59	0
7	347	49.6	39.3	0	1	59	0
8	406	50.8	38.8	0	2	62	0
	7	7 347 7 347	7 347 49.6 7 347 49.6	7 347 49.6 39.3 7 347 49.6 39.3	7 347 49.6 39.3 0 7 347 49.6 39.3 0	7 347 49.6 39.3 0 1 7 347 49.6 39.3 0 1	7 347 49.6 39.3 0 1 59 7 347 49.6 39.3 0 1 59

PUNT RETURNS	RET	FC	YDS	AVG	LONG	TD
K. Turpin	5	0	96	19.2	60t	1
TEAM	5	0	96	19.2	60t	1
OPPONENTS	5	1	72	14.4	28	0

KICKOFF RETURNS	NO.	YDS	AVG	LONG	TD
J. Thomas	4	86	21.5	26	0
K. Turpin	2	69	34.5	35	0
TEAM	6	155	25.8	35	0
OPPONENTS	4	97	24.3	28	0

FIELD GOALS	1-19	20-29	30-39	40-49	50+
B. Aubrey	0/0	0/0	1/1	4/4	3/3
TEAM	0/0	0/0	1/1	4/4	3/3
OPPONENTS	0/0	1/1	0/0	0/0	1/1

B. Aubrey: (57, 40, 50, 46) (52, 38, 48, 40)

OPP: (51) (26)

FUM/LOST: D.	Prescott 2/0,	TM 2/0,	OPP 1/0
--------------	---------------	----------------	----------------

PASSING	ATT	СМР	YDS	CMP%	YDS/ATT	TD	TD%	INT	INT%	LONG	SACK/LOST	RATING
D. Prescott	71	46	472	64.8	6.6	2	2.8	2	2.8	65t	6/30	81.4
C. Rush	3	1	6	33.3	2.0	0	0.0	0	0.0	6	0/0	42.4
TEAM	74	47	478	63.5	6.5	2	2.7	2	2.7	65t	6.0/30	79.7
OPPONENTS	61	35	412	57.4	6.8	3	4.9	3	4.9	70t	7.0/33	73.9

2024 DALLAS COWBOYS DEFENSIVE STATISTICS

RNK	PLAYER	TKL	AST	TOTAL	SACKS/YDS	TFL/YDS	QBPR	FR	FF	INT/YDS	PD
1.	Kendricks, Eric	7	9	16	2.0/-8		1			1/8	1
2.	Overshown, DeMarvion	9	5	14	1.0/-3		1				
3.	Clark, Damone	7	4	11							
4.	Diggs, Trevon	8	2	10						1/1	2
5.	Wilson, Donovan	2	7	9						1/0	2
6.	Carson, Caelen	8	0	8							2
7.	Lewis, Jourdan	5	3	8							1
8.	Parsons, Micah	4	3	7	1.0/-5		14				1
9.	Hooker, Malik	3	4	7							
10.	Lawrence, DeMarcus	2	4	6	2.0/-16	1/-2	7		1		
11.	Liufau, Marist	3	2	5			1				
12.	Kneeland, Marshawn	2	3	5			4				1
	Odighizuwa, Osa	2	3	5		1/-2	4				1
14.	Golston, Chauncey	1	4	5	1.0/-1		3				
15.	Joseph, Linval	1	2	3							
16.	Wheat, Tyrus	1	1	2							
17.	Thomas, Juanyeh	1	0	1							
18.	Phillips, Jordan	0	1	1			2				
	Smith, Mazi	0	1	1							
	Vigil, Nick	0	1	1							

Ast=Assist, TFL=Tackle for a Loss, QBPR=Pressures, Int=Interception, FR=Fumble Recovery, FF=Forced Fumble, PD=Pass Defense

2024 COWBOYS SPECIAL TEAMS											
RNK	PLAYER	S	Α	TOT	FF	FR	BL				
1.	Bell, Markquese	2	0	2							
	Brooks, Jalen	2	0	2							
	Sieg, Trent	2	0	2							
4.	Overshown, DeMarvion	1	1	2							
5.	Liufau, Marist	1	0	1							
	Vigil, Nick	1	0	1							
7.	Luepke, Hunter	0	1	1							
	Wheat, Tyrus	0	1	1							
9.	Golston, Chauncey	0	0	0			1				
7.9.	Wheat, Tyrus	0 0 0	1	1 1 0							

DEFENSIVE STATS BY RANK													
PRESSURES		SACKS		TACKLES FOR LOS	INTERCEPTIONS								
PLAYER	NO	PLAYER	NO	PLAYER	NO	PLAYER	NO						
1. M. Parsons	14	1. E. Kendricks	2.0	1. D. Lawrence	1	1. T. Diggs	1						
2. D. Lawrence	7	D. Lawrence	2.0	O. Odighizuwa	1	E. Kendricks	1						
3. M. Kneeland	4	3. C. Golston	1.0			D. Wilson	1						
O. Odighizuwa	4	D. Overshown	1.0										
5. C. Golston	3	M. Parsons	1.0										

FORCED FUMBLES		FUMBLE REC	OVERIES	PASSES DEF	ENSED
PLAYER	NO	PLAYER	NO	PLAYER	NO
1. D. Lawrence	1			1. C. Carson	2
				T. Diggs	2
				D. Wilson	2
				4. E. Kendricks	1
				M. Kneeland	1

2024 TEAM STATS

		COWBOYS																															
		FIRST DOWNS TOTAL OFF				FF.	RUSHINGPASSING							INT B	INT BY DAL. PUNTS PUNT RETURNS						KO RETURNS PEN.							CORING	i				
		T R	Pa	Pe	YDS	PLYS	AVG	YDS	ATT	AVG	YDS	SK/YD	ATT	COM	- 1	NO YE	S TD	NO-AVG	NO Y	DS FC T	ON C	YDS	TD	NO-Y	'DS	NO/LT	TD	TDr	TDp TI	Ort PA	2-PT	FG	T.O
9/8	@ Cleveland	15 7	8	0	265	60	4.4	102	25	4.1	163	3 / 16	32	19	0	2 9		6 - 49.0		96 0	1	34	0	11 -		1/0	3	1	1 '	1 3/3		4/4	29:
9/15	NEW ORLEANS	20 5	13	2	353	66	5.3	68	21	3.2	285	3 / 14	42	28	2	1 (0	1 - 53.0	0	0 0 0	5	121	0	4 -	26	1/0	1	0	1 () 1/1	0/0	4/4	29:
9/22	BALTIMORE																																
9/26	@ N.Y. Giants																																
10/6	@ Pittsburgh																																
10/13 10/27	DETROIT @ San Francisco																																
11/3	@ Atlanta																																
11/10	PHILADELPHIA																																
11/18	HOUSTON																																
11/24	@ Washington																																
11/28	N.Y. GIANTS																																
12/9	CINCINNATI																																
12/15	@ Carolina																																
12/22	TAMPA BAY																																
12/29	@ Philadelphia																																
TBD	WASHINGTON																																
	2024 Totals	35 12	21	2	618	126	4.9	170	46	3.7	448	6 / 30	74	47	2	3 9	0	7 - 49.6	5	96 0 ·	6	155	0	15 -	111	2/0	4	1	2 ′	1 4/4	0/0	8/8	29:
	3rd DOWN	0/0 -4 01-				4/4	00.00/			40/40 5	SETDOIT						44/4/	LIQUOTON					40/45	0.0	-11						-	4 0 ON T	OT 4 1
	EFFICIENCY	9/8 at Cleveland 4/14 28.6% 9/15 NEW ORLEANS 6/13 46.2%														-	11/18 HOUSTON						12/15 @ Carolina 12/22 TAMPA BAY								SEASON TOTA 10 / 27 3		
	EFFICIENCY	9/15 NEV				6/13	46.2%	_			g San Fra Atlanta	ancisco				-	11/24 @ Washington 11/28 N.Y. GIANTS						12/22 TAMPA BAT 12/29 @ Philadelphia							_	10	121	37.0
		9/26 @ N						-			PHILADE	IDHIA				-	12/9 CINCINNATI					TBD WASHINGTON							_				
		10/6 @ P						=		11/101	THEADE	L1 111/7				-	12/5	01110111111111				_	100	VV/ (OI II	11010								
		11.1						-																									
																	OPP	ONENTS												_			
		FIRS	T DOWN	IS		TOTAL O	FF.	R	USHING	3		PAS	SING			INT BY		PUNTS	PUNT	RETURNS	K	O RETU	RNS	PEI	N.	FUM.	T			CORING			
		T R	Pa	Pe	YDS	PLYS	AVG	YDS	ATT	AVG	YDS	SK/YD	ATT	COM	- 1	NO YE	S TD	NO-AVG	NO Y	DS FC T	ON C	YDS	TD	NO-Y	'DS	NO/LT	TD	TDr	TDp TI	Ort PA	2-PT	FG	T.O
9/8	@ Cleveland	15 5	8	2	230	70	3.3	93	19	4.9	137	6 / 32	45	24	2	0 0	0	7 - 51.0	5	72 0 (4	97	0	11 -	64	1/0	2	1	1 () 2/2	0/0	1/1	30:
9/15	NEW ORLEANS	24 15	8	1	432	56	7.7	190	39	4.9	242	1 / 1	16	11	1	2 4	7 0	1 - 49	0	0 1 (0	0	0	5 -	40	0/0	6	4	2 (5/6	0/0	1/1	30:
9/22	BALTIMORE																																
9/26	@ N.Y. Giants																																
10/6	@ Pittsburgh																																
10/13	DETROIT																																
10/27	@ San Francisco																																
11/3	@ Atlanta																																
11/10	PHILADELPHIA																																
11/18	HOUSTON																																
11/18 11/24	HOUSTON @ Washington																																
11/18 11/24 11/28	HOUSTON @ Washington N.Y. GIANTS																																
11/18 11/24 11/28 12/9	HOUSTON @ Washington N.Y. GIANTS CINCINNATI																																
11/18 11/24 11/28 12/9 12/15	HOUSTON @ Washington N.Y. GIANTS CINCINNATI @ Carolina																																
11/18 11/24 11/28 12/9 12/15 12/22	HOUSTON @ Washington N.Y. GIANTS CINCINNATI @ Carolina TAMPA BAY																																
11/18 11/24 11/28 12/9 12/15 12/22 12/29	HOUSTON @ Washington N.Y. GIANTS CINCINNATI @ Carolina TAMPA BAY @ Philadelphia																																
11/18 11/24 11/28 12/9 12/15 12/22 12/29	HOUSTON @ Washington N.Y. GIANTS CINCINNATI @ Carolina TAMPA BAY	39 20	16	3	662	126	5.3	283	58	4.9	379	7 / 33	61	35	3	2 4	7 0	8 - 50.8	5	72 1 (0 4	97	0	16 -	104	1/0	8	5	3 () 7/8	0/0	2/2	30:
11/18 11/24 11/28 12/9 12/15 12/22 12/29	HOUSTON @ Washington N.Y. GIANTS CINCINNATI @ Carolina TAMPA BAY @ Philadelphia WASHINGTON	39 20	16	3	662	126	5.3	283	58	4.9	379	7 / 33	61	35	3	2 4	7 0	8 - 50.8	5	72 1 (1 4	97	0	16 -	104	1/0	8	5	3 () 7/8	0/0	2/2	30:
11/18 11/24 11/28 12/9 12/15 12/22 12/29	HOUSTON @ Washington N.Y. GIANTS CINCINNATI @ Carolina TAMPA BAY @ Philadelphia WASHINGTON 2024 Totals			3	662			U					61	35	3	2 4				72 1 (0 4	97				1/0	8	5	3 () 7/8			
11/18 11/24 11/28 12/9 12/15 12/22	HOUSTON @ Washington N.Y. GIANTS CINCINNATI @ Carolina TAMPA BAY @ Philadelphia WASHINGTON 2024 Totals	9/8 at Cle	veland	- 11	662	4/14	28.6%			10/13 [DETROIT		61	35	3	2 4	11/18	HOUSTON		72 1 () 4	97	12/15	@ Car	olina		8	5	3 () 7/8	SE	ASON T	OTAL
11/18 11/24 11/28 12/9 12/15 12/22 12/29	HOUSTON @ Washington N.Y. GIANTS CINCINNATI @ Carolina TAMPA BAY @ Philadelphia WASHINGTON 2024 Totals	9/8 at Cle	veland	ANS	662	4/14				10/13 E	DETROIT @ San Fr		61	35	3	2 4	11/18	HOUSTON	ıton	72 1 (0 4	97	12/15	@ Car	olina A BAY	,	8	5	3 () 7/8	SE		
11/18 11/24 11/28 12/9 12/15 12/22 12/29	HOUSTON @ Washington N.Y. GIANTS CINCINNATI @ Carolina TAMPA BAY @ Philadelphia WASHINGTON 2024 Totals	9/8 at Cle 9/15 NEV 9/22 BAL	veland ORLE	ANS	662	4/14	28.6%			10/13 [10/27 (11/3 @	DETROIT	ancisco	61	35	3	2 4	11/18 11/24 11/28	HOUSTON @ Washing	iton S	72 1 (0 4	97	12/15 12/22 12/29	@ Car TAMP. @ Phil	olina A BAY adelph	, hia	8	5	3 () 7/8 	SE	ASON T	OTAL
11/18 11/24 11/28 12/9 12/15 12/22 12/29	HOUSTON @ Washington N.Y. GIANTS CINCINNATI @ Carolina TAMPA BAY @ Philadelphia WASHINGTON 2024 Totals	9/8 at Cle	veland ORLE/ IMORE Y. Gian	ANS	662	4/14	28.6%			10/13 [10/27 (11/3 @	DETROIT @ San Fr	ancisco	61	35	3	2 4	11/18 11/24 11/28	HOUSTON	iton S	72 1 () 4	97	12/15 12/22 12/29	@ Car	olina A BAY adelph	, hia	8	5	3 () 7/8	SE	ASON T	OTAL

TEAM GAME-BY-GAME SCORING

					COW	BOYS			OPPONENTS					POINT	OVERALL	
DATE	OPPONENT	W/L/T	1ST	2ND	3RD	4TH	ОТ	TOTAL	1ST	2ND	3RD	4TH	ОТ	TOTAL	DIFF	RECORD
9/8	at Cleveland	W	7	13	10	3		33	3	0	7	7		17	+16	1-0
9/15	New Orleans	L	3	13	3	0		19	14	21	6	3		44	-25	1-1
9/22	Baltimore															
9/26	at N.Y. Giants															
10/6	at Pittsburgh															
10/13	Detroit															
10/27	at San Francisco															
11/3	at Atlanta															
11/10	Philadelphia															
11/18	Houston															
11/24	at Washington															
11/28	N.Y. Giants															
12/9	Cincinnati															
12/15	at Carolina															
12/22	Tampa Bay															
12/29	at Philadelphia															
1/5	Washington															
	2024 TOTALS	1-1	10	26	13	3		52	17	21	13	10		61	-9	1-1
	AVG/GAME		5.0	13.0	6.5	1.5		26.0	8.5	10.5	6.5	5.0		30.5	-4.5	

2024 SNAP COUNT

	OFFENSE	9/8 @ CLE	9/15 NO	9/22 BAL	9/26 @ NYG	10/6 @ PIT	10/13 DET	10/27 @ SF	11/3 @ ATL	11/10 PHI	11/18 HOU	11/24 @ WAS	11/28 NYG	12/9 CIN	12/15 @ CAR	12/22 TB	12/29 @ PHI	TBD WAS	Total Pct. Snaps Snaps
	Total Plays-Off-Pct		70 - PCT 67 - 95.7%																133 - PCT 129 - 97.0%
QB	40 O D I		3 - 4.3%																4 - 3.0% 0 - 0.0%
m	15 Ezekiel Elliott	32 - 50.8% 28 - 44.4%	28 - 40.0% 30 - 42.9%																60 - 45.1% 58 - 43.6%
₹		28 - 44.4% 20 - 31.7% 2 - 3.2%	10 - 14.3% 10 - 14.3%																30 - 22.6% 12 -
	1 Jalen Tolbert 3 Brandin Cooks	42 - 66.7% 50 - 79.4%	60 - 85.7%																102 - 76.7% 107 - 80.5%
Ä	9 KaVontae Turnin	6 - 9.5%	19 - 27.1%																25 - 18.8% 0 - 0.0%
	83 Jalen Brooks 88 CeeDee Lamb	13 - 20.6% 45 - 71.4%																	41 - 30.8% 103 - 77.4%
	81 John Stephens	40 71.470	0 - 0.0%																0 - 0.0%
世	86 Luke Schoonmaker 87 Jake Ferguson	19 - 30.2% 39 - 61.9%	28 - 40.0%																47 - 35.3% 39 - 29.3%
	89 Brevyn Spann-Ford 56 Cooper Beebe		22 31.4%																41 - 30.8% 132 - 99.2%
	60 Tyler Guyton 66 T.J. Bass	63 - 100.0%																	133 - 100.0% 9 - 6.8%
	67 Brock Hoffman 70 Zack Martin		0 - 0.0%																1 0.8% 124 - 93.2%
ō	71 Chuma Edoga 73 Tyler Smith	IR	IR 70 - 100.0%																132 - 99.2%
	76 Asim Richards 78 Terence Steele	1 - 1.6%	0 - 0.0% 70 - 100.0%																1 - 0.8% 133 - 100.0%
	79 Matt Waletzko	03 - 100.0 %	70 - 100.076																0 - 0.0%
		9/8	9/15	9/22	9/26	10/6	10/13	10/27	11/3	11/10	11/18	11/24	11/28	12/9	12/15	12/22	12/29	ТВД	Total Pct.
	Defense Total Plays-Def-Pct	@ CLE	NO 59 - PCT	BAL	@ NYG	@ PIT	DET	@ SF	@ ATL	PHI	HOU	@ WAS	NYG	CIN	@ CAR	ТВ	@ PHI	WAS	Snaps Snaps 135 - PCT
	11 Micah Parsons 58 Mazi Smith	69 - 90.8%	44 - 74.6% 33 - 55.9%																113 - 83.7% 56 - 41.5%
_	90 DeMarcus Lawrence	52 - 68.4%	34 - 57.6% 10 - 16.9%																86 - 63.7% 13 - 9.6%
Ъ	93 Linval Joseph 94 Marshawn Kneeland	13 - 17.1%	24 - 40.7% 18 - 30.5%																37 - 27.4% 62 - 45.9%
	97 Osa Odighizuwa 98 Jordan Phillips	61 - 80.3% 15 - 19.7%	40 - 67.8%																101 - 74.8% 34 - 25.2%
	99 Chauncey Golston 13 DeMarvion Overshow	29 - 38.2%	28 - 47.5%																57 - 42.2% 62 - 45.9%
~	18 Damone Clark	26 - 34.2%																	67 - 49.6% 48 - 35.6%
E E	41 Nick Vigil 50 Eric Kendricks	25 - 32.9% 51 - 67.1%	3 - 5.1%																28 - 20.7% 107 - 79.3%
	57 Buddy Johnson 2 Jourdan Lewis		34 - 57.6%																0 - 0.0% 102 - 75.6%
	6 Donovan Wilson 7 Trevon Diggs	72 - 94.7% 72 - 94.7%	56 - 94.9%																128 - 94.8% 127 - 94.1%
	14 Markquese Bell	4 - 5.3% 60 - 78.9%	4 - 6.8%																8 - 5.9% 91 - 67.4%
DB	24 Israel Mukuamu 25 Andrew Booth	16 - 21.1%																	19 - 14.1% 0 - 0.0%
	26 DaRon Bland 28 Malik Hooker	IR 72 04 79/	IR 54 04 59/																
	29 C.J. Goodwin 30 Juanyeh Thomas	72 - 94.7% 4 - 5.3% 4 - 5.3%	0 - 0.0% 5 - 8.5%																126 - 93.3% 4 - 3.0% 9 - 6.7%
	oo duanyen momas						<u>.</u>	<u>.</u>		<u>.</u>						<u>.</u>	<u>.</u>		3 - 0.1 /0
	Specialists	9/8 @ CLE	9/15 NO	9/22 BAL	9/26 @ NYG	10/6 @ PIT	10/13 DET	10/27 @ SF	11/3 @ ATL	11/10 PHI	11/18 HOU	11/24 @ WAS	11/28 NYG	12/9 CIN	12/15 @ CAR	12/22 TB	12/29 @ PHI	TBD WAS	Total Snaps
ST	5 Bryan Anger 17 Brandon Aubrey	13 15	6 10			_				_									19 25
	44 Trent Siea	13	6																19

GAME-BY-GAME PLAYER PARTICIPATION

DI AVEDO	AT CLE	NO	0/20	0/26	10/6	10/12	10/27	11/2	11/10	11/18	11/04	11/20	12/9	12/15	12/20	12/20	1/5	GP	CC	DND	
PLAYERS	9/8	9/15	9/22	9/26	10/6	10/13	10/27	11/3	11/10		11/24	11/28			12/22	12/29	_		GS	DNP	4
Bryan Anger	P	P	-	-	-	-	-	-	-	-	-	-	-	-	-	-	-	2	0	0	
Brandon Aubrey	P	P	-	-	-	-	-	-	-	-	-	-	-	-	-	-	-	2	0	0	
Josh Ball	PS	PS	-	-	-	-	-	-	-	-	-	-	-	-	-	-	-	0	0	0	
T.J. Bass	P	P	-	-	-	-	-	-	-	-	-	-	-	-	-	-	-	2	0	0	
Cooper Beebe	С	С	-	-	-	-	-	-	-	-	-	-	-	-	-	-	-	2	2	0	
Markquese Bell	P	P	-	-	-	-	-	-	-	-	-	-	-	-	-	-	-	2	0	0	†
DaRon Bland	İR	İR	-		_		_	_	_	_	_	_	_	_	_	_	_	0	0	0	
	1			_		-															
Andrew Booth	D	D	-	-	-	-	-	-	-	-	-	-	-	-	-	-	-	0	0	0	
Earl Bostick	IR	IR	-	-	-	-	-	-	-	-	-	-	-	-	-	-	-	0	0	0	
Jalen Brooks	P	P	-	-	-	-	-	-	-	-	-	-	-	-	-	-	-	2	0	0	
Josh Butler	PS	PS	-	-	-	-	-	-	-	-	-	-	-	-	-	-	-	0	0	0	
Caelen Carson	СВ	CB	-	-	-	-	-	-	-	-	-	-	-	-	-	-	-	2	2	0	
Damone Clark	P	LB	-	-	-	-	-	-	-	-	-	-	-	-	-	-	-	2	1	0	
Dalvin Cook	PS	PS	-	_	_	_	_	_	_	_	_	_	_	_	_	_	_	0	0	0	
Brandin Cooks	WR	WR		_	_		_	_		_	_	_	_	_	_	_	_	2	2	0	
				-	-	-	_	-	_	_	_	-	-	-		_			_		
Jalen Cropper	PS	PS	-	-		-			-			-			-	-		0	0	0	
Malik Davis	PS	PS	-	-	-	-	-	-	-	-	-	-	-	-	-	-	-	0	0	0	
Denzel Daxon	PS	PS	-	-	-	-	-	-	-	-	-	-	-	-	-	-	-	0	0	0	
Trevon Diggs	CB	CB	-	-	-	-	-	-	-	-	-	-	-	-	-	-	-	2	2	0	
Rico Dowdle	P	RB	-	-	-	-	-	-	-	-	-	-	-	-	-	-	-	2	1	0	
Chuma Edoga	İR	IR	-	-	-	-	-	-	-	-	-	-	-	-	-	-	-	0	0	0	
Ezekiel Elliott	RB	P	-	_	_	_	_	_	_	_	_	_	_	_	_	_	_	2	1	0	
	PS	P	-	1			_	-				-		_	1		-			0	
Princeton Fant		1 .		1 -		-			-	-	-		-		_	_		1	0		
Jake Ferguson	TE		-	-	-	-	-	-	-	-	-	-	-	-	-	-	-	1	1	0	
Ryan Flournoy	D	D	-	-	-	-	-	-	-	-	-	-	-	-	-	-	-	0	0	0	
Chauncey Golston	P	P	-	-	-	-	-	-	-	-	-	-	-	-	-	-	-	2	0	0	
C.J. Goodwin	P	Р	-	-	-	-	-	-	-	-	-	-	-	-	-	-	-	2	0	0	
Tyler Guyton	LT	LT	-	-	-	-	-	-	-	-	-	-	-	-	-	-	-	2	2	0	
Kemon Hall	PS	PS	_	_	_	_	_	_	_	_	_	_	_	_	_	_		0	0	0	
Kelvin Harmon	PS PS	PS	-	_		-	-	_	_	_	_	-	_	_	-	_	-	0	0	0	ľ
			_										<u> </u>						_		
Darius Harris	PS	PS	-	-	-	-	-	-	-	-	-	-	-	-	-	-	-	0	0	0	1
Brock Hoffman	P	P	-	-	-	-	-	-	-	-	-	-	-	-	-	-	-	2	0	0	1
Malik Hooker	S	S	-	-	-	-	-	-	-	-	-	-	-	-	-	-	-	2	2	0	- (
Phil Hoskins	PS	PS	-	-	-	-	-	-	-	-	-	-	-	-	-	-	-	0	0	0	
Buddy Johnson	D	D	-	-	-	-	-	-	-	-	-	-	-	-	-	-	-	0	0	0	
Durrell Johnson	IR	IR	-	-	-	-	-	-	-	_	-	-	-	-	-	-	-	0	0	0	1
Emany Johnson	PS	PS	-			_	-	_		_	_	-	_	_	-	_	-	0	0	0	
			-	1 -	-	_	_	-	-	_	_	_	-	_	-	-	-		1 -		
Linval Joseph	P	Р		1 -		-			-	-	-		-		_	_		2	0	0	0
Eric Kendricks	LB	LB	-	-	-	-	-	-	-	-	-	-	-	-	-	-	-	2	2	0	1
Marshawn Kneeland	P	P	-	-	-	-	-	-	-	-	-	-	-	-	-	-	-	2	0	0	(
CeeDee Lamb	WR	WR	-	-	-	-	-	-	-	-	-	-	-	-	-	-	-	2	2	0	(
Trey Lance	I-QB3	I-QB3	-	-	-	-	-	-	-	-	-	-	-	-	-	-	-	0	0	0	12
DeMarcus Lawrence	DE	DE	-	-	-	_	-	-	-	-	-	-	-	-	-	-	_	2	2	0	
Carl Lawson	PS	PS	_	_	_	_	_	_	_	_	_	_	_	_	_	_	_	0	0	0	
Jourdan Lewis	NCB	P	-	_	_	_	_	_	_	_	_	_	_	_	_	_	_	2	1	0	
	P	-	-	-	_	-	-	-			_	-	-	_		_	-		_		_
Marist Liufau		LB		-		-									-	-		2	1	0	0
Hunter Luepke	P	Р	-	1 -	-	-	-	-	-	-	-	-	-	-	-	-	-	2	0	0	(
Zack Martin	RG	RG	-	-	-	-	-	-	-	-	-	-	-	-	-	-	-	2	2	0	(
Brock Mogensen	PS	PS	-	-	-	-	-	-	-	-	-	-	-	-	-	-	-	0	0	0	(
Israel Mukuamu	P	Р	-	-	-	-	-	-	-	-	-	-	-	-	-	-	-	2	0	0	1
Osa Odighizuwa	DT	DT	-	-	-	-	-	-	-	-	-	-	-	-	-	-	-	2	2	0	
Amani Oruwariye	PS	PS	-	_	_	_	_	_	_	_	_	_	_	_	_	_	_	0	0	0	
DeMarvion Overshown	LB	P	-	_	_	_	-	_	_	_	_	_	_	_	_	_	_	2	1	0	ľ
				1		-	-		-	_	-	1 -	1 -		-	-					
Micah Parsons	DE	DE	-	1 -	-	-	-	-	-	-	-	-	-	-	-	_	-	2	2	0	1
Jordan Phillips	P	P	-	-	-	-	-	-	-	-	-	-	-	-	-	-	-	2	0	0	1
Dak Prescott	QB	QB	-	-	-	-	-	-	-	-	-	-	-	-	-	-	-	2	2	0	(
Asim Richards	P	P	-	-	-	-	-	-	-	-	-	-	-	-	-	-	-	2	0	0	(
Cooper Rush	P	Р	-	-	-	-	-	-	-	-	-	-	-	-	-	-	-	2	0	0	(
Luke Schoonmaker	P	TE	-	-	-	-	-	-	-	-	-	-	-	-	-	-	-	2	1	0	
Dakoda Shepley	PS	PS		_	-		-	-		_	_	_	-	_	_	_	_	0	0	0	
Trent Sieg	P	P		-	-	-	-	-	-	-	-	-	-	-	-	-		2	0	0	1
Mazi Smith			-	1	-	-	-	-	_	_	_	_	_	-		_	-				
	NT	NT		1 -		-			-	-	-		-		-	_		2	2	0	(
Tyler Smith	LG	LG	-	-	-	-	-	-	-	-	-	-	-	-	-	-	-	2	2	0	0
Brevyn Spann-Ford	P	P	-	-	-	-	-	-	-	-	-	-	-	-	-	-	-	2	0	0	1
Terence Steele	RT	RT	-	-	-	-	-	-	-	-	-	-	-	-	-	-	-	2	2	0	1
John Stephens	1	1	-	-	-	-	-	-	-	-	-	-	-	-	-	-	-	0	0	0	1
Juanyeh Thomas	P	P	-	-	-	-	-	-	_	_	_	-	-	-	_	_	_	2	0	0	
Nate Thomas	İR	İR	-	_	_	_	_	_	_	_	_	_	_	_	_	_	_	0	0	0	1
				1												'				0	ľ
Jalen Tolbert	WR	WR	-	1 -	-	-	-	-	-	-	_	-	-	-	-	_	-	2	2		
KaVontae Turpin	P	P	-	-	-	-	-	-	-	-	-	-	-	-	-	-	-	2	0	0	1
Deuce Vaughn	P	P	-	-	-	-	-	-	-	-	-	-	-	-	-	-	-	2	0	0	1
Nick Vigil	P	P	-	-	-	-	-	-	-	-	-	-	-	-	-	-	-	2	0	0	1
Matt Waletzko	D	D	-	-	-	-	-	-	-	-	-	-	-	-	-	-	-	0	0	0	
Tyrus Wheat	P	P		1 -	-			-			_	_	-	_	_	_	_	2	0	0	
Sam Williams	İR	İR		_	_	_	_	_		_	_	_	_	_	_	_	_	0	0	0	
	S	S		+-		<u> </u>	-	-		-	-	-	<u> </u>		<u> </u>	-	-	2	2	0	+
Donovan Wilson			-	-	-	-			-				-	-	-						

2024/2023 STATISTICAL COMPARISON

COWBOYS OFFENSE	2024	2023	DIFFERENCE
Wins	1	2	-1
Losses	1	0	1
Points Scored	52	70	-18
Touchdowns	4	7	-3
Field Goals Made	8	7	1
Field Goals Attempted	8	7	1
Field Goal Percentage	100.0%	100.0%	0.0%
Third Down Efficiency	37.0%	48.4%	-11.4%
Net Yards per Game	309.0	323.5	-14.5
NFL Rank Net Yds. per Game	17	18	-1
Average Plays per Game	63.0	69.0	-6.0
Average Yards per Play	4.9	4.7	0.2
Rushing Yards per Game	85.0	128.0	-43.0
NFL Rank Rush Yds. per Game	24	8	16
Average Yards per Rush	3.7	3.5	0.2
Rushing Attempts per Game	23.0	37.0	-14.0
Rushing Touchdowns	1	3	-2
Net Passing Yards per Game	224.0	195.5	28.5
NFL Rank Net Pass Yds. per Game	8	20	-12
Yards per Pass Attempt	6.5	6.3	0.1
Passing Attempts	74	63	11
Passing Completions	47	44	3
Completion Percentage	63.5%	69.8%	-6.3%
Passing Touchdowns	2	2	0
Interceptions Thrown	2	0	2
Sacks Allowed	6	1	5
Fumbles	2	2	0
Fumbles Lost	0	0	0
Penalties	15	11	4
Penalty Yards	111	73	38
Gross Punting Average	49.6	50.2	-0.6
Net Punting Average	35.9	44.0	-8.1
Punt Return Average	19.2	8.5	10.7
Kickoff Return Average	25.8	0.0	25.8

COWBOYS DEFENSE (OPPONENT)	2024	2023	DIFFERENCE
Points Allowed	61	10	51
Total Touchdowns Allowed	8	1	7
Field Goals Made	2	1	1
Field Goals Attempted	2	3	-1
Field Goal Percentage	100.0%	33.3%	66.7%
Third Down Efficiency	30.4%	23.1%	7.4%
Net Yards per Game	331.0	193.0	138.0
NFL Rank Net Yds. per Game	19	1	18
Average Plays per Game	63.0	55.5	7.5
Average Yards per Play	5.3	3.5	1.8
Rushing Yards per Game	141.5	86.0	55.5
NFL Rank Rush Yds. per Game	19	7	12
Average Yards per Rush	4.9	3.9	1.0
Rushing Attempts per Game	29.0	22.0	7.0
Rushing Touchdowns Allowed	5	0	5
let Passing Yards per Game	189.5	107.0	82.5
NFL Rank Net Pass Yds. per Game	15	1	14
ards per Pass Attempt	6.8	4.9	1.8
Passing Attempts	61	57	4
Passing Completions	35	29	6
Completion Percentage	57.4%	50.9%	6.5%
Passing Touchdowns Allowed	3	1	2
nterceptions	3	5	-2
Sacks	7	10	-3
umbles Caused	1	6	-5
umbles Recovered	0	2	-2
Penalties	16	11	5
Penalty Yards	104	101	3
Gross Punting Average	50.8	50.1	0.6
let Punting Average	41.8	48.4	-6.6
Punt Return Average	14.4	7.0	7.4
Cickoff Return Average	24.3	0.0	24.3

GAME-BY-GAME STARTERS AND INACTIVES

	2024 REGULAR SEASON											
	OFFENSE											
DATE	OPPONENT	WR	LT	LG	C	RG	RT	TE	QB	RB	WR	WR
9/8 9/15 9/22 9/26 10/6	at Cleveland New Orleans	B. Cooks B. Cooks	T. Guyton T. Guyton	T. Smith T. Smith	C. Beebe C. Beebe	Z. Martin Z. Martin	T. Steele T. Steele	J. Ferguson L. Schoonmaker	D. Prescott D. Prescott	E. Elliott R. Dowdle	J. Tolbert J. Tolbert	C. Lamb C. Lamb
10/13 10/27 11/3 11/10												
11/18 11/24 11/28												
12/9 12/15 12/22 12/29												
1/5												

	2024 REGULAR SEASON												
	DEFENSE												
DATE	OPPONENT	DE	DT	DT	DE	LB	LB	LB	СВ	NCB	СВ	S	S
9/8 9/15	at Cleveland New Orleans	M. Parsons M. Parsons		O. Odighizuwa O. Odighizuwa	D. Lawrence D. Lawrence		E. Kendricks	D. Overshown M. Liufau	T. Diggs T. Diggs	J. Lewis	C. Carson C. Carson		M. Hooker M. Hooker
9/22 9/26													
10/6 10/13 10/27													
11/3													
11/10 11/18													
11/24 11/28													
12/9 12/15													
12/22 12/29													
1/5 Rookies	underlined.												

OPPONENT 2 4 DATE 9/8 M. Waletzko at Cleveland A. Booth R. Flournoy B. Johnson T. Lance-* J. Stephens-I 9/15 New Orleans A. Booth J. Ferguson-I R. Flournoy B. Johnson T. Lance-* J. Stephens-I M. Waletzko 9/22 Baltimore 9/26 at N.Y. Giants 10/6 at Pittsburgh 10/13 Detroit 10/27 at San Francisco 11/3 at Atlanta 11/10 Philadelphia

2024 REGULAR SEASON INACTIVES

11/18	Houston				
11/24	at Washington				
11/28	N.Y. Giants				
12/9	Cincinnati				
12/15	at Carolina				
12/22	Tampa Bay				
12/29	at Philadelphia				
1/5	Washington				

<u>Underline</u> denotes rookie, "I" denotes injury, "*" denotes QB3

GAME-BY-GAME ELEVATIONS

Date	Opponent	ELE	VATIONS
9/8	@ Cleveland	LB, Nick Vigil	
9/15	New Orleans	LB, Nick Vigil	TE, Princeton Fant
9/22	Baltimore		
9/26	@ N.Y. Giants		
10/6	@ Pittsburgh		
10/13	Detroit		
10/27	@ San Francisco		
11/3	@ Atlanta		
11/10	Philadelphia		
11/18	Houston		
11/24	@ Washington		
11/28	N.Y. Giants		
12/9	Cincinnati		
12/15	@ Carolina		
12/22	Tampa Bay		
12/29	Philadelphia		
1/4-5/25	Washington		





ONE COWBOYS WAY 🖈 FRISCO, TEXAS 75034 🖈 P:972.497.4959 🖈 WWW.DALLASCOWBOYS.COM

2024 NON-MEDIA GUIDE BIOS



PRO: The Dallas Cowboys added a talented piece to their secondary when they traded for former second round pick, Andrew Booth, midway through training camp. Booth, originally drafted 42nd overall by Minnesota in the 2022 NFL Draft, was an ascending player for the Vikings as a rookie in 2022, but a season-ending knee injury sidelined him for most of the year. Booth returned to action in 2023 and played in all 17 games for the Vikings, mainly on special teams. With a clean slate in Dallas, Booth looks to contend for a roster spot in a talented Cowboys secondary.

TRANSACTION SUMMARY:

8/9/24: 11/30/22: Traded to Dallas from Minnesota for Nahshon Wright.

Placed on Reserve/Injured with a knee injury.

Drafted in the second round (42nd overall) by Minnesota.

2023 (Minnesota): 4/29/22:

- Played in all 17 games, mostly on special teams, totaling eight tackles and a pass breakup.
- Made his second career start at Detroit (1/7/24) in Week 18 and had one tackle.

 2022 (Minnesota):

- Appeared in six games, with one start, and finished his rookie season with 11 tackles and one special teams stop. Made his NFL debut against Green Bay (9/11) and was inactive Weeks 2-4 due to a quad injury.
- Played his first career defensive snaps at Buffalo (11/13), recording three tackles.
- Started his first career game against Dallas (11/20) and collected a game-high nine tackles. Suffered a meniscus tear during the Dallas game and was placed on Reserve/Injured the rest of the season

COLLEGE:

- Played 35 games with 15 starts over three seasons at Clemson (2019-21), recording 75 tackles, 5.5 for loss, 10 pass breakups, five interceptions, a sack and a fumble recovery that he returned 21 yards for a touchdown.
- As a junior in 2021, earned first-team All-ACC honors after tallying 39 tackles, five pass breakups and a team-high three interceptions in 11 starts.
- Credited with 30 tackles, four pass breakups, two interceptions, a sack and a 21-yard fumble returned for a touchdown over 11 games (four starts) in 2020.
- As a true freshman, recorded six tackles and a pass breakup while playing mostly on special teams in all 13 games.

PERSONAL:

- Rated a five-star prospect out of Archer High School in Lawrenceville, Ga. and the eighth overall prospect in the country by Rivals.com, the highest-ranked Clemson signee in his class.
- Was a three-year starter at Archer High School, notching 162 tackles, 44 pass breakups, 13 interceptions and four forced fumbles. Also played receiver on offense and reeled in 22 receptions for 557 yards.
- Selected to play in the 2018 Under Armour All-America game.
- Majored in communications at Clemson.

BOOTH'S NFL TOTALS																			
DEFENSE INTERCEPTIONS FUMBLES REC																			
VT	00.00	ОТ.	A.T.		Sks-	Tkl/	QB	DDII		NI.	V-I-	A	1	TD	N.	V-I-	A	1	TD
Year Team	GP-GS	ST	ΑT	- 11	Yds	Ls	Prs	PBU	FF	No	Yds	Avg	Lg	TD	No	Yds	Avg	Lg	TD
2022 Minnesota	6-1	11	0 –	11	0.0(0)	0(0)	0	0	0	0	0	0.0	Ō	0	0	0	$0.\bar{0}$	Ō	0
2023 Minnesota	17-1	7	1 –	8	0.0(0)	0(0)	0	1	0	0	0	0.0	0	0	0	0	0.0	0	0
Totals	23-2	18	1 -	19	0.0(0)	0(0)	0	1	0	0	0	0.0	0	0	0	0	0.0	0	0

ADDITIONAL STATISTICS

Special Teams Tackles - 2022 (1-0-1). Totals: 1-0-1.



PRO: The Dallas Cowboys added a four-time Pro Bowl running back in Dalvin Cook prior to the regular season. Cook spent six seasons in Minnesota (five with Mike Žimmer) and rushed for 5,993 yards and 47 touchdowns on 1,282 carries (4.7 avg.) while adding 221 receptions for 1,794 yards. With Ezekiel Elliott's three Pro Bowls and Cook's four career nods, the Cowboys position group can now claim the



most Pro Bowl honors of any running back room in the NFL (seven). Cook started the season on the practice squad in Dallas while ramping up his conditioning and knowledge of the offense due to missing training camp and preseason.

TRANSACTION SUMMARY:

Signed to Dallas' practice squad. Released by the N.Y. Jets and signed to Baltimore's practice squad (1/5/24).

Released by Minnesota and signed with a one-year contract with the N.Y. Jets (8/16).

8/29/24: 1/3/24: 6/9/23: 9/12/20: 10/5/17: Signed a five-year extension with Minnesota through 2025.

Placed on Reserve/Injured with a knee injury

Drafted in the second round (41st overall) by Minnesota.

2023 (N.Y. Jets/Baltimore): 4/28/17:

Signed with the N.Y. Jets as a free agent during training camp and finished with 214 rushing yards on 67 carries in 16 games played. Released ahead of the playoffs and signed to Baltimore's practice squad where he played in one game.

In his lone game with the Ravens, rushed for 23 yards on eight carries in the Divisional Round win over Houston (1/20/24).

2022 (Minnesota):

Started all 17 games and was named to his fourth consecutive Pro Bowl, recording 1,173 rushing yards and eight touchdowns on 264 carries. Added 39 receptions for 295 yards and two touchdowns.

Went over 100 rushing yards twice - against Arizona (111 yards; 10/30) and at Buffalo (119 yards; 11/13). Carried the ball at least 20 times in five games and had over 100 scrimmage yards in five contests.

Tallied 17 carries for 96 yards (5.6 avg.) with a touchdown in the win against Detroit (9/25).

Recorded a season-high 119 rushing yards on 14 carries (8.5) at Buffalo, including a career-long 81-yard touchdown run. **2021 (Minnesota):**

Started all 13 games he played and led the NFC in rushing with 1,159 yards, his third consecutive season reaching the 1,000-yard mark, while garnering his third straight Pro Bowl nod.

Recorded his first 100-yard rushing day of the season at Arizona (9/19), gaining 131 rushing yards on 22 carries (6.0) with a pair of catches for 17 yards.

In the overtime win at Carolina (10/17), rushed for 140 yards and a touchdown on 29 carries.

Tallied a season-best 64 receiving yards on six catches with 39 rushing yards - 103 scrimmage yards - at San Francisco (11/28).

Had his second career 200-yard rushing game with 205 yards against Pittsburgh (12/9), the most rushing yards in a game in the NFL during 2021. Also scored two touchdowns, his first multi-touchdown game of the season.

2020 (Minnesota):

Was named to his second Pro Bowl while starting 14 games, leading the team in rushing (1,557 yards), rushing touchdowns (16) and scrimmage yards (1,918).

His 1,557 rushing yards and 16 rushing touchdowns both ranked second in the NFL, while his 111.2 rushing yards-per-game were second in Vikings history behind only Adrian Peterson's 2012 season (131.1).

Had eight games with 100-plus rushing yards, second in the NFL in 2020 behind Derrick Henry (10).

Had two rushing touchdowns in the season opener against Green Bay (9/13), along with 50 rushing yards on 12 carries. Against Tennessee (9/27), finished with 181 rushing yards on 22 carries (8.2). Combined with Justin Jefferson for 374 scrimmage yards, third among Vikings duos for a single game.

Totaled 130 rushing yards and two touchdowns on 27 carries the next week at Houston (10/4).

In the win at Green Bay (11/1), ran for 163 yards and three touchdowns on 30 carries and added two receptions for 63 yards, including a career-long 50-yard touchdown reception. With the performance, became only the fifth player in the Super Bowl era with 200-plus scrimmage yards (226), three-plus rushing touchdowns (three) and a receiving touchdown in a single game.

Rushed for 206 yards and two touchdowns on 22 carries (9.4) against Detroit (11/8), his first career 200-yard rushing game.

Set a career-high in carries (32) and rushed for 120 yards against Jacksonville (12/6). **2019 (Minnesota):**

 Named to his first Pro Bowl as a starter, finishing the season with 1,135 rushing yards (10th in the NFL), 13 rushing touchdowns (fourth) and 1,654 scrimmage yards (seventh)

Earned FedEx Ground Player of the Week honors after rushing for 154 yards on 20 carries at Green Bay (9/15), including a career-long 75-yard touchdown.

Became the first Vikings player to open a season with three straight 100-yard rushing games after he tallied 110 yards on 16 carries with a touchdown against Oakland (9/22).

Recorded 218 scrimmage yards (132 rushing, 86 receiving) at the N.Y. Giants (10/6).

- Finished with 142 rushing yards and two rushing touchdowns on 25 carries at Detroit (10/20) to earn FedEx Ground Player of the Week.
- Named NFC Offensive Player of the Week after totaling 183 scrimmage yards (97 rushing, 86 receiving) and one rushing touchdown at Dallas (11/10).

Rushed 28 times for 94 yards and two touchdowns in the Wild Card win at New Orleans (1/5/20).

2018 (Minnesota):

Finished with 615 rushing yards and two touchdowns on 133 carries while adding 40 catches for 305 yards and a pair of scores in his second season with the Vikings.

Totaled 95 scrimmage yards in his first regular season game back from a torn ACL suffered in 2017, rushing 16 times for 40 yards while grabbing six receptions for 55 yards against San Francisco (9/9).

Scored his first touchdown of the season and his first receiving touchdown of his career against Green Bay (11/25).

Named NFC Offensive Player of the Week after totaling a season-high 136 rushing yards on 19 carries (7.2) with two touchdowns against Miami (12/16).

2017 (Minnesota):

- Played in only four games, missing the final 12 due to a torn ACL suffered against Detroit (10/1). Carried the ball 74 times for 354 yards and two touchdowns with 11 catches for 90 yards before the injury.

 Notched 127 rushing yards on 22 carries (5.8) in his first career game against New Orleans (9/11), the most rushing yards by any Vi-
- kings player in their rookie debut.
- Had 288 rushing yards through the first three games, the most by a Vikings rookie running back through three games. Totaled 169 scrimmage yards (97 rushing, 72 receiving) and his first career touchdown against Tampa Bay (9/24).

COLLEGE:

- Played three seasons (2014-16) at Florida State and left as the program's leader in rushing yards (4,464) and rushing touchdowns (46) and ranked second in school history with 5,399 all-purpose yards. Posted 100-plus rushing yards in 21 career games.
- Earned first-team All-ACC and first-team All-America as a junior in 2016, recording a career-high and school record 1,765 rushing yards with 19 touchdowns.
- Totaled 1,691 rushing yards with 19 touchdowns on the ground as a sophomore and was the recipient of the Jim Brown Award given to the nation's top running back. Added 24 receptions for 244 yards and one touchdown while leading the nation with 168.2 scrimmage yards-per-game. Also named a team captain during his second season at FSU.
- Eclipsed 1,000 rushing yards in just seven games in 2015, becoming the fastest player in Florida State history to eclipse 1,000 rushing vards in a season.
- Set a Florida State freshman record with 1,008 yards and eight rushing scores on just 170 carries (5.9) as a true freshman for the Seminoles. Became the first freshman in program history to reach the 1,000-yard plateau.

PERSONAL:

- Attended Miami, Fla., Central High School, where he rushed for 4,267 yards and 64 touchdowns during his prep career while leading Central High School to a 52-5 overall record.
- In the Class 6A state championship game, rushed for 223 yards and four touchdowns to lead Miami Central to a state title.
- Rushed for 1,940 yards and 24 touchdowns on just 177 carries (11.0 avg.) as a senior. Also recorded three interceptions on defense.
- Two-time first-team Class 6A all-state selection and named Mr. Florida in 2013.
- Also ran track at Central High School.
- Majored in social science at Florida State.

COOK'S NFL TOTALS										
			RUSHING	}			RI	ECEIVING		
Year Team GP-GS	No	Yds	Avg	Long	TD	No	Yds	Avg	Long	TD
2017 Minnesota 4-4	74	354	4.8	33	2	11	90	8.2	36	0
2018 Minnesota11-10	133	615	4.6	70	2	40	305	7.6	27	2
2019 Minnesota 14-14	250	1,135	4.5	75t	13	53	519	9.8	31	0
2020 Minnesota 14-14	312	1,557	5.0	70t	16	44	361	8.2	50t	1
2021 Minnesota 13-13	249	1,159	4.7	66t	6	34	224	6.6	24t	0
2022 Minnesota 17-17	264	1,173	4.4	81t	8	39	295	7.6	64t	2
2023 N.Y. Jets15-0	67	214	3.2	14t	0	15	78	5.2	15t	0
Baltimore0-0	0	0	0.0	0	0	0	0	0.0	0	0
Totals88-73	1,349	6,207	4.6	81t	47	236	1,872	7.9	64t	5
Playoffs										
2017 Minnesota 0-0		DE	SERVE/INJU	IDED Knoo			DEC	ERVE/INJURI	ED Knoo	
2019 Minnesota2-2	37	112	3.0	22	2	a	44	4.9	19	Λ
2022 Minnesota 1-1	15	60	4.0	11	0	6	10	17	6	0
2023 Baltimore1-0	8	23	2.9	19	0	0	0	0.0	0	0
	60	195	3.3	22	2	15	0	3.6	19	0
Totals4-3	60	193	3.3	22	2	15	34	3.0	19	U

SINGLE-GAME HIGHS

Carries - 32 vs. Jacksonville, 12/6/20 Playoffs – 28 at New Orleans, 1/5/20 Rushing Yards – 206 vs. Detroit, 11/8/20 Playoffs – 94 at New Orleans, 1/5/20

Rushing Average – 9.4 vs. Detroit, 11/8/20 Playoffs – 4.0 vs. N.Y. Giants, 1/15/23 Long Rush – 81t at Buffalo, 11/13/22

Playoffs – 22 at New Orleans, 1/5/20

Rushing Touchdowns – 3 at Green Bay, 11/1/20 Playoffs – 2 at New Orleans, 1/5/20

Receptions – 8 at New England, 12/2/18 Playoffs – 6 at San Francisco, 1/11/20

Receiving Yards - 95 vs. Indianapolis, 12/17/22 Playoffs – 36 at New Orleans, 1/5/20

Long Reception – 64t vs. Indianapolis, 12/17/22 Playoffs - 19 at New Orleans, 1/5/20

COOK'S	100-YARD	RUSHING	GAMES
	/04 4	- 4 - IV	

		(21 total)	
206	vs. Detroit, 11/18/20 (34 att.)	` 130	at Houston, 10/4/20 (31 att.)
205	vs. Pittsburgh, 11/8/20 (36 att.)	127	vs. New Orleans, 9/11/17 (29 att.)
181	vs. Tennessee, 9/27/20 (30 att.)	120	vs. Jacksonville, 12/6/20 (27 att.)
163	at Green Bay, 11/1/20 (28 att.)	119	at Buffalo, 11/13/22 (33 att.)
154	at Green Bay, 9/15/19 (16 att.)	115	vs. Dallas, 11/22/20 (28 att.)
	at Detroit, 10/20/19 (42 att.)	111	vs. Atlanta, 9/8/19 (28 att.)
140	at Carolina, 10/17/21(34 att).	111	vs. Arizona, 9/22/19 (34 att.)
136	vs. Miami, 12/16/18 (41 att.)	110	vs. Oakland, 11/7/21 (34 att.)
132	at N.Y. Giants, 10/6/19 (28 att.)	110	at Baltimore, 12/13/20 (31 att.)
132	vs. Chicago, 12/20/20 (27 att.)	102	at Tampa Bay, 10/24/19 (14 att.)
131	at Arizona, 9/19/21 (33 att.)		

COOK'S CAREER GAME-BY-GAME RECEIVING

			IVING	/			
•	2017 (Minnesota)				nesota), co		TD
Game	No Yds Avg	Long TD	Game		Yds Âvg		ΤĎ
W-NO 9/11	22 127 5.8	33 0		18	61 3.4	14 12	0
L-@ PIT 9/17 W-TB 9/24	. 12 64 5.3 . 27 97 3.6	25 0 26 1	W-Jac 12/6 L-@ TB 12/13		120 3.8 102 4.6	12 14	0 1
L-Det 10/1	. 13 66 5.1	10 1		24	132 5.5	20	1
W-@ Chi 10/9	RESERVE/INJUF		L-@ NO 12/25		73 4.9	15t	1
W-GB 10/15		RED-Knee	W-@ Det 1/3/21				'
W-Bal 10/22			Totals	312 1.	557 5.0	70t	16
W-@ Cle 10/29		RED-Knee		,		. ••	
W-@ Was 11/12	. RESERVE/INJUF			2021 (Minnesota)		
W-LAR 11/19					Yds Avg		TD
W-@ Det 11/23			L-@ Cin 9/12	20	61 3.1	17	1
W-@ Atl 12/3	. RESERVE/INJUF		L-@ Ari 9/19		131 6.0	16	0
L-@ Car 12/10	. RESERVE/INJUF	RED-Knee	W-Sea 9/26		CTIVE/INJU		
W-Cin 12/17		KED-Knee	L-Cle 10/3 W-Det 10/10	9	34 3.8 CTIVE/INJU	13 DED Ankle	0
W-@ GB 12/23 W-Chi 12/31			W-@ Car 10/17		140 4.8	23	1
Totals	. 74 354 4.8	33 2	L-Dal 10/31	18	78 4.3	19	Ó
10000	17 007 40	00 2	L-@ Bal 11/7		110 6.5	66	Ŏ
Playoffs				24	94 3.96	12	ĭ
W-NO 1/14/18	. RESERVE/INJUF	RED-Knee	W-GB 11/21	22	86 3.9	13	1
L-@ Phi 1/21/18	RESERVE/INJUF	RED-Knee	L-@ SF 11/28	10	39 3.9	30	0
Totals	ı				IVE/INJURE		
					205 7.6	30	2
0	2018 (Minnesota)	Laure TD	W-@ Chi 12/20		89 3.2	10	. 0
Game	No Yds Avg	Long TD	L-LĀR 12/26		CTIVE/INJU		
W-SF 9/9 T-@ GB 9/16		15 0 9 0	L-@ GB 1/2/22		13 1.4 79 5.6	6 29	0
L-Buf 9/23	. 10 38 3.8 . INACTIVE/INJUF		W-Chi 1/9/22 Totals	2/1 1	159 5.6 159 4.7	66	6
L-@ LAR 9/27	. 10 20 2.0	9 0	10(013	4 → 1,	100 4.1	00	U
W-@ Phi 10/7		RED-Hamstring		2022 (Minnesota)		
W-Ari 10/14	. INACTIVE/INJUF	RED-Hamstring	Game	No	Yds Avg	Long	TD
W-@ NYJ 10/21	. INACTIVE/INJUF	RED-Hamstring	W-GB 9/11		90 4.5	16	0
L-NO 10/28	. INACTIVE/INJUF	RED-Hamstring	L-@ Phi 9/19	6	17 2.8	6	0
W-Det 11/4	. 10 89 8.9	70 0	W-Det 9/25		96 5.6	13	1
L-@ Chi 11/18		7 0	W-@ NO 10/2		76 3.8	14	0
W-GB 11/25		9 0	W-Chi 10/9	18	94 5.2	15	2
L-@ NE 12/2		32 0	W-@ Mia 10/16	13	77 5.9	53t	1
L-@ Sea12/10	. 13 55 4.2	13 0	W-Āri 10/30	20	111 5.6	30	1
W-Mia 12/16		26 2	W-@ Was 11/6		47 2.8	9	0 1
W-@ Det 12/23 L-Chi 12/30	. 16 73 4.6 . 11 39 3.5	18 0 10 0	W-@ Buf 11/13 L-Dal 11/20	14 11	119 8.5 72 6.5	81t 17	0
Totals	133 615 4.6	70 2	W-NE 11/24	22	42 1.9	6	Ö
10tais	100 010 4.0	10 2		20	86 4.3	21	1
	2019 (Minnesota)			15	23 1.5		
Game	No Yds Avg			10		5	1
W-Atl 9/8		Long TD				5 40	1 0
V V / \(\(\tau \) / \(\tau \)	. 21 111 5.3	Long TD 22 2	W-Ind 12/17	17			1 0 0
L-@ GB 9/15	. 21 111 5.3 . 20 154 7.7		W-Ind 12/17 W-NYG 12/24 L-@ GB 1/1/23	17 14 9	95 5.6 64 4.6 27 3.0	40 18 9	0 0 0
L-@ GB 9/15 W-Oak 9/22	. 21 111 5. 3 . 20 154 7.7 . 16 110 6.9	22 2 75t 1 25 1	W-Ind 12/17 W-NYG 12/24 L-@ GB 1/1/23 W-@ Chi 1/8/23	17 14 9 11	95 5.6 64 4.6 27 3.0 37 3.4	40 18 9 15	0 0 0
L-@ GB 9/15 W-Oak 9/22 L-@ Chi 9/29	21 111 5.3 20 154 7.7 16 110 6.9 14 35 2.5	22 2 75t 1 25 1 9 1	W-Ind 12/17 W-NYG 12/24 L-@ GB 1/1/23	17 14 9 11	95 5.6 64 4.6 27 3.0	40 18 9	0 0 0
L-@ GB 9/15 W-Oak 9/22 L-@ Chi 9/29 W-@ NYG 10/6	21 111 5.3 20 154 7.7 16 110 6.9 14 35 2.5 21 132 6.3	22 2 75t 1 25 1 9 1 41 0	W-Ind 12/17 W-NYG 12/24 L-@ GB 1/1/23 W-@ Chi 1/8/23 Totals	17 14 9 11	95 5.6 64 4.6 27 3.0 37 3.4	40 18 9 15	0 0 0
L-@ GB 9/15 W-Oak 9/22 L-@ Chi 9/29 W-@ NYG 10/6 W-Phi 10/13	21 111 5.3 20 154 7.7 16 110 6.9 14 35 2.5 21 132 6.3 16 41 2.6	22 2 75t 1 25 1 9 1 41 0 14 1	W-Ind 12/17	17 14 9 11 264 1,	95 5.6 64 4.6 27 3.0 37 3.4 173 4.4	40 18 9 15 81t	0 0 0 0 8
L-@ GB 9/15 W-Oak 9/22 L-@ Chi 9/29 W-@ NYG 10/6 W-Phi 10/13 W-@ Det 10/20	21 111 5.3 20 154 7.7 16 110 6.9 14 35 2.5 21 132 6.3 16 41 2.6 25 142 5.7	22 2 75t 1 25 1 9 1 41 0 14 1 23 2	W-Ind 12/17 W-NYG 12/24 L-@ GB 1/1/23 W-@ Chi 1/8/23 Totals	17 14 9 11 264 1,	95 5.6 64 4.6 27 3.0 37 3.4	40 18 9 15	0 0 0
L-@ GB 9/15 W-Oak 9/22 L-@ Chi 9/29 W-@ NYG 10/6 W-Phi 10/13 W-@ Det 10/20 W-Was 10/24	21 111 5.3 20 154 7.7 16 110 6.9 14 35 2.5 21 132 6.3 16 41 2.6 125 142 5.7 23 98 4.3	22 2 75t 1 25 1 9 1 41 0 14 1 23 2 11 1	W-Ind 12/17	17 14 9 11 264 1,	95 5.6 64 4.6 27 3.0 37 3.4 173 4.4	40 18 9 15 81t	0 0 0 0 8
L-@ GB 9/15 W-Oak 9/22 L-@ Chi 9/29 W-@ NYG 10/6 W-Phi 10/13 W-@ Det 10/20 W-Was 10/24 L-@ KC 11/3	21 111 5.3 20 154 7.7 16 110 6.9 14 35 2.5 21 132 6.3 16 41 2.6 25 142 5.7 23 98 4.3 21 71 3.4	22 2 75t 1 25 1 9 1 41 0 14 1 23 2 11 1 12 0	W-Ind 12/17 W-NYG 12/24 L-@ GB 1/1/23 W-@ Chi 1/8/23 Totals	17 14 9 11 264 1,	95 5.6 64 4.6 27 3.0 37 3.4 173 4.4 60 4.0 (N.Y. Jets)	40 18 9 15 81t	0 0 0 0 8
L-@ GB 9/15 W-Oak 9/22 L-@ Chi 9/29 W-@ NYG 10/6 W-Phi 10/13 W-@ Det 10/20 W-Was 10/24 L-@ KC 11/3 W-@ Dal 11/10	21 111 5.3 20 154 7.7 16 110 6.9 14 35 2.5 21 132 6.3 16 41 2.6 25 142 5.7 23 98 4.3 21 71 3.4 26 97 3.7	22 2 75t 1 25 1 9 1 41 0 14 1 23 2 11 1 12 0 23 1	W-Ind 12/17	17 14 9 11 264 1,	95 5.6 64 4.6 27 3.0 37 3.4 173 4.4 60 4.0 (N.Y. Jets)	40 18 9 15 81t	0 0 0 0 8
L-@ GB 9/15 W-Oak 9/22 U-@ Chi 9/29 W-@ NYG 10/6 W-Phi 10/13 W-@ Det 10/20 W-Was 10/24 L-@ KC 11/3 W-@ Dal 11/10 W-Den 11/17	21 111 5.3 20 154 7.7 16 110 6.9 14 35 2.5 21 132 6.3 16 41 2.6 25 142 5.7 23 98 4.3 21 71 3.4 26 97 3.7 11 26 2.4	22 2 75t 1 25 1 9 1 41 0 14 1 23 2 11 1 12 0	W-Ind 12/17 W-NYG 12/24 L-@ GB 1/1/23 W-@ Chi 1/8/23 Totals	17 14 9 11 264 1,	95 5.6 64 4.6 27 3.0 37 3.4 173 4.4 60 4.0 (N.Y. Jets) Yds Avg 33 2.5 7 1.8	40 18 9 15 81t	0 0 0 0 8
L-@ GB 9/15 W-Oak 9/22 L-@ Chi 9/29 W-@ NYG 10/6 W-Phi 10/13 W-@ Det 10/20 W-Was 10/24 L-@ KC 11/3 W-@ Dal 11/10 W-Den 11/17 L-@ Sea 12/2 W-Det 12/8	21 111 5.3 20 154 7.7 16 110 6.9 14 35 2.5 21 132 6.3 21 132 5.7 23 98 4.3 21 71 3.4 26 97 3.7 11 26 2.4 9 29 3.2 18 62 3.4	22 2 75t 1 25 1 9 1 41 0 14 1 23 2 11 1 12 0 23 1 5 1 9 1	W-Ind 12/17	17 14 9 11 264 1, 15 2023 No 13 4 8	95 5.6 64 4.6 27 3.0 37 3.4 173 4.4 60 4.0 (N.Y. Jets) Yds Avg 33 2.5 7 1.8 18 2.3	40 18 9 15 81t 11 Long 10 6 5	0 0 0 0 8 0 TD 0 0
L-@ GB 9/15 W-Oak 9/22 L-@ Chi 9/29 W-@ NYG 10/6 W-Phi 10/13 W-@ Det 10/20 W-Was 10/24 L-@ KC 11/3 W-@ Dal 11/10 W-Den 11/17 L-@ Sea 12/2 W-Det 12/8 W-@ LAC 12/15	21 111 5.3 20 154 7.7 16 110 6.9 14 35 2.5 21 132 6.3 25 142 5.7 23 98 4.3 21 71 3.4 26 97 3.7 11 26 2.4 9 29 3.2 18 62 3.4 9 27 3.0	22 2 75t 1 25 1 9 1 41 0 14 1 23 2 11 1 12 0 23 1 5 1 9 1	W-Ind 12/17	17 14 9 11 264 1, 15 2023 No 13 4 8 5	95 5.6 64 4.6 27 3.0 37 3.4 173 4.4 60 4.0 (N.Y. Jets) Yds Avg 33 2.5 7 1.8 18 2.3 16 3.2	40 18 9 15 81t 11 Long 10 6 5	0 0 0 0 8 0 TD 0 0 0
L-@ GB 9/15 W-Oak 9/22 L-@ Chi 9/29 W-@ NYG 10/6 W-Phi 10/13 W-@ Det 10/20 W-Was 10/24 L-@ KC 11/3 W-@ Dal 11/10 W-Den 11/17 L-@ Sea 12/2 W-@ LAC 12/15	21 111 5.3 20 154 7.7 16 110 6.9 14 35 2.5 21 132 6.3 16 41 2.6 25 142 5.7 23 98 4.3 21 71 3.4 26 97 3.7 11 26 2.4 9 29 3.2 18 62 3.4 9 27 3.0 INACTIVE/INJUR	22 2 75t 1 25 1 9 1 41 0 144 1 23 2 11 1 1 12 0 23 1 5 1 9 1 9 1 8 0 ED-Chest	W-Ind 12/17	17 14 9 11 264 1, 15 2023 No 13 4 8 5 6	95 5.6 64 4.6 27 3.0 37 3.4 173 4.4 60 4.0 (N.Y. Jets) Yds Avg 33 2.5 7 1.8 18 2.3 16 3.2 23 3.8	40 18 9 15 81t 11 Long 10 6 5 9	0 0 0 0 8 0 TD 0 0 0
L-@ GB 9/15 W-Oak 9/22 L-@ Chi 9/29 W-@ NYG 10/6 W-Phi 10/13 W-@ Det 10/20 W-Was 10/24 L-@ KC 11/3 W-@ Dal 11/10 W-Den 11/17 L-@ Sea 12/2 W-Det 12/8 W-@ LAC 12/15 L-GB 12/23	21 111 5.3 20 154 7.7 16 110 6.9 14 35 2.5 21 132 6.3 16 41 2.6 125 142 5.7 23 98 4.3 21 71 3.4 26 97 3.7 11 26 2.4 9 29 3.2 18 62 3.4 9 27 3.0 INACTIVE/INJUR	22 2 75t 1 25 1 9 1 41 0 14 1 23 2 11 1 12 0 23 1 5 1 9 1 9 1 8 0 ED-Chest	W-Ind 12/17	17 14 9 11 264 1, 15 2023 No 13 4 8 5 6 3	95 5.6 64 4.6 27 3.0 37 3.4 173 4.4 60 4.0 (N.Y. Jets) Yds Avg 33 2.5 7 1.8 18 2.3 16 3.2 23 3.8 12 4.0	40 18 9 15 81t 11 Long 10 6 5 9 8	0 0 0 0 8 0 TD 0 0 0
L-@ GB 9/15 W-Oak 9/22 L-@ Chi 9/29 W-@ NYG 10/6 W-Phi 10/13 W-@ Det 10/20 W-Was 10/24 L-@ KC 11/3 W-@ Dal 11/10 W-Den 11/17 L-@ Sea 12/2 W-@ LAC 12/15	21 111 5.3 20 154 7.7 16 110 6.9 14 35 2.5 21 132 6.3 16 41 2.6 125 142 5.7 23 98 4.3 21 71 3.4 26 97 3.7 11 26 2.4 9 29 3.2 18 62 3.4 9 27 3.0 INACTIVE/INJUR	22 2 75t 1 25 1 9 1 41 0 144 1 23 2 11 1 1 12 0 23 1 5 1 9 1 9 1 8 0 ED-Chest	W-Ind 12/17	17 14 9 11 264 1, 15 2023 No 13 4 8 5 6 3 2	95 5.6 64 4.6 27 3.0 37 3.4 173 4.4 60 4.0 (N.Y. Jets) Yds Avg 33 2.5 7 1.8 18 2.3 16 3.2 23 3.8 21 4.0 5 2.5	40 18 9 15 81t 11 Long 10 6 5 5 9 8 4	0 0 0 0 8 0 TD 0 0 0 0
L-@ GB 9/15 W-Oak 9/22 L-@ Chi 9/29 W-@ NYG 10/6 W-Phi 10/13 W-@ Det 10/20 W-Was 10/24 L-@ KC 11/3 W-@ Dal 11/10 W-Den 11/17. L-@ Sea 12/2 W-Det 12/8 W-@ LAC 12/15 L-GB 12/23 L-Chi 12/29	21 111 5.3 20 154 7.7 16 110 6.9 14 35 2.5 21 132 6.3 16 41 2.6 125 142 5.7 23 98 4.3 21 71 3.4 26 97 3.7 11 26 2.4 9 29 3.2 18 62 3.4 9 27 3.0 INACTIVE/INJUR	22 2 75t 1 25 1 9 1 41 0 14 1 23 2 11 1 12 0 23 1 5 1 9 1 9 1 8 0 ED-Chest	W-Ind 12/17	17 14 9 11 264 1, 15 2023 No 13 4 8 5 6 3 2 2	95 5.6 64 4.6 27 3.0 37 3.4 173 4.4 60 4.0 (N.Y. Jets) Yds Avg 33 2.5 7 1.8 18 2.3 16 3.2 23 3.8 12 4.0 5 2.5 7 3.5	40 18 9 15 81t 11 Long 10 6 5 5 9 8 4	0 0 0 0 8 0 7D 0 0 0 0
L-@ GB 9/15 W-Oak 9/22 L-@ Chi 9/29 W-@ NYG 10/6 W-Phi 10/13 W-@ Det 10/24 L-@ KC 11/3 W-@ Dal 11/10 W-Den 11/17 L-@ Sea 12/2 W-Det 12/8 W-@ LAC 12/15 L-GB 12/23 L-Chi 12/29 Totals	21 111 5.3 20 154 7.7 16 110 6.9 14 35 2.5 21 132 6.3 16 41 2.6 25 142 5.7 23 98 4.3 21 71 3.4 26 97 3.7 11 26 2.4 9 29 3.2 18 62 3.4 9 27 3.0 INACTIVE/INJUR INACTIVE/INJUR 250 1,135 4.5	22 2 75t 1 25 1 9 1 41 0 14 1 23 2 11 1 12 0 23 1 5 1 9 1 8 0 ED-Chest ED-Chest 75t 13	W-Ind 12/17	17 14 9 11 264 1, 15 2023 No 13 4 8 5 6 3 2 2 4	95 5.6 64 4.6 27 3.0 37 3.4 173 4.4 60 4.0 (N.Y. Jets) Yds Avg 33 2.5 7 1.8 18 2.3 16 3.2 23 3.8 12 4.0 5 2.5 7 3.5 26 6.5	40 18 9 15 81t 11 Long 10 6 5 5 9 8 4 4 10	0 0 0 0 8 0 TD 0 0 0 0 0
L-@ GB 9/15 W-Oak 9/22 L-@ Chi 9/29 W-@ NYG 10/6 W-Phi 10/13 W-@ Det 10/24 L-@ KC 11/3 W-@ Dal 11/10 W-Den 11/17 L-@ Sea 12/2 W-@ LAC 12/15 L-GB 12/23 L-Chi 12/29 Totals	21 111 5.3 20 154 7.7 16 110 6.9 14 35 2.5 21 132 6.3 16 41 2.6 25 142 5.7 23 98 4.3 21 71 3.4 26 97 3.7 11 26 2.4 9 29 3.2 18 62 3.4 9 27 3.0 INACTIVE/INJUR INACTIVE/INJUR 28 94 3.4	22 2 75t 1 25 1 9 1 41 0 14 1 23 2 11 1 12 0 23 1 5 1 9 1 9 1 8 0 ED-Chest ED-Chest 75t 13	W-Ind 12/17	17 14 9 11 264 1, 15 2023 No 13 4 8 5 6 3 2 2 4 2	95 5.6 64 4.6 27 3.0 37 3.4 173 4.4 60 4.0 (N.Y. Jets) Yds Avg 33 2.5 7 1.8 18 2.3 16 3.2 23 3.8 12 4.0 5 2.5 7 3.5 26 6.5 13 6.5	40 18 9 15 81t 11 Long 10 6 5 5 9 8 4 4 10 10	0 0 0 0 0 8 0 0 0 0 0 0 0 0
L-@ GB 9/15 W-Oak 9/22 L-@ Chi 9/29 W-@ NYG 10/6 W-Phi 10/13 W-@ Det 10/24 L-@ KC 11/3 W-@ Dal 11/10 W-Den 11/17 L-@ Sea 12/2 W-Det 12/8 W-@ LAC 12/15 L-GB 12/23 L-Chi 12/29 Totals Playoffs W-@ NO 1/5/20 L-@ SF 1/11/20	21 111 5.3 20 154 7.7 16 110 6.9 14 35 2.5 21 132 6.3 16 41 2.6 25 142 5.7 23 98 4.3 21 71 3.4 26 97 3.7 11 26 2.4 9 29 3.2 18 62 3.4 9 27 3.0 INACTIVE/INJUR INACTIVE/INJUR 10 135 4.5	22 2 75t 1 25 1 9 1 41 0 144 1 23 2 11 1 12 0 23 1 5 1 9 1 8 0 ED-Chest ED-Chest ED-Chest 22 2 6 0	W-Ind 12/17	17 14 9 11 1264 1, 15 2023 No 13 4 8 5 6 3 2 2 4 2 1	95 5.6 64 4.6 27 3.0 37 3.4 173 4.4 60 4.0 (N.Y. Jets) Yds Avg 33 2.5 7 1.8 18 2.3 16 3.2 23 3.8 12 4.0 5 2.5 7 3.5 26 6.5 2 2.0	40 18 9 15 81t 11 Long 10 6 5 5 9 8 4 4 10 10 2	0 0 0 0 8 0 7D 0 0 0 0 0 0
L-@ GB 9/15 W-Oak 9/22 L-@ Chi 9/29 W-@ NYG 10/6 W-Phi 10/13 W-@ Det 10/24 L-@ KC 11/3 W-@ Dal 11/10 W-Den 11/17 L-@ Sea 12/2 W-@ LAC 12/15 L-GB 12/23 L-Chi 12/29 Totals	21 111 5.3 20 154 7.7 16 110 6.9 14 35 2.5 21 132 6.3 16 41 2.6 25 142 5.7 23 98 4.3 21 71 3.4 26 97 3.7 11 26 2.4 9 29 3.2 18 62 3.4 9 27 3.0 INACTIVE/INJUR INACTIVE/INJUR 10 135 4.5	22 2 75t 1 25 1 9 1 41 0 14 1 23 2 11 1 12 0 23 1 5 1 9 1 9 1 8 0 ED-Chest ED-Chest 75t 13	W-Ind 12/17	17 14 9 11 264 1, 15 2023 No 13 4 8 5 6 3 2 2 4 2	95 5.6 64 4.6 27 3.0 37 3.4 173 4.4 60 4.0 (N.Y. Jets) Yds Avg 33 2.5 7 1.8 18 2.3 16 3.2 23 3.8 12 4.0 5 7 3.5 26 6.5 13 6.5 13 2.0 3.9	40 18 9 15 81t 11 Long 10 6 5 5 9 8 4 4 10 10	0 0 0 0 0 8 0 0 0 0 0 0 0 0
L-@ GB 9/15 W-Oak 9/22 L-@ Chi 9/29 W-@ NYG 10/6 W-Phi 10/13 W-@ Det 10/24 L-@ KC 11/3 W-@ Dal 11/10 W-Den 11/17 L-@ Sea 12/2 W-Det 12/8 W-@ LAC 12/15 L-GB 12/23 L-Chi 12/29 Totals Playoffs W-@ NO 1/5/20 L-@ SF 1/11/20	21 111 5.3 20 154 7.7 16 110 6.9 14 35 2.5 21 132 6.3 16 41 2.6 25 142 5.7 23 98 4.3 21 71 3.4 26 97 3.7 11 26 2.4 9 29 3.2 18 62 3.4 9 27 3.0 INACTIVE/INJUR INACTIVE/INJUR 250 1,135 4.5 28 94 3.4 9 18 2.0 28 94 3.4 9 18 2.0 2020 (Minnesota)	22 2 75t 1 25 1 9 1 41 0 144 1 23 2 11 1 12 0 23 1 5 1 9 1 8 0 ED-Chest ED-Chest ED-Chest 22 2 6 0	W-Ind 12/17	17 14 9 11 264 1, 15 2023 No 13 4 8 5 6 3 2 2 4 2 1 9	95 5.6 64 4.6 27 3.0 37 3.4 173 4.4 60 4.0 (N.Y. Jets) Yds Avg 33 2.5 7 1.8 18 2.3 16 3.2 23 3.8 12 4.0 5 2.5 7 3.5 26 6.5 2 2.0	40 18 9 15 81t 11 Long 10 6 5 5 9 8 4 4 10 10 10 10 10	0 0 0 0 0 0 0 0 0 0 0 0 0 0 0 0
L-@ GB 9/15 W-Oak 9/22 L-@ Chi 9/29 W-@ NYG 10/6 W-Phi 10/13 W-@ Det 10/24 L-@ KC 11/3 W-@ Dal 11/10 W-Den 11/17 L-@ Sea 12/2 W-Det 12/8 W-@ LAC 12/15 L-GB 12/23 L-Chi 12/29 Totals Playoffs W-@ NO 1/5/20 L-@ SF 1/11/20 Totals	21 111 5.3 20 154 7.7 16 110 6.9 14 35 2.5 21 132 6.3 16 41 2.6 25 142 5.7 23 98 4.3 21 71 3.4 26 97 3.7 11 26 2.4 9 29 3.2 18 62 3.4 9 27 3.0 INACTIVE/INJUR INACTIVE/INJUR 250 1,135 4.5 28 94 3.4 9 18 2.0 28 94 3.4 9 18 2.0 2020 (Minnesota)	22 2 75t 1 25 1 9 1 41 0 14 1 23 2 11 1 12 0 23 1 5 1 9 1 8 0 ED-Chest ED-Chest 75t 13 22 2 6 0 22 2 Long TD	W-Ind 12/17	17 14 9 11 264 1, 15 2023 No 13 4 8 5 6 3 2 2 4 2 1 9 7 1 0	95 5.6 64 4.6 27 3.0 37 3.4 173 4.4 60 4.0 (N.Y. Jets) Yds Avg 33 2.5 7 1.8 18 2.3 16 3.2 23 3.8 12 4.0 5 2.5 7 3.5 26 6.5 13 6.5 2 2.0 35 3.9 13 4.0 0 0.0	40 18 9 15 81t 11 Long 10 6 5 5 9 8 4 4 10 10 2 14 5 4 0	0 0 0 0 0 8 0 0 0 0 0 0 0 0 0 0 0 0 0 0
L-@ GB 9/15 W-Oak 9/22 L-@ Chi 9/29 W-@ NYG 10/6 W-Phi 10/13 W-@ Det 10/24 L-@ KC 11/3 W-@ Dal 11/10 W-Den 11/17 L-@ Sea 12/2 W-Det 12/8 W-@ LAC 12/15 L-GB 12/23 L-Chi 12/29 Totals Playoffs W-@ NO 1/5/20 L-@ SF 1/11/20 Totals	21 111 5.3 20 154 7.7 16 110 6.9 14 35 2.5 21 132 6.3 16 41 2.6 25 142 5.7 23 98 4.3 21 71 3.4 26 97 3.7 11 26 2.4 9 29 3.2 18 62 3.4 9 27 3.0 INACTIVE/INJUR INACTIVE/INJUR 28 94 3.4 9 18 2.0 37 112 3.0 2020 (Minnesota) No Yds Avg 12 50 4.2	22 2 75t 1 25 1 9 1 41 0 14 1 23 2 11 1 12 0 23 1 5 1 9 1 8 0 ED-Chest ED-Chest 75t 13 22 2 6 0 22 2 Long TD 12 2	W-Ind 12/17	17 14 9 11 264 1, 15 2023 No 13 4 8 5 6 3 2 2 4 2 1 9 7	95 5.6 64 4.6 27 3.0 37 3.4 173 4.4 60 4.0 (N.Y. Jets) Yds Avg 33 2.5 7 1.8 18 2.3 16 3.2 23 3.8 12 4.0 5 7 3.5 26 6.5 13 6.5 2 2.0 35 3.9 13 1.9 0 0.0 DID NOT PL	40 18 9 15 81t 11 Long 10 6 5 5 9 8 4 4 10 10 2 14 5 4 0 0 AY	0 0 0 0 0 8 0 0 0 0 0 0 0 0 0 0 0 0 0 0
L-@ GB 9/15 W-Oak 9/22 L-@ Chi 9/29 W-@ NYG 10/6 W-Phi 10/13 W-@ Det 10/20 W-Was 10/24 L-@ KC 11/3 W-@ Dal 11/10 W-Den 11/17 L-@ Sea 12/2 W-Det 12/8 W-@ LAC 12/15 L-GB 12/23 L-Chi 12/29 Totals Playoffs W-@ NO 1/5/20 L-@ SF 1/11/20 Totals	21 111 5.3 20 154 7.7 16 110 6.9 14 35 2.5 21 132 6.3 16 41 2.6 25 142 5.7 23 98 4.3 21 71 3.4 26 97 3.7 11 26 2.4 9 29 3.2 18 62 3.4 9 27 3.0 INACTIVE/INJUR INACTIVE/INJUR 250 1,135 4.5 28 94 3.4 9 18 2.0 2020 (Minnesota) No Yds Avg 12 50 4.2 14 63 4.5	22 2 75t 1 25 1 9 1 41 0 14 1 23 2 11 1 12 0 23 1 5 1 9 1 9 1 8 0 ED-Chest ED-Chest ED-Chest ED-Chest 22 2 6 0 22 2 Long TD 12 2 16 1	W-Ind 12/17 W-NYG 12/24 L-@ GB 1/1/23 W-@ Chi 1/8/23 Totals	17 14 9 11 1264 1, 15 2023 No 13 4 8 5 6 3 2 2 4 2 1 9 7 1 0	95 5.6 64 4.6 27 3.0 37 3.4 173 4.4 60 4.0 (N.Y. Jets) Yds Avg 33 2.5 7 1.8 18 2.3 16 3.2 23 3.8 12 4.0 5 2.5 7 3.5 26 6.5 2 2.0 35 3.9 13 1.9 4 4.0 0 0.0 DID NOT PL	40 18 9 15 81t 11 Long 10 6 5 5 9 8 4 4 10 10 2 14 5 4 0 0 AY	0 0 0 0 0 0 0 0 0 0 0 0 0 0 0 0 0 0 0
L-@ GB 9/15 W-Oak 9/22 L-@ Chi 9/29 W-@ NYG 10/6 W-Phi 10/13 W-@ Det 10/20 W-Was 10/24 L-@ KC 11/3 W-@ Dal 11/10 W-Den 11/17 L-@ Sea 12/2 W-Det 12/8 W-@ LAC 12/15 L-GB 12/23 L-Chi 12/29 Totals Playoffs W-@ NO 1/5/20 L-@ SF 1/11/20 Totals Game L-GB 9/13 L-@ Ind 9/20 L-@ Ind 9/20 L-Ten 9/27	21 111 5.3 20 154 7.7 16 110 6.9 14 35 2.5 21 132 6.3 16 41 2.6 25 142 5.7 23 98 4.3 21 71 3.4 26 97 3.7 11 26 2.4 9 29 3.2 18 62 3.4 9 27 3.0 INACTIVE/INJUR INACTIVE/INJUR 250 1,135 4.5 28 94 3.4 9 18 2.0 2020 (Minnesota) No Yds Avg 	22 2 75t 1 25 1 9 1 41 0 14 1 23 2 11 1 12 0 23 1 5 1 9 1 8 0 ED-Chest ED-Chest 75t 13 22 2 2 Long TD 12 2 16 1 39t 1	W-Ind 12/17	17 14 9 11 1264 1, 15 2023 No 13 4 8 5 6 3 2 2 4 2 1 9 7 1 0	95 5.6 64 4.6 27 3.0 37 3.4 173 4.4 60 4.0 (N.Y. Jets) Yds Avg 33 2.5 7 1.8 18 2.3 16 3.2 23 3.8 12 4.0 5 7 3.5 26 6.5 13 6.5 2 2.0 35 3.9 13 1.9 0 0.0 DID NOT PL	40 18 9 15 81t 11 Long 10 6 5 5 9 8 4 4 10 10 2 14 5 4 0 0 AY	0 0 0 0 0 8 0 0 0 0 0 0 0 0 0 0 0 0 0 0
L-@ GB 9/15 W-Oak 9/22 L-@ Chi 9/29 W-@ NYG 10/6 W-Phi 10/13 W-@ Det 10/20 W-Was 10/24 L-@ KC 11/3 W-@ Dal 11/10 W-Den 11/17. L-@ Sea 12/2 W-Det 12/8 W-@ LAC 12/15 L-GB 12/23 L-Chi 12/29 Totals Playoffs W-@ NO 1/5/20 L-@ SF 1/11/20 Totals Game L-GB 9/13 L-@ Ind 9/20 L-Ten 9/27 W-@ Hou 10/4	21 111 5.3 20 154 7.7 16 110 6.9 14 35 2.5 21 132 6.3 16 41 2.6 25 142 5.7 23 98 4.3 21 71 3.4 26 97 3.7 11 26 2.4 9 29 3.2 18 62 3.4 9 27 3.0 INACTIVE/INJUR 250 1,135 4.5 28 94 3.4 9 18 2.0 28 94 3.4 9 18 2.0 29 3.2 10 10 10 10 10 10 10 10 10 10 10 10 10 1	22 2 75t 1 25 1 9 1 41 0 14 1 23 2 11 1 12 0 23 1 5 1 9 1 8 0 ED-Chest ED-Chest FD-Chest 22 2 6 0 22 2 Long TD 12 2 16 1 39t 1 15 2	W-Ind 12/17 W-NYG 12/24 L-@ GB 1/1/23 W-@ Chi 1/8/23 Totals	17 14 9 11 264 1, 15 2023 No 13 4 8 5 6 3 2 2 4 2 1 9 7 1 0	95 5.6 64 4.6 27 3.0 37 3.4 173 4.4 60 4.0 (N.Y. Jets) Yds Avg 33 2.5 7 1.8 18 2.3 16 3.2 23 3.8 12 4.0 5 2.5 7 3.5 26 6.5 13 6.5 2 2.0 35 3.9 13 1.9 4 4.0 0 0.0 DID NOT PL RELEASED 214 3.2	40 18 9 15 81t 11 Long 10 6 5 5 9 8 4 4 10 10 2 14 5 4 0 0 AY	0 0 0 0 0 0 0 0 0 0 0 0 0 0 0 0 0 0 0
L-@ GB 9/15 W-Oak 9/22 L-@ Chi 9/29 W-@ NYG 10/6 W-Phi 10/13 W-@ Det 10/24 L-@ KC 11/3 W-@ Dal 11/10 W-Den 11/17 W-Den 11/17 W-Den 11/17 W-Det 12/8 W-@ LAC 12/15 L-GB 12/23 L-Chi 12/29 Totals Playoffs W-@ NO 1/5/20 L-@ SF 1/11/20 Totals Game L-GB 9/13 L-@ Ind 9/20 L-Ten 9/27 W-@ Hou 10/4 L-@ Sea 10/11	21 111 5.3 20 154 7.7 16 110 6.9 14 35 2.5 21 132 6.3 16 41 2.6 25 142 5.7 23 98 4.3 21 71 3.4 26 97 3.7 11 26 2.4 9 29 3.2 18 62 3.4 9 27 3.0 INACTIVE/INJUR INACTIVE/INJUR 250 1,135 4.5 28 94 3.4 9 18 2.0 28 94 3.4 9 18 2.0 29 3.2 10 1,135 4.5 20 1,135 4.5 21 12 3.0 21 14 63 4.5 22 181 8.2 27 130 4.8 17 65 3.8	22 2 75t 1 25 1 9 1 41 0 14 1 23 2 11 1 12 0 23 1 5 1 9 1 8 0 ED-Chest ED-Chest T5t 13 22 2 6 0 22 2 Long TD 12 2 16 1 39t 1 15 2 10 1	W-Ind 12/17	17 14 9 11 264 1, 15 2023 No 13 4 8 5 6 3 2 2 4 2 1 9 7 1 0	95 5.6 64 4.6 27 3.0 37 3.4 173 4.4 60 4.0 (N.Y. Jets) Yds Avg 33 2.5 7 1.8 18 2.3 16 3.2 23 3.8 12 4.0 5 2.5 7 3.5 26 6.5 13 6.5 2 2.0 35 3.9 13 1.9 4 4.0 0 0.0 DID NOT PI RELEASED 214 3.2 Baltimore)	40 18 9 15 81t 11 Long 10 6 5 5 9 8 4 4 10 10 2 14 5 4 0 AY 1/3/24	0 0 0 0 0 0 0 0 0 0 0 0 0 0 0 0 0 0 0
L-@ GB 9/15 W-Oak 9/22 L-@ Chi 9/29 W-@ NYG 10/6 W-Phi 10/13 W-@ Det 10/24 L-@ KC 11/3 W-@ Dal 11/10 W-Den 11/17 L-@ Sea 12/2 W-Det 12/8 W-@ LAC 12/15 L-GB 12/23 L-Chi 12/29 Totals Playoffs W-@ NO 1/5/20 L-@ SF 1/11/20 Totals Game L-GB 9/13 L-@ Ind 9/20 L-Ten 9/27 W-@ Hou 10/4 L-Atl 10/11	21 111 5.3 20 154 7.7 16 110 6.9 14 35 2.5 21 132 6.3 16 41 2.6 25 142 5.7 23 98 4.3 21 71 3.4 26 97 3.7 11 26 2.4 9 29 3.2 18 62 3.4 9 27 3.0 INACTIVE/INJUR INACTIVE/INJUR 250 1,135 4.5 28 94 3.4 9 18 2.0 27 3.0 28 94 3.4 9 18 2.0 28 94 3.4 9 18 2.0 29 3.2 2020 (Minnesota) No Yds Avg 12 50 4.2 14 63 4.5 22 181 8.2 27 130 4.8 INACTIVE/INJUR	22 2 75t 1 25 1 9 1 41 0 144 1 23 2 11 1 12 0 23 1 5 1 9 1 8 0 ED-Chest ED-Chest 75t 13 22 2 6 0 22 2 Long TD 12 2 16 1 39t 1 15 2 10 1 RED-Groin	W-Ind 12/17 W-NYG 12/24 L-@ GB 1/1/23 W-@ Chi 1/8/23 Totals	17 14 9 11 264 1, 15 2023 No 13 4 8 5 6 3 2 2 4 2 1 9 7 1 0	95 5.6 64 4.6 27 3.0 37 3.4 173 4.4 60 4.0 (N.Y. Jets) Yds Avg 33 2.5 7 1.8 18 2.3 16 3.2 23 3.8 12 4.0 5 2.5 7 3.5 26 6.5 13 6.5 2 2.0 35 3.9 13 1.9 4 4.0 0 0.0 DID NOT PL RELEASED 214 3.2	40 18 9 15 81t 11 Long 10 6 5 5 9 8 4 4 10 10 2 14 5 4 0 AY 1/3/24	0 0 0 0 0 0 0 0 0 0 0 0 0 0 0 0 0 0 0
L-@ GB 9/15 W-Oak 9/22 L-@ Chi 9/29 W-@ NYG 10/6 W-Phi 10/13 W-@ Det 10/24 L-@ KC 11/3 W-@ Dal 11/10 W-Den 11/17 L-@ Sea 12/2 W-Det 12/8 W-@ LAC 12/15 L-GB 12/23 L-Chi 12/29 Totals Playoffs W-@ NO 1/5/20 L-@ SF 1/11/20 Totals Game L-GB 9/13 L-@ Ind 9/20 L-Ten 9/27 W-@ Hou 10/4 L-Atl 10/18 W-@ GB 11/1	21 111 5.3 20 154 7.7 16 110 6.9 14 35 2.5 21 132 6.3 16 41 2.6 25 142 5.7 23 98 4.3 21 71 3.4 26 97 3.7 11 26 2.4 9 29 3.2 18 62 3.4 9 27 3.0 INACTIVE/INJUR INACTIVE/INJUR 28 94 3.4 9 18 2.0 37 112 3.0 2020 (Minnesota) No Yds Avg 12 50 4.2 14 63 4.5 22 181 8.2 27 130 4.8 INACTIVE/INJUR 30 163 5.4	22 2 75t 1 25 1 9 1 41 0 14 1 23 2 11 1 12 0 23 1 5 1 9 1 8 0 ED-Chest ED-Chest ED-Chest ED-Chest 22 2 6 0 22 2 Long TD 12 2 16 1 39t 1 15 2 10 1 RED-Groin 37 3	W-Ind 12/17 W-NYG 12/24 L-@ GB 1/1/23	17 14 9 11 264 1, 15 2023 No 13 4 8 5 6 3 2 2 4 2 1 9 7 1 0	95 5.6 64 4.6 27 3.0 37 3.4 173 4.4 60 4.0 (N.Y. Jets) Yds Avg 33 2.5 7 1.8 18 2.3 16 3.2 23 3.8 12 4.0 5 2.5 7 3.5 26 6.5 2 2.0 35 3.9 13 1.9 4 4.0 0 0.0 DID NOT PL RELEASED 214 3.2 Baltimore) Yds Avg	40 18 9 15 81t 11 Long 10 6 5 5 9 8 4 4 10 10 2 14 5 4 0 AY 1/3/24 Long	0 0 0 0 0 0 0 0 0 0 0 0 0 0 0 0 0 0 0
L-@ GB 9/15 W-Oak 9/22 L-@ Chi 9/29 W-@ NYG 10/6 W-Phi 10/13 W-@ Det 10/20 W-Was 10/24 L-@ KC 11/3 W-@ Dal 11/10 W-Den 11/17 L-@ Sea 12/2 W-Det 12/8 W-@ LAC 12/15 L-GB 12/23 L-Chi 12/29 Totals Playoffs W-@ NO 1/5/20 L-@ SF 1/11/20 Totals Game L-GB 9/13 L-@ Ind 9/20 L-Ten 9/27 W-@ Hou 10/4 L-@ Sea 10/11 L-Atl 10/18 W-@ GB 11/1 W-Det 11/8	21 111 5.3 20 154 7.7 16 110 6.9 14 35 2.5 21 132 6.3 16 41 2.6 25 142 5.7 23 98 4.3 21 71 3.4 26 97 3.7 11 26 2.4 9 29 3.2 18 62 3.4 9 27 3.0 INACTIVE/INJUR INACTIVE/INJUR 250 1,135 4.5 28 94 3.4 9 18 2.0 2020 (Minnesota) No Yds Avg 22 181 8.2 21 4 63 4.5 22 181 8.2 27 130 4.8 17 65 3.8 INACTIVE/INJUR 22 181 8.2 27 130 4.8 17 65 3.8 INACTIVE/INJUR 30 163 5.4 22 206 9.4	22 2 75t 1 25 1 9 1 41 0 14 1 23 2 11 1 12 0 23 1 5 1 9 1 8 0 ED-Chest ED-Chest ED-Chest ED-Chest 22 2 2 Long TD 12 2 16 1 39t 1 15 2 16 1 39t 1 15 2 16 1 39t 1 15 2 16 1 39t 1 15 2 16 1 39t 1 15 2 16 1 39t 1 15 2 16 1 39t 2	W-Ind 12/17	17 14 9 11 1264 1, 15 2023 No 13 4 8 5 6 3 2 2 4 2 1 9 7 1 0 67 2023 (No 8	95 5.6 64 4.6 27 3.0 37 3.4 173 4.4 60 4.0 (N.Y. Jets) Yds Avg 33 2.5 7 1.8 18 2.3 16 3.2 23 3.8 12 4.0 5 2.5 7 3.5 26 6.5 7 3.5 26 6.5 13 6.5 2 2.0 35 3.9 13 1.9 4 4.0 0 0.0 DID NOT PI RELEASED 214 3.2 Baltimore) Yds Avg 23 2.9	40 18 9 15 81t 11 Long 10 6 5 5 9 8 4 4 10 10 2 14 5 4 0 AY 1/3/24 14 Long 19	0 0 0 0 0 0 0 0 0 0 0 0 0 0 0 0 0 0 0
L-@ GB 9/15 W-Oak 9/22 L-@ Chi 9/29 W-@ NYG 10/6 W-Phi 10/13 W-@ Det 10/24 L-@ KC 11/3 W-@ Dal 11/10 W-Den 11/17 L-@ Sea 12/2 W-Det 12/8 W-@ LAC 12/15 L-GB 12/23 L-Chi 12/29 Totals Playoffs W-@ NO 1/5/20 L-@ SF 1/11/20 Totals Game L-GB 9/13 L-@ Ind 9/20 L-Ten 9/27 W-@ Hou 10/4 L-Atl 10/18 W-@ GB 11/1	21 111 5.3 20 154 7.7 16 110 6.9 14 35 2.5 21 132 6.3 16 41 2.6 25 142 5.7 23 98 4.3 21 71 3.4 26 97 3.7 11 26 2.4 9 29 3.2 18 62 3.4 9 27 3.0 INACTIVE/INJUR 250 1,135 4.5 28 94 3.4 9 18 2.0 37 112 3.0 2020 (Minnesota) No Yds Avg 	22 2 75t 1 25 1 9 1 41 0 14 1 23 2 11 1 12 0 23 1 5 1 9 1 8 0 ED-Chest ED-Chest ED-Chest ED-Chest 22 2 6 0 22 2 Long TD 12 2 16 1 39t 1 15 2 10 1 RED-Groin 37 3	W-Ind 12/17 W-NYG 12/24 L-@ GB 1/1/23	17 14 9 11 1264 1, 15 2023 No 13 4 8 5 6 3 2 2 4 2 1 9 7 1 0 67 2023 (No 8	95 5.6 64 4.6 27 3.0 37 3.4 173 4.4 60 4.0 (N.Y. Jets) Yds Avg 33 2.5 7 1.8 18 2.3 16 3.2 23 3.8 12 4.0 5 2.5 7 3.5 26 6.5 2 2.0 35 3.9 13 1.9 4 4.0 0 0.0 DID NOT PL RELEASED 214 3.2 Baltimore) Yds Avg	40 18 9 15 81t 11 Long 10 6 5 5 9 8 4 4 10 10 2 14 5 4 0 AY 1/3/24 14 Long 19	0 0 0 0 0 0 0 0 0 0 0 0 0 0 0 0 0 0 0



PRO: Midway through training camp in 2024, the Dallas Cowboys claimed cornerback Kemon Hall off waivers from San Francisco. Hall has played for five NFL teams since he entered the league in 2019. Playing primarily on special teams, Hall has recorded seven special teams stops, a fumble recovery and one defensive tackle. The most productive year of his career came in 2022 with the LA Chargers, when he played in 16 games and finished with six special teams tackles. Hall provides depth to a talented cornerback group in 2024 and looks to make an impact on special teams while competing for a roster spot throughout the remainder of camp.

TRANSACTION SUMMARY:

7/27/24: 2/13/24: 11/28/23: 3/22/23 Waived and claimed off waivers by Dallas (7/28). Signed a Futures contract with San Francisco.

Signed to San Francisco's practice squad.

Signed a one-year contract with the LA Chargers and released (8/23).

8/30/22: 9/3/21: 1/4/21: Released and signed to the LA Chargers practice squad (8/31).

Waived and signed to the LA Chargers active roster (9/7).

Signed a Futures contract with Dallas, waived (5/5) and claimed off waivers by the LA Chargers (5/6). 9/6/20: 1/12/20: 9/1/19: Signed to New Orleans' practice squad, waived (9/19) and signed to Dallas' practice squad (12/23). Signed a Futures contract with Minnesota, waived (8/3), signed with New Orleans (8/25) and waived (9/5). Signed to the LA Chargers practice squad (4/20) and signed to Minnesota's practice squad (12/31).

5/10/19: Signed with the LA Chargers as an undrafted free agent and waived (8/31).

2023 (LA Chargers/San Francisco):

 Went to training camp with the LA Chargers before being released in the middle of camp. Signed to San Francisco's practice squad midway through the season but saw no game action.

2022 (LA Chargers):

- Started the season on the Chargers practice squad before signing to the active roster in Week 14.
- Appeared in two games, posting one special teams tackle, before going on Reserve/Injured (hamstring).

 2021 (LA Chargers):

- Played in 16 games, mainly on special teams, and finished with one tackle on defense along with six special teams tackles and a fumble
- Recorded a career-best two special teams stops against Las Vegas (10/4) and Cleveland (10/10).
- Against Denver (1/2/22), recovered a muffed punt that led to a Chargers touchdown on the ensuing offensive drive.

 2020 (Minnesota/New Orleans/Dallas):

Started training camp with the Minnesota Vikings before his release at the start of camp. Spent the rest of the season on the practice squads in New Orleans and Dallas.

2019 (LA Chargers/Minnesota):

- · Signed with the LA Chargers as an undrafted free agent and spent the season on the practice squads for the Chargers and Vikings. COLLEGE:
- After starting his career at Itawamba Community College in Fulton, Miss., played two seasons at North Texas (2017-18) where he finished with 120 tackles, two tackles for loss, six interceptions, 28 pass breakups and a forced fumble.
- As a senior, earned first-team All-Conference USA and tallied 48 tackles, five interceptions, two of which he brought back for touchdowns, and 14 pass breakups in 11 starts for the Mean Green.
- In 2017 as a junior, finished with 72 tackles, one for loss, an interception, a team-high eight pass breakups and a forced fumble while starting all 14 games.
- As a sophomore at Itawamba Community College, played nine games with two interceptions and 45 tackles. **PERSONAL:**

- · Four-year letterman at Calhoun City, Miss. High School, where he played cornerback, wide receiver and punter.
- Earned a degree in integrated studies from North Texas.

						НА	LL'S	NFL	_ TO	TAL	S								
					DEFENS Sks-	SE Tkl/	QB				INT	ERCEP	TIONS	3		FU	MBLES	REC	
Year Team	GP-GS	ST	AT	TT	Yds	Ls		PBU	FF	No	Yds	Avg	Lg	TD	No	Yds	Avg	Lg	TD
2021 LA Chargers	16-0	1	0 -	1	0.0(0)	0(0)	0	0	0	0	0	0.0	Õ	0	0	0	0.0	0	0
2022 LA Chargers	2-0	0	0 -	0	0.0(0)	0(0)	0	0	0	0	0	0.0	0	0	0	0	0.0	0	0
Totals	18-0	1	0 -	1	0.0(0)	0(0)	0	0	0	0	0	0.0	0	0	0	0	0.0	0	0

ADDITIONAL STATISTICS

Special Teams Tackles – 2021 (1-0-1), 2022 (6-0-6). **Totals: 7-0-7**.



PRO: The Dallas Cowboys added versatile linebacker Darius Harris to their defensive core midway through training camp in 2024, bringing in a player with multiplicity and a Super Bowl pedigree. Harris signed with Kansas City as an undrafted free agent in 2019 and played in 33 career games with six starts for the Chiefs since entering the league. He has compiled 55 tackles, two tackles for loss, 1.5 sacks, two pass breakups and two fumble recoveries in his career, adding three special teams tackles.



TRANSACTION SUMMARY:

Signed with Dallas.

8/6/24: 10/31/23: 8/1/23: 2/2/22: Signed to Kansas City's active roster, released (12/16) and signed to Kansas City's practice squad (12/19).

Signed with Las Vegas, released (8/16) and signed to Las Vegas' practice squad (10/24).

Re-signed with Kansas City.

10/9/21: 9/30/20: Released and signed to Kansas City's practice squad (10/12).

Signed to Kansas City's active roster.

Reinstated, released (9/5) and signed to Kansas City's practice squad (9/6). 3/20:

Signed with Kansas City as an undrafted free agent and placed on Reserve/Did Not Report (8/31). 2023 (Las Vegas/Kansas City): ′4/19:

Signed with Las Vegas during training camp, released and then signed to Las Vegas' practice squad. Signed to Kansas City's active roster midway through the season and played in five games for the Chiefs, but did not record any stats.

2022 (Kansas City):

- Played in all 17 games with four starts, recording career-bests across the board with 41 tackles, two tackles for loss, 1.5 sacks, a fumble recovery and two special teams tackles.
- Started at Indianapolis (9/25) his first of four-consecutive starts and set a career high with 13 tackles and a tackle for loss.
- Started again against Las Vegas (10/10), registering 10 tackles and his first career sack.
- Had six tackles, a tackle for loss, a fumble recovery and a pass breakup against Buffalo (10/16).
- Tallied three special teams tackles in the postseason, including a special teams stop at Philadelphia (12/12/23) in Super Bowl LVII.

 2021 (Kansas City):
- Saw action in seven games while fluctuating between the Chiefs practice squad and active roster, recording a special teams tackle.
 2020 (Kansas City):
- Played in four games, starting two, and finished with 14 tackles, a fumble recovery and a pass breakup. Made his NFL debut at Miami (12/13), but did not record any stats.
- Started his first career game against Átlanta (12/27), finishing with four tackles and a fumble recovery, then recorded his first double-digit tackle game in the regular season finale against the LA Chargers (1/3/1), tallying 10 takedowns.
- Played in all three postseason games but did not record any stats.

2019 (Kansas City):

Signed with Kansas City as an undrafted free agent and was placed on the Reserve/Did Not Report list following training camp, causing him to miss the entire season.

COLLEGE:

- Appeared in 53 games with 31 starts at Middle Tennessee State, recording 278 tackles, 11.5 sacks, 13 passes defensed, four forced fumbles, three fumble recoveries and one interception.
- Earned first-team All-C-USA honors as a senior in 2018, ranking second on the team with a career-best 96 tackles, including 11 tackles for loss, 5.0 sacks, five quarterback pressures and four pass breakups
- Played in all 13 games and had 10 starts to finish with 64 tackles fifth on the team and added 7.5 tackles for loss, 4.5 sacks, six breakups, a hurry and fumble return for a touchdown in 2017 as a junior.
- Appeared in all 13 games in 2016 and had seven starts, registering 74 tackles, eight tackles for loss and two fumble recoveries. Named to Conference USA All-Freshman team in 2015, tallying 44 tackles and an interception after redshirting in 2014.

PERSONAL:

Played quarterback and defensive back for Horn Lake, Miss., High School.

					HAF	RRIS	'NF	L TC	TAL	S								
				DEFENS Sks-	SE Tkl/	QB				INT	ERCEP	TIONS	1		FUI	MBLES I	REC	
Year Team GP-GS	ST	ΑT	TT	Yds	Ls	Prs	PBU	FF	No	Yds	Avg	Lg	TD	No	Yds	Avg	Lg	TD
2019 Kansas City0-0				RESERVE/	DNR					RESE	RVE/DN	IR T			RE	SERVE/	DNR	
2020 Kansas City 4-2	11	3 –	14	0.0(0)	0(0)	0	1	0	0	0	0.0	0	0	1	0	0.0	0	0
2021 Kansas City7-0	0	0 –	0	0.0(0)	0(0)	0	0	0	0	0	0.0	0	0	0	0	0.0	0	0
2022 Kansas City 17-4	23	18 –	41	1.5(-18)	2(-4)	2	1	0	0	0	0.0	0	0	1	0	0.0	0	0
2023 Kansas City 5-0	0	0 –	0	0.0(0)	0(0)	0	0	0	0	0	0.0	0	0	0	0	0.0	0	0
Totals33-6	34	21 –	55	1.5(-18)	2(-4)	2	2	0	0	0	0.0	0	0	2	0	0.0	0	0
Playoffs																		
2020 Kansas City3-0	0	0 -	0	0.0(0)	0(0)	0	0	0	0	0	0.0	0	0	0	0	0.0	0	0
2022 Kansas City3-0	1	1 –	2	0.0(0)	0(0) 0(0)	0	0	0	0	0	0.0	0	0	0	0	0.0	0	0
2023 Kansas City 1-0	0	0 -	0	0.0(0)	0(0)	0	0	0	0	0	0.0	0	0	0	0	0.0	0	0
Totals7-0	1	1 -	2	0.0(0)	0(0)	0	0	0	0	0	0.0	0	0	0	0	0.0	0	0

ADDITIONAL STATISTICS

Special Teams Tackles - 2021 (1-0-1); 2022 (0-2-2). Totals: 1-2-3.

Playoffs - 2023 (3-0-3)



PRO: The Dallas Cowboys signed wide receiver Kelvin Harmon at the beginning of 2024 training camp. Harmon was originally drafted in the sixth round (206th overall) by Washington in the 2019 NFL Draft. After a productive rookie season where he appeared in 16 games and played valuable snaps on both offense and special teams, Harmon suffered an ACL tear prior to the 2020 season and was placed on the Reserve/Non-Football Injury list for the rest of the year. His last NFL action was in 2022 training camp with Washington, and he joins Dallas in 2024 with a chance to compete for a roster spot in a talented wide receivers room.

TRANSACTION SUMMARY:

Signed with Dallas as a free agent.

/28/24: /10/22: Signed a Futures contract with Washington and waived (8/23).

9/29/21: 2/10/21: Signed to Washington's practice squad, waived (10/19) and re-signed to Washington's practice squad (10/20).

Reinstated from Reserve/NFI and waived (8/15).

9/5/20: Placed on Reserve/NFI (knee)

4/27/19: Drafted in the sixth round (206th overall) by Washington.

2022 (Washington):

Signed a Futures contract with Washington and was waived during the second cutdown date at training camp.

2021 (Washington):

Began training camp with Washington before being released at the first cutdown date. Spent the rest of the season on Washington's practice squad.

2020 (Washington):

Suffered a torn ACL injury while training in June and was placed on Reserve/Non-Football Injury at the start of training camp, where he remained for the season.

2019 (Washington):

- As a rookie, appeared in 16 games and tallied 30 receptions for 365 yards while also contributing on special teams.
- Made his NFL debut at Philadelphia (9/8), catching two passes for 31 yards.
- Had a career day against the N.Y. Jets (11/17), posting 53 receiving yards on a career-best five catches.
- Tallied a career-high 86 receiving yards on seven catches against the N.Y. Giants (12/22).

COLLEGE:

- Played three seasons at NC State (2016-18), where he appeared in 38 games and totaled 177 receptions for 2,665 yards and 16 touchdowns
- Posted back-to-back seasons (2017-18) with 1,000 receiving yards.
- As a junior in 2018, recorded 81 receptions for 1,186 yards and seven touchdowns, earning first-team All-ACC honors and was named a Biletnikoff Award candidate.
- In 2017 as a sophomore, once again named a Biletnikoff Award candidate after amassing 1,017 receiving yards on 69 receptions with four touchdowns in 13 games played. Became the first NC State receiver to eclipse 1,000 receiving yards since 2003.
- As a true freshman, led the team in touchdown receptions (five) and was named to the Athlon Sports All-ACC Freshman squad.

PERSONAL:

- Attended Palmyra, N.J., High School, where he played both wide receiver and safety. In his career, collected 2,764 receiving yards on 165 receptions with 36 touchdowns.
- During his senior year, led the state of New Jersey with 1,111 receiving yards on 66 receptions and 14 touchdowns. Also tallied 38 tackles, 2.0 sacks and an interception at safety.
- Majored in parks, recreation and tourism management at NC State.
- Originally born in Liberia, came to the United States when he was four years old.

HARMON'S NFL TOTALS **RECEIVING RUSHING** Year Team **GP-GS** No Yds TD No Yds TD Avg Long Avg Long 2019 Washington... ... 16-8 30 12.2 0 365 0 0.0 0 RESERVE/NFI-Knee RESERVE/NFI-Knee 2020 Washington..... 2021 Washington..... 0-0 PRACTICE SQUAD PRACTICE SQUAD 30 365 30 0 0 Totals.....16-8 12.2 0.0



PRO: The Dallas Cowboys were looking to add depth to the defensive line when they signed Phil Hoskins to the practice squad prior to the 2024 season. Hoskins, originally drafted in the seventh round (232nd overall) by Carolina in the 2021 NFL Draft, has played in 13 career games. He comes to the Cowboys in 2024 looking to contribute as a depth piece at defensive tackle while contributing on special teams. TRANSACTION SUMMARY:

Signed to Dallas' practice squad.

Released by Arizona.

/29/24: /27/24: /29/23: /24/23: Released by Kansas City and signed to Arizona's practice squad (10/3).

Signed with Kansas City.

Signed to Kansas City's practice squad.

1/12/23: 10/22/22: Released by Carolina and signed to Carolina's practice squad (10/25).

Drafted in the seventh round (232nd overall) by Carolina.

2023 (Kansas City/Arizona): /13/21:

- Signed to Kansas City's practice squad in the postseason, later signing with Kansas City as a free agent in the spring.
- Signed to Arizona's practice squad on midway through the season, where he remained for the rest of the season.

Saw action in five games and tallied eight tackles for the Cardinals.

2022 (Carolina):

- Signed to Carolina's practice squad midway through the year and he saw action in five games, accumulating two tackles on the season. 2021 (Carolina):
- As a rookie, appeared in three games and tallied four tackles and 1.0 sack.
- Made his NFL debut at Miami (11/28), totaling two tackles and 1.0 sack.

COLLEGE:

- Played three seasons at Kentucky (2017-20), where he appeared in 31 games and totaled 52 tackles, 25 solo tackles, 7.5 tackles for loss, 4.0 sacks, one forced fumble and one interception with the Wildcats.
- Started all 11 games as a redshirt senior, tallying 30 tackles, four tackles for loss, 1.0 sack and his first career interception.

Missed the 2019 season due to injury.

- Played all 13 games as junior, totaling 20 tackles, 3.5 tackles for loss, one forced fumble and 3.0 sacks.
- Signed with Kentucky in 2017, playing in seven games and tallying two tackles in his first season for the Wildcats.
- Started his collegiate career at Highland Community College in Highland, Kan., accumulating 25 tackles, eight tackles for loss and 4.0 sacks as a freshman in 2016.

PERSONAL:

- Played at Whitmer High School in Toledo, Ohio, tallying 63 tackles, 8.0 sacks and two forced fumbles in 2014. Named Three Rivers Athletic Conference (TRAC) All-Conference honorable mention as a senior in 2014.
- Majored in community, leadership and development at Kentucky.

					Н	OSK	INS	NFL	_ TC	IATC	LS								
					DEFENSE Sks-	Tkl/	QB				INT	ERCEP	TIONS	3		FU	MBLES	REC	
Year Team	GP-GS	ST	ΑT	TT	Yds	Ls		PBU	FF	No	Yds	Avq	Lq	TD	No	Yds	Avg	Lg	TD
2021 Carolina	3-0	3	1 –	4	1.0(-8)	0(0)	1	0	0	0	0	0.0	Ŏ	0	0	0	0.0	0	0
2022 Carolina	5-0	1	1 –	2	0.0(0)	0(0)	0	0	0	0	0	0.0	0	0	0	0	0.0	0	0
2023 Arizona	5-1	2	6 -	8	0.0(0)	0(0)	0	0	0	0	0	0.0	0	0	0	0	0.0	0	0
Totals	. 13-1	6	8 –	14	1.0(-8)	0(0)	1	0	0	0	0	0.0	0	0	0	0	0.0	0	0



PRO: The Dallas Cowboys were looking to strengthen the defensive line when they signed 15-year NFL veteran Linval Joseph at the conclusion of training camp. Joseph, a former 2010 NFL Draft second round pick (46th overall), joins the Cowboys after spending the 2023 season with Buffalo where he appeared in seven games, notching seven tackles, 1.0 sacks, one quarterback pressure and one tackle for loss. Throughout his time in the NFL, Joseph has played for five different teams where he collected a Super Bowl title (XLVI) as well as two Pro Bowl selections. He has played in 186 games with 170 starts to accumulate 816 tackles, 26.5 sacks, six passes defended, 181 quarterback pressures, 57 tackles for loss, eight forced fumbles and six fumble recoveries.

TRANSACTION SUMMARY:

Signed with Dallas.

11/2/23: 11/16/22: Signed a one-year contract with Buffalo. Signed a one-year deal with Philadelphia.

3/13/20: Released by Minnesota and signed a two year contract with the LA Chargers (3/18).

8/5/17: 3/12/14: Signed a four-year extension with Minnesota. Signed a five-year contract with Minnesota.

Drafted by the New York Giants in the second round (46th overall).

2024 (Dallas): /31/10:

Signed with the Cowboys at the conclusion of training camp

2023 (Buffalo):

Signed a one year deal with Buffalo in Week 9 of the regular season where he appeared in seven games, notching 12 tackles, 1.0 sacks, one quarterback pressure and a tackle for loss.

Appeared in his first game a Bill at Cincinnati (11/5), three days after signing to the roster, and registered two tackles.

Posted three tackles and a quarterback pressure at LA Chargers (12/23). **2022 (Philadelphia):**

Signed a one year deal with Philadelphia in Week 11 of the regular season.

Started in all eight of the final games as an Eagle where he tallied 20 tackles, 0.5 sacks and one quarterback pressure.

Appeared in his first game four days after joining Philadelphia, where he registered four tackles, 0.5 sack and a quarterback pressure at Indiana (11/20).

Posted five tackles, a season high, at Dallas (12/24).

2021 (LA Chargers):

Accumulated 12 starts in 14 games in his final season in Los Angeles where he tallied 57 tackles, 1.0 sacks, two quarterback pressures and three tackles for loss.

Registered eight tackles, his second-highest of the season, at Kansas City (9/26).

Tallied four tackles, 1.0 sacks for ten yards, a quarterback pressure and one tackle for loss at Baltimore (10/17).

Recorded a season-high nine tackles at Philadelphia (11/7

2020 (LA Chargers):
Quickly became a defensive leader and force in the interior of the Bolts' defensive front where he started all 16 games to total 62 tackles (his most since 2017), two quarterback pressures and three tackles for loss.

Led all Chargers defensive linemen with his 62 tackles to help bolster the Bolts' defense to finish top-10 in total defense.

Recorded five tackles while knocking down Tom Brady for his first QB hit of the season at Tampa Bay (10/4).

Played in his 150th career game where he recorded four tackles at Miami (11/15).
Tallied a season-high seven tackles against New England (12/6) and matching that mark three weeks later against Denver (12/27).

2019 (Minnesota):

Registered 44 tackles, 3.0 sacks, six tackles for loss and a forced fumble in the 13 games he played in his final season as a Viking.

Posted four tackles, two tackles for loss, and an eight yard sack against Atlanta (9/8).

Recorded his second sack in as many weeks while finishing with six tackles and two tackles for loss at Green Bay (9/15). Tallied three tackles and his third sack of the season against Washington (10/24).

2018 (Minnesota):

Started all 15 games that he appeared in to finish the season with 77 tackles, five tackles for loss, 1.0 sacks, one forced fumble, one fumble recovery and a touchdown.

Recorded seven tackles and a crucial forced fumble on a goal-line stand against San Francisco (9/9).

Scored his first career touchdown when he recovered a Carson Wentz fumble and returned it for 64 yards to score against Philadelphia (10/7) while also registering five tackles, his first sack of the season and a quarterback pressure. Joseph's touchdown was the third-longest fumble recovery touchdown by a defensive line in Vikings history

In his 125th career game, led the team with 10 tackles at Seattle (12/10) which topped a season high set the week before.

2017 (Minnesota):

Set a career high with 58 solo tackles while starting all 16 games for the number one ranked scoring and yardage defense in the NFL while also earning his second Pro Bowl nod.

Posted three tackles and two quarterback pressures against Tampa (9/24) in his 100th career game.

Led the team with 11 tackles and notched his first sack of the season along with a quarterback pressure against Detroit (10/1).

Started his 100th career NFL game while posting four tackles against the LA Rams (11/19)

- Tallied a team high 10 tackles and 1.0 sacks, a tackle for loss and two quarterback pressures at Carolina (12/10).
- Led the defensive line with nine tackles, four quarterback pressures and one tackle for loss against New Orleans in the Divisional Round Playoff win (1/14/18).

2016 (Minnesota):

- Earned his first career Pro Bowl bid and became the first Vikings defensive tackle to record 100 tackles in a season since Henry Thomas (100) in 1991.
- Accumulated 100 tackles, seven tackles for loss, 4.0 sacks, 36 quarterback pressures and three forced fumbles for the NFL's thirdranked defense (314.9 yards-per-game).
- Notched eight tackles, 1.0 sack, a career-high tying three tackles for loss and five quarterback pressures against Green Bay (9/18).

Linval Joseph, cont.

- Registered five tackles, one quarterback pressure and a blocked field goal at Jacksonville (12/11).
- Totaled a career-high 15 tackles against Indianapolis (12/18).
- Recorded seven tackles, one tackle for loss, 1.0 sacks, two quarterback pressures and one forced fumble that was returned 20 yards for a touchdown by teammate, Everson Griffen against Chicago (1/1/17). **2015 (Minnesota):**

- Played a big role a Minnesota defense ranked fifth amongst NFL scoring defenses that allowed 18.9 points per-game and ranked 13th in total defense.
- Notched 12 starts in 12 games to tally 71 tackles, 0.5 sack, two passes defended, eight tackles for loss, 26 quarterback pressures and one forced fumble.
- Named NFC Defensive Player of the Week for his performance against St. Louis (11/8) for the first time in his career.
- Collected a pair of nine tackle games at Oakland (11/15) and against Green Bay (11/22). **2014 (Minnesota):**

- Started all 16 games in his first season as a Viking where he finished second along the defensive line with 73 tackles while also tallying 3.0 sacks, one pass breakup, seven tackles for loss and 27 quarterback pressures. In his Vikings debut against St. Louis (9/7), he posted sic tackles, 1.0 sacks and four quarterback pressures.
- Helped Minnesota's defense become the most improved in 2014, allowing 7.1 fewer offensive points per game than in 2013.

2013 (NY Giants):

- Started 15 games in his final season as a Giant where he tallied 75 tackles, 3.0 sacks, one forced fumble and a fumble recovery.
- Notched a career-high 10 tackles at Carolina (9/22).
- Posted seven tackles and 1.0 sacks against Seattle (12/15

2012 (NY Giants):

- Started all 16 games to finish fifth on the team with 72 tackles as well as gaining 4.0 sacks, one forced fumble and two fumble recover-
- Posted a career best 2.0 sacks at Dallas (10/28).

2011 (NY Giants):

- Transitioned into a starting role in season two, clocking 15 starts across 16 games to accumulate 49 tackles, 2.0 sacks and thre pass breakups.
- Claimed first career seack against Miami (10/30).
- Notched a career high nine tackles against Green Bay (12/4).
- Opened all four playoff games in route to the Super Bowl XLVI title where he tallied three tackles in each of the first three contests.

2010 (NY Giants):

- Saw action in six games as a rookie, making his NFL debut against Chicago (10/3).
- Had a season-best five stops at Green Bay (12/26).

COLLEGE:

- Started 27 of his 41 career games at ECU, opening nine at nose tackles and 18 at defensive end.
- Earned First-Team All-Conference USA as a senior and Honorable Mention All-Conference USA as a junior.

PERSONAL:

- Twice named Class AAA All-State and lettered four times in football.
- Earned state title in weightlifting as a junior.
- Competed in shot put and discus as a team advanced to state meet.
- Holds the school record in the shot put and discus.
- Born in the U.S. Virgin Islands and moved with his family to Florida when he was 10 years old.
- He has two daughters, Elani and Lilah.

JOSEPH'S NFL TOTALS

	DEFENSI Sks-	E Tkl/ QB		INTERCE	PTIONS	FU	IMBLES REC
Year Team GP-GS	ST AT TT Yds	Ls Prs PBU FF	No	Yds Avg	Lg TD	No Yds	Avg Lg TD
2010 NY Giants 6-0	8 3 - 11 0.0(0)	1() 0 0 0	0	0 0.0	0 0	0 0	0.0 0 0
2011 NY Giants 16-15	34 15 - 49 2.0(15.0)	4() 5 4 0	Ŏ	0 0.0	Ŏ Ŏ	0 0	0.0 0 0
2012 NY Giants 16-16	39 33 - 72 4.0(17.0)	5() 7 0 1	Ŏ	0 0.0	Ŏ Ŏ	2 16	8.0 16 0
2013 NY Giants 15-15	51 24 - 75 3.0(26.0)	8() 8 0 1	Ŏ	0.0	Ŏ Ŏ	1 0	0.0 0 0
2014 Minnesota 16-16	44 29 - 73 3.0(23.0)	5() 27 1 0	Ŏ	0 0.0	Ŏ Ŏ	0 0	0.0 0 0
2015 Minnesota 12-12	43 28 - 71 0.5(4.0)	7() 26 1 1	Ŏ	0 0.0	0 0	0 0	0.0 0 0
2016 Minnesota 16-16	48 52 – 100 4.0(21.5)	5() 36 0 3	Ŏ	0 0.0	0 0	0 0	0.0 0 0
2017 Minnesota 16-16	58 35 - 93 3.5(23.5)	5() 38 0 0	Ŏ	0 0.0	0 0	1 0	0.0 0 0
2018 Minnesota 15-15	47 30 - 77 1.0(15.0)	4() 22 0 1	Ŏ	0 0.0	0 0	1 64	64.0 64 0
2019 Minnesota 13-13	26 18 – 44 3.0(23.0)	6() 6 0 1	0	0.0	0 0	0 0	0.0 0 0
2020 LA Chargers 16-16	33 29 - 62 0.0(0)	3() 2 0 0	0	0.0	0 0	0 0	0.0 0 0
2021 LA Chargers 14-12	30 27 - 57 1.0(10.0)	3() 2 0 0	0	0.0	0 0	0 0	0.0 0 0
2022 Philadelphia 8-8	8 12 – 20 0. 5 (3.0)	0(0) 1 0 0	0	0.0	0 0	0 0	0.0 0 0
2023 Buffalo 7-0	7 5 – 12 1.0(3.0)	1() 1 0 0	0	0.0	0 0	0 0	0.0 0 0
Totals 186-170	476 340 - 816 26.5(-184.0)	57() 181 6 8	0	0 0.0	0 0	5 80	16.0 64 0
	,						
Playoffs							
2011 NY Giants 4-4	5 5 – 10 0.0(0)	0(0) 2 1 0	0	0.0	0 0	0 0	0.0 0 0
2015 Minnesota 1-1	2 1 - 3 0.0(0)	0(0) 0 0 0 2(3) 1 0 0	0	0.0	0 0	0 0	0.0 0 0
2017 Minnesota2-2	6 3 – 9 0.0(0)	2(3) 1 0 0	0	0.0	0 0	0 0	0.0 0 0
2019 Minnesota2-2	5 5 – 10 0.0(0)	0(0) 0 0 0	0	0.0	0 0	0 0	0.0 0 0
2022 Philadelphia3-3	0 1 - 1 0.0(0)	0(0) 0 0 0	0	0.0	0 0	1 0	0.0 0 0
2023 Buffalo 2-0	0 3 - 3 0.0(0)	0(0) 0 0 0	0	0.0	0 0	0 0	0.0 0 0
Totals14-12	18 18 – 36 0.0(0)	2(3) 3 1 0	0	0.0	0 0	1 0	0.0 0 0



PRO: The Dallas Cowboys signed Carl Lawson toward the end of training camp, adding a veteran pass rusher who has 119 tackles and 27.0 career sacks. Lawson burst onto the scene as a rookie after the Cincinnati Bengals selected him in the fourth round (116th overall) of the 2017 NFL Draft. While playing under then Bengals Defensive Coordinator Paul Guenther, Lawson led all NFL rookies with 8.5 sacks. After four total years at Cincinnati, Lawson signed a three-year contract with the N.Y. Jets as an unrestricted free agent, where injuries limited playing time in two of the three seasons he resided in New York. In every season in which Lawson has played at least eight games, he has recorded 5.0-or-more sacks, and he will add talent and experience to a young Cowboys edge group in 2024.

TRANSACTION SUMMARY:

Signed with Dallas

8/19/21: 3/17/21: Placed on Reserve/Injured with an Achilles' tendon injury. Signed a three-year contract with the N.Y. Jets through 2023.

11/5/18:

Placed on Reserve/Injured with a knee injury.

Drafted in the fourth round (116th overall) by Cincinnati.

2023 (N.Y. Jets): 5/7/17:

- After missing most of the preseason and training camp due to a back injury, played in six games and was inactive for the other 11 con-
- Tallied five tackles in his final season with the N.Y. Jets.

2022 (N.Y. Jets):

- Started all 17 games as part of a defense that finished fourth in total defense (311.1 yards-per-game) and part of a pass rush that produced a 30.6% pressure rate, seventh in the NFL.
- Finished second on the team with 51 quarterback pressures, along with 33 tackles, 7.0 sacks, a single-season career-high nine tackles for loss, one forced fumble and a fumble recovery.
- Recorded a sack in back-to-back games at Pittsburgh (10/2) and against Miami (10/9).
- Had a career-high seven quarterback hits against Miami (10/9).
- Notched a season-high four tackles, a sack and two tackles for loss at Seattle (1/1/23).

2021 (N.Y. Jets):

Missed the season after being placed on Reserve/Injured during training camp with an Achilles' injury.
 2020 (Cincinnati):

- Appeared in all 16 games, with 11 starts, and registered a career-best 36 tackles and two forced fumbles to go with 5.5 sacks and 32 quarterback hits, the second-most in the league.
- In the season-opener against the LA Chargers (9/13), finished with four tackles and a sack.
- Recorded his only multi-sack game of the season with 2.0 sacks, eight tackles and a forced fumble at Philadelphia (9/27). Against Pittsburgh (12/21), tallied two tackles, a sack and tied a season-high six quarterback hits.

2019 (Cincinnati):

- Played in 12 games with two starts and registered 23 tackles, 5.0 sacks and 22 quarterback hits. Appeared in the first two games of the season but missed Weeks 3-4 due to a hamstring injury.
- Made his first start of the season at Baltimore (10/13) where he accumulated three tackles and a sack.
- Tallied a season-high five tackles, a sack and two quarterback hits at Cleveland (12/8).
- Had 2.0 sacks with four quarterback hits against Cleveland (12/29) **2018 (Cincinnati):**

Limited to seven games before being placed on Reserve/Injured due to a torn ACL in Week 8. In those seven games, had six tackles, a sack and eight quarterback hits.

2017 (Cincinnati):

- Played in all 16 games and led all NFL rookies with 8.5 sacks (single-season career-high) and 21 quarterback hits.
- Became the first player drafted in the fourth round-or-later to lead all rookies in sacks since 2006 (Mark Anderson, Chicago).
- In his third career game, recorded a career-high 2.5 sacks, a season-high four tackles, three quarterback hits and two tackles for loss at Green Bay (9/24).
- Made his first career start in Week 4 at Cleveland (10/1).
- Notched his second career multi-sack game with 1.5 sacks against Cleveland (11/26).

COLLEGE:

- Played in 33 career games, with 20 starts, in four years at Auburn (2013-16), totaling 67 tackles, 24 tackles for loss and 14.0 sacks. Was a two-time team captain (2015 and 2016).
 As a junior in 2016, started all 13 games and notched 30 tackles, 13 tackles for loss and 9.0 sacks en route to first-team All-SEC honors.
- In 2015 had a sack, two tackles for loss and four tackles in the season opener against Louisville, but a hip injury caused him to miss the next six games and limited him the rest of the season.
- Redshirted in 2014 after missing the season with a torn ACL.
- As a true freshman, played in all 14 games for an Auburn team that won the SEC and played in the National Championship against Florida State. Finished his freshman campaign with 20 tackles, 4.0 sacks, seven tackles for loss and two forced fumbles.

PERSONAL:

- Attended Milton High School in Alpharetta, Ga., where he was considered one of the top high school prospects in the country.
- Recorded 78 tackles as a senior, including 44 tackles for loss and 27.0 sacks.
- Played in the 2013 Under Armour All-America Game.
- Also participated in wrestling and track at Milton High School.
- Majored in communications at Auburn.

L/	WSC	ON'S	S NF	L T	OTA	LS							
DEFENSE Sks-	Tkl/	QB				INT	ERCEP	TIONS	;		FU	MBLES	REC
Yds	Ls	~-	PBU	FF ^	No	Yds	Avg	Lg	TD	No	Yds	Avg	Lg
8.5(-57)	8(-43)	۷۱	0	0	0	0	0.0	0	0	0	0	0.0	0

				DEFENSE	_					INT	TERCEP	TIONS	5		FU	MBLES	REC		
Year Team GP-GS	ST	AT	TT	Sks- Yds	Tkl/ Ls	QB Prs	PBU	FF	No	Yds	Avg	Lq	TD	No	Yds	Avq	Lg	TD	
2017 Cincinnati16-1	10	6 –	16	8.5(-57)	8(-43)	21	0	0	0	0	0.0	Õ	0	0	0	0.0	0	0	
2018 Cincinnati7-0	4	2 -	6	1.Ò(-7)	0(0)	8	0	0	0	0	0.0	0	0	0	0	0.0	0	0	
2019 Cincinnati12-2	17	6 –	23	5.0(-36)	6(-40)	22	0	0	0	0	0.0	0	0	0	0	0.0	0	0	
2020 Cincinnati16-11	18	18 –	36	5.5(-31)	4(-19)	32	0	2	0	0	0.0	0	0	0	0	0.0	0	0	
2021 N.Y. Jets0-0		R	ESE	rve/injuŕei	D-Achillé	S				RESE	ERVE/IN	JUREI)		RESE	RVE/INJ	URED		
2022 N.Y. Jets17-17	18	15 –	33	7.0(-43)	9(-48)	24	0	1	0	0	0.0	0	0	1	0	0.0	0	0	
2023 N.Y. Jets6-0	2	3 –	5	0.0(0)	Ò(0)	0	0	0	0	0	0.0	0	0	0	0	0.0	0	0	
Totals74-31	69	50 - 1	19	27.0(-174)	27(-150)	107	0	3	0	0	0.0	0	0	1	0	0.0	0	0	



PRO: The Dallas Cowboys added cornerback Amani Oruwariye to fill out their practice squad with a veteran defender who can help at multiple positions in the secondary. Oruwariye was originally a fifth round (146th overall) draft pick by Detroit in the 2019 NFL Draft and played in 53 games with 36 starts across four seasons with the Lions, accumulating 171 tackles, nine interceptions, 24 pass breakups and four tackles for loss. He spent 2023 on the practice squad of the N.Y. Giants and Jacksonville, but did not appear in any games.

TRANSACTION SUMMARY:

8/27/24: 1/9/24: 10/10/23: 8/29/23: 3/23/23: Released by Jacksonville and signed to Dallas' practice squad (8/29).

Signed a Futures contract with Jacksonville.

Released by New York and signed with Jacksonville's practice squad (10/16).

Released and signed to the N.Y. Giants practice squad (8/30).

Signed a one-year deal with the N.Y. Giants.

Drafted in the fifth round (146th overall) by Detroit.

2023 (N.Y. Giants/Jacksonville): 4/27/19:

- Signed with the N.Y. Giants as an unrestricted free agent but was released after training camp and signed to the Giants practice squad.
- Released by the Giants midway through the year and signed to Jacksonville's practice squad.
- Did not see any game action for either the N.Y. Giants or Jacksonville.

2022 (Detroit):

- Appeared in 14 games with five starts, tallying 43 tackles, three breakups a tackle for loss and a fumble recovery.
- Started the season opener against Philadelphia (9/11), making four tackles and a pass breakup.

 Made nine tackles and a tackle for loss at Minnesota (9/25), then had five tackles in back-to-back weeks against Seattle (10/2) and at Dallas (10/23), adding a fumble recovery against the Cowboy
 - 2021 (Detroit):
- Started all 14 games played and produced a career-high six interceptions the third-most in the NFL and finished as one-of-three players to log at least 50 tackles, 10 pass defenses and six interceptions on the season.
 Totaled 57 tackles, two tackles for loss, six picks, 11 pass breakups and a fumble recovery.
 Recorded his first interception of the year against Baltimore (9/26), then added another the next week at Chicago (10/3).

- Made a season-best nine tackles with a tackle for loss at Minnesota (10/10).
- Picked off a pass against Cincinnati (10/17).
 Finished the year with interceptions in three of his last five games at Cleveland (11/21), against Chicago (11/25) and against Arizona (12/19) - before a thumb injury landed him on Reserve/Injured and ended his season prematurely.

2020 (Detroit): Started 15-of-16 games played and posted 53 tackles, seven pass breakups and one interception.

- Added pass breakups in three-consecutive games, logging two at Arizona (9/27), one against New Orleans (10/4) and two at Jacksonville (10/18).

- Made his lone interception of the season at Carolina (11/22) to go along with a season-high five tackles.
 2019 (Detroit):
 Finished his rookie year starting two-of-nine games played with 18 tackles, two interceptions, and three pass defenses as part of a defense that had the third-most passes defensed (42) by cornerbacks in the NFL.
- Made his NFL debut against Kansas City (9/29) but did not record any stats.

 Registered his first career interception at Washington (11/24) to go along with his first two pass breakups.
- Started his first career game against Chicago (11/28) and added six tackles and a takedown on special teams. Finished the year with four tackles and an interception against Green Bay (12/29).

 COLLEGE:

- Played 48 games with 13 starts at Penn State, totaling 106 tackles, two tackles for loss, 30 pass breakups and eight interceptions in his
- Started all 13 games as a senior in 2018 and earned first-team All-Big Ten honors, finishing with 51 tackles, two tackles for loss a forced fumble, 15 pass breakups and three interceptions.
 Played in 11 games in 2017 and added 28 tackles, 12 breakups and a career-best four interceptions.
 Saw time in 11 games in 2016 and tallied 22 tackles with two passes defensed and a pick-six interception.

- Played in all 13 games as a freshman in 2015, adding five tackles and a pass breakup.

PERSONAL:

- A three-year letterman at Gaither High School in Tampa, Fla., recorded 47 tackles, two tackles for loss, four interceptions and nine pass breakups as a senior to earn first-team all-district honors. Also blocked four kicks as a senior.
- As a junior, totaled 43 tackles, three interceptions and three blocked kicks to help Gaither win the 2012 Class 7-A District Championship.
- Earned his degree in telecommunications from Penn State.

				0	RUW	ARIY	E'S	NFL	TO	TALS								
				DEFEN						INT	ERCEP	TIONS	;		FU	MBLES	REC	
Year Team GP-GS	ST	AT	TT	Sks- Yds	Tkl/ Ls	QB Prs	PBU	FF	No	Yds	Avg	Lg	TD	No	Yds	Avg	Lg	TD
2019 Detroit 9-2	17	1-	18	0.0(0)	0(0)	0	3	0	2	0	0.0	0	0	0	0	0.0	0	0
2020 Detroit 16-15	45	8 –	53	0.0(0)	1(-6)	0	7	0	1	0	0.0	0	0	0	0	0.0	0	0
2021 Detroit 14-14	44	13 –	57	0.0(0)	2(-4)	0	11	0	6	73	12.2	50	0	1	0	0.0	0	0
2022 Detroit14-5	35	8 –	43	0.0(0)	1(-1)	0	3	0	0	0	0.0	0	0	1	0	0.0	0	0
2023 N.Y. Giants				PRAČŤIC	CE SQÚA	۸D				PR.	ACTICE	SQUA	.D		PRA	CTICE S	SQUAD	
Jacksonville				PRACTIC	CE SQUA	√ D				PR.	ACTICE	SQUA	.D		PRA	CTICE S	SQUAD	
Totals53-36	141	30 –	171	0.0(0)	4(-11)	0	24	0	9	73	8.1	50	0	2	0	0.0	0	0

ADDITIONAL STATISTICS

Special Teams Tackles - 2019 (1-0-1); 2022 (1-0-1). Totals: 2-0-2.



PRO: Toward the end of training camp, the Dallas Cowboys facilitated a trade with division rival New York Giants to land a veteran defensive tackle in Jordan Phillips. Phillips, a seasoned NFL vet, comes to Dallas having accumulated 120 games played with 62 starts. He has racked up 120 tackles, 24.0 sacks, one interception, 24 pass breakups, 51 quarterback pressures, 36 tackles for loss, three forced fumbles and two fumble recoveries. Phillips, a known run-stopper around the league, will add experience and depth to a relatively young group on the defensive interior.

TRANSACTION SUMMARY:

Traded to Dallas from the N.Y. Giants for draft pick compensation.

Signed a one-year contract with the New York Giants.

8/15/24 4/11/24: 12/21/23: Placed on Reserve/Injured with a wrist injury. 4/6/23: 3/16/22: 9/2/21: Signed a one-year contract with Buffalo.

Released by Arizona and signed with Buffalo (3/17)

Placed on Reserve/Injured with a back injury and activated (10/16).

Placed on Reserve/Injured with a hamstring injury.

Placed on Reserve/Injured with a hamstring injury and activated (12/12).

12/19/20: 11/19/20: 3/18/20: Signed a three-year contract with Arizona. 3/5/19: 10/2/18: 5/7/15: Signed a one-year contract with Buffalo.

Waived by Miami and claimed off waivers by Buffalo (10/3). Drafted in the second round (52nd overall) by Miami.

2023 (Buffalo):

- Played in 14 games with nine starts before he suffered a wrist injury in Week 15 against Dallas (12/17) and was placed on Reserve/ Injured for the remainder of the season.
- Finished his campaign with 15 tackles, 2.5 sacks, two tackles for loss and a career-best five pass breakups.
- Had a season-high three tackles and a sack at the N.Y. Jets (9/11) in the season opener on Monday Night Football.
- Tallied a sack and a tackle against Dallas (12/17).

2022 (Buffalo):

- Appeared in 12 games with one start for the Bills, tallying 20 tackles and 1.5 sacks.
- Inactive for Weeks 3-4 with a hamstring injury.
- Notched 1.5 sacks as part of a career-high tying four tackles at the LA Rams (9/8).
- Had a solo tackle in the postseason game against Cincinnati (1/22/23).

2021 (Arizona):

- Started off his final season with the Cardinals on Reserve/Injured with a back injury and missed the first five games.
- Played in nine games with eight starts and contributed 22 tackles, 3.0 sacks, three tackles for loss and two pass breakups.
- Posted a career-high five tackles, including a sack, against the LA Rams (12/12).
- Placed on Reserve/Injured with a hamstring injury and missed the final two regular season games and the playoffs. **2020 (Arizona):**

- Started all nine games he played, collecting 11 tackles, one tackle for loss, 2.0 sacks, two forced fumbles and a fumble recovery. Inactive with a hamstring injury at Buffalo (11/15) and placed on Reserve/Injured (hamstring) the next week. Played one game at the N.Y. Giants (12/13) before returning to Reserve/Injured on Dec. 19.
- Against Washington (9/20) strip-sacked Dwayne Haskins Jr. and added a tackle.
- Sacked Matthew Stafford for a 10-yard loss while adding two tackles against Detroit (9/27)
- Recorded two tackles, two quarterback hits, forced and recovered a fumble at Dalla's (10/19) just two days after his father's funeral. Marked the first time in his career that he had a forced fumble and recovery in the same game.

Jordan Phillips, cont.

2019 (Buffalo):

- Played in all 16 games with nine starts, posting career-high totals of 31 tackles, 9.5 sacks, 16 quarterback hits and 13 tackles for loss.
- Phillips' 9.5 sacks ranked second among defensive tackles, trailing only Aaron Donald (12.5).
- Notched a career-high 3.0 sacks at Tennessee (10/16) and recorded 2.0 sacks at Pittsburgh (12/15).
- Started the Bills playoff game at Houston (1/4/20), posting one quarterback pressure.

2018 (Miami/Buffalo):

- Appeared in four games where he logged three tackles, one sack, one pass defended and three quarterback pressures for Miami before being waived (10/2) then picked up by Buffalo (10/3)
- Saw action in 12 games for the Bills where he tallied 12 tackles, three passes defended and one fumble recovery.

 2017 (Miami):

- Appeared in 13 games, making 11 starts to accumulate 16 tackles, 2.0 sacks and three passes defended.
- Recorded two tackles, a sack and one pass defended against Denver (12/3).
- Notched one tackle and a sack against New England (12/11)

2016 (Miami):

- Played in all 16 games, making 11 starts, and tallied 23 tackles, a half sack, one interception, three pass breakups and one blocked PAŤ.
- Logged four tackles, a half sack, and forced a fumble at Seattle (9/11).
- Made one tackle, one pass defended, tallied his first career interception and returned it for 17 yards against the N.Y. Jets (11/6).
- Recorded one pass defended and blocked a PAT that was returned for a defensive two-point conversion against Arizona (12/11).

2015 (Miami):

- · Appeared in 15 games as a rookie, clocking four starts, and logged 19 tackles, 2.0 sacks and four passes defensed.
- Made his NFL debut at Washington (9/13), where he made one tackle and notched his first career sack.
- Tallied two tackles and two tipped passes against Dallas (11/22).
- Accumulated four tackles and tipped a pass that resulted in an interception by teammate Reshad Jones against Baltimore (12/6).

COLLEGE:

- Three-year letterman at Oklahoma, where he played in 28 games with 17 starts and totaled 57 tackles, 2.0 sacks, two passes defensed, and one fumble recovery.
- As a junior in his final season in 2014, started all 13 games and earned second-team All-Big 12 honors after totaling 38 tackles, 2.0 sacks, and one fumble recovery in 13 games.
- In his sophomore season, started four games and collected seven tackles, 1.5 sacks, and one pass defensed before a back injury ended his season.
- Redshirted as a true freshman in 2011.

PERSONAL:

- Earned All-American honors in football and all-state recognition in basketball and baseball at Circle High School in Towanda, Kansas.
- As a senior in 2010, earned all-state honors with 68 tackles, 8.5 sacks, one interception, and two fumble recoveries while also adding 17 receptions for 40 yards and four touchdowns, blocked two kicks, and had a 36.9-yard gross punting average.
- Picked up photography after his son, Malik, was born.
- Majored in criminology at Oklahoma.

				PHILL	_IPS	' NF	L TC	ATC	LS								
			DEFEN						INT	TERCEP	TIONS			FU	MBLES	REC	
V T 00.00			Sks-		QB	DD		١	V.1			TD		V I			TD
Year Team GP-GS		AT TT	Yds			PBU	FF	No	Yds	Avg	Lg	TD	No	Yds	Avg	Lg	TD
2015 Miami15-4	14	5 – 19	2.0(-14)	2(-14)	5	1	0	0	0	0.0	0	0	0	0	0.0	0	0
2016 Miami16-11	13	10 – 23	0.5(0)	5(-11)	3	5	0	1	17	17.0	17	0	0	0	0.0	0	0
2017 Miami13-11	10	6 – 16	2.0(-22)	4-(27)	6	3	0	0	0	0.0	0	0	0	0	0.0	0	0
2018 Miami4-0	3	2 – 5	1.0(-5)	1(-5)	3	5	0	0	0	0.0	0	0	0	0	0.0	0	0
Buffalo12-0	12	7 – 19	0.0(0)	2(-5)	0	5	0	0	0	0.0	0	0	1	0	0.0	0	0
2019 Buffalo16-9	25	6 - 31	9.5(-71)	13(-72)	16	Ž	Ĭ.	Ō	Ō	0.0	Ô	Ô	0	Ō	0.0	Ö	0
2020 Arizona9-9	10	1 - 11	2.0(-13)	1(-10)	3	1	2	Õ	Õ	0.0	Õ	Õ	l ĭ	Õ	0.0	Õ	Õ
2021 Arizona9-8	14	8 - 22	3.0(-20)	3(-20)	ž	i	0	Ŏ	Õ	0.0	Õ	ñ	ń	Õ	0.0	Ŏ	Õ
2022 Buffalo12-1	9	11 - 20	1.5(-15)	3(-13)	6	i	ñ	l ő	ñ	0.0	ñ	ñ	ľň	ñ	0.0	Ô	Ô
2023 Buffalo14-9	10	5 - 15	2.5(-24)	2(-21)	5	١	0	0	0	0.0	0	0	١	0	0.0	0	0
				. ,			0	0				0	0	- 0			0
Totals120-62	120	61 – 181	24.0(-183)	36(-198)	51	17	3	1	17	17.0	17	0	2	0	0.0	0	0
Playoffs																	
2016 Miami1-1	2	1 _ 3	0.0(0)	2(-4)	Λ	0	0	0	Λ	0.0	Λ	0	n	Ο	0.0	0	0
2019 Buffalo1-1	l n	0 _ 0	0.0(0)	0(0)	1	ñ	Ô	Õ	ñ	0.0	ñ	ñ	ľň	ñ	0.0	ñ	Õ
2021 Arizona0-0	"	DEGI	ERVE/INJUR	ED Hame	trina	U	U	0	DECE	RVE/INJI	IDEU	U	"	0	SERVE/		-n
	1				ullig	0	0	_	NESE!			0	_	\ \ \ \ \		IINJUKE	_D
2022 Buffalo1-0	'	0 - 1	0.0(0)	0(0)	- U	U	U	0	DECE	0.0	IDED	U	U	U	0.0	IN II IDE	-D 0
2023 Buffalo0-0		KE	SERVE/INJU	JKFD-WI	St				KESE	RVE/INJI	JKED			KE	SERVE/	INJUKE	ט
Totals3-2	3	1 – 4	0.0(0)	2(-4)	1	0	0	0	0	0.0	0	0	0	0	0.0	0	0



PRO: Midway through training camp in 2024, the Dallas Cowboys signed seasoned NFL veteran Nick Vigil to a one-year deal. Vigil, a former 2016 third round pick by Cincinnati, hails to Dallas from Minnesota. He boasts 253 career tackles, 5.0 sacks, three interceptions, 17 pass breakups, 10 pressures, two forced fumbles and five fumble recoveries across 97 games, clocking 53 starts. Last season with Minnesota, Vigil spent time on both the Vikings practice squad and active roster where he appeared in eight games. Vigil provides seasoned experience to a young linebacker room.

TRANSACTION SUMMARY:

8/7/24: Signed with Dallas.
12/29/23: Signed to Minnesota's practice squad (12/29).
8/31/23: Signed to Minnesota's practice squad and wait Signed a one-year deal with the N.Y. Jets and Signed to Minnesota's practice squad and waived (12/23) Signed a one-year deal with the N.Y. Jets and released (8/28).

Placed on Reserve/Injured with a hamstring injury.

10/8/22: 3/22/22: Signed a one-year contract with Arizona. 4/6/21: Signed a one-year contract with Minnesota. 3/24/20: Signed a one-year contract with the LA Chargo.
12/22/17: Placed on Reserve/Injured with a back injury.
5/10/16: Drafted in the third round (87th overall) by Cincinnati.
2023 (N.Y. Jets/Minnesota):

- Signed with the N.Y. Jets midway through training camp, but was released at the roster cutdown date (8/28).
- Signed with Minnesota's practice squad and played in eight games, contributing two special teams tackles.
- Made his season debut at Green Bay (10/29) after being elevated from the practice squad and recorded his first stat of the year with an assisted tackle on special teams.

2022 (Arizona):

· Appeared in four games with two starts, posting 13 tackles, one pass breakup and one tackle for loss before going on Reserved/Injured with a hamstring injury.

2021 (Minnesota):

- · Appeared in 16 games with 12 starts to accumulate 83 tackles, a sack, three quarterback pressures and one pick-six.
- Intercepted Kyler Murray for his first career touchdown at Arizona (9/19).
- Played every defensive snap and recorded 15 tackles, the second-most of his career, at Detroit (12/5).
 2020 (LA Chargers):

- Appeared in 15 games, including two starts, to record 42 tackles, 2.0 sacks, one pass breakup, one forced fumble and two fumble
- Had a career-high 2.0 sacks at Las Vegas (12/17) and again against Denver (12/27)
- Notched a season-best nine tackles in a pair of games against New England (12/6) and at Las Vegas (12/17).
- Recorded a fumble recovery at Miami (11/15) and returned it for 44 yards, his second fumble recovery of the season and fourth over the past two seasons.

2019 (Cincinnati):

- · Started all 16 games, finishing with 111 tackles, a half-sack, three tackles for loss, one interception, five pass breakups, one forced fumble and two fumble recoveries.
- Kicked off a three-game stretch with 10-plus tackles, totaling 11 stops at Pittsburgh (9/30), and finished with 13 tackles each against Arizona (10/6) and at Baltimore (10/13).
- Returned an interception for 34 yards a posted four tackles and two passes defended at Cleveland (12/8).

2018 (Cincinnati):

- Played in 11 games with 10 starts at linebacker where he finished third on the team with 84 tackles while also logging three pass breakups and a fumble recovery.
- Recorded three games with 11-or-more tackles, at Indianapolis (11; 9/9), at Carolina (12; 9/23) and at Pittsburgh (17; 12/30).
- His 17 tackles at Pittsburgh were the most by a Bengal since Vontaze Burfict's 18 in 2013.

2017 (Cincinnati)):

- Started 11 games and recorded 77 tackles, a sack, five passes breakups and one interception.
- Notched first career interception against Baltimore (9/10).
- Had a season-high 11 tackles at Cleveland, including a sack (10/1).
- Placed on Reserve/Injured (12/22) due to a back injury.

2016 (Cincinnati):

- Appeared in 16 games as a rookie where he logged 14 tackles on defense and seven on special teams.
- Finished third on the team in special teams snaps with 306
- Tallied his first two tackles on defense against Buffalo (11/20).
- Clocked a season-high 37 defensive snaps and six tackles against Baltimore (1/1/17). **COLLEGE:**

- Started 30 of his 40 career games at Utah State where he totaled 324 tackles and 15.5 sacks.
- Used as a situational running back in his final two seasons where he accumulated 169 yards on 47 carries (3.6) and four touchdowns.
- Helped the Aggies to the Mountain West Conference title in 2013 while also taking victories in the Poinsettia Bowl (2013) and New Mexico Bowl (2014).
- Earned First-Team All-MWC honors his sophomore and junior seasons

PERSONAL:

Earned three letters in football at Fremont High School in Plain City, Utah, and was a standout at running back and strong safety during his varsity tenure.

Nick Vigil, cont.

					VIG	IL'S	NFL	. TO	TAL	S								
				DEFEN Sks-	ISE Tkl/	QB				IN	TERCEF	PTIONS	6		FU	MBLES	REC	
Year Team GP-GS	ST	ΑT	TT	Yds	Ls	Prs	PBU	FF	No	Yds	Avg	Lg	TD	No	Yds	Avg	Lg	TD
2016 Cincinnati16-0	11	3 –	14	0.0(0)	0(0)	0	1	0	0	0	0.0	0	0	0	0	0.0	0	0
2017 Cincinnati 11-11	43	34 –	77	1.0(-7)	3(-12)	2	5	0	1	0	0.0	0	0	0	0	0.0	0	0
2018 Cincinnati11-10	62	22 -	84	0.0(0)	Š(-6)	1	3	0	0	0	0.0	0	0	1	0	0.0	0	0
2019 Cincinnati16-16	60	51 –	111	1.0(0)	2(-6)	4	5	1	1	34	34.0	34	0	2	13	13.0	13	0
2020 LA Chargers15-2	26	16 –	42	2.0(-3)	2(-7)	0	1	1	0	0	0.0	0	0	2	0	0.0	0	0
2021 Minnesota16-12	44	39 –	83	1.0(-12)	3(-7)	3	1	0	1	38	38.0	38t	1	0	0	0.0	0	0
2022 Arizona4-2	7	6 –	13	0.0(0)	1(-6)	0	1	0	0	0	0.0	0	0	0	0	0.0	0	0
2023 Minnesota8-0	0	0 -	0	0.0(0)	0(0)	0	0	0	0	0	0.0	0	0	0	0	0.0	0	0
Totals 97-53	253	171 _	424	5 0(-22)	16(-56)	10	17	2	3	72	2/1 0	38t	1	5	13	2.6	13	<u> </u>





ONE COWBOYS WAY * FRISCO, TEXAS 75034 * P:972.497.4959 * WWW.DALLASCOWBOYS.COM

2024 PLAYER BIO UPDATES

5 Bryan Anger, P

Games/Starts: 2024-2/0

								<u> </u>	
			P	unting					
No	Yds	Avq	TB	In20	Lg	Blk	Ret	RetYds	Net
Last Game 1	53	53.0	0	1	53	0	0	0	0.0
2024 7	347	49.6	0	1	59	0	5	72	39.3
Career 835	39,136	46.9	61	301	83	5	384	3,184	41.3
Career	Solo A	sst – –	Spec To	-	ns F	FR	ВР	BFG	ВХР

at Cleveland (9/8) Had six punts for a gross average of 49.0 and net average of 37.0.

vs. New Orleans (9/15) Punted once for 53 yards.

<u>17 Brandon Aubrey, K</u>

Career-19/0 Games/Starts: 2024-2/0

	Scoring							Kickoffs					
PAT Last Game1-1 20244-4 Career53-56	FG 4-4 8-8 44-46	Lng 52 57 60	Pts 13 28 185	No 5 13 122	TB 5 9 108	TB% 100% 69.2% 88.5%	Opp Ret 0 4 12	Avg. Ret 0.0 24.3 24.6					
Field Goals 10-19 Last Game 0-0 2024 0-0 Totals 0-0	20-29 0-0 0-0 9-9		3 0-39 1-1 1-1 4-16	40-49 2-2 4-4 8-8	1	0+ -1 -3 -13 4	Total 4-4 8-8 14-46	Pct 100.0 100.0 95.7					

at Cleveland (9/8) Opened the season as perfect, nailing four field goals (57, 40, 50, 46). Improved his career record to 12-of-12 for field goals from 50 yards-or-more. His 57-yard field goal was the longest

made field goal in a Cowboys season opener.

vs. New Orleans (9/15) Made four field goals (52, 38, 48, 40). His eight field goals in 2024 are tied for the most through two games in franchise history (Richie Cunningham, 1997). Has made 13 straight field goals of 50-or-more yards, the most in NFL history to open a career.

66 T.J. Bass, G

Games/Starts: 2024-2/0 Career-19/2

- at Cleveland (9/8) Served as a reserve for the offensive line and pre-dominately played special teams.
- vs. New Orleans (9/15) Saw action in a reserve role on the offensive line and played special teams.

56 Cooper Beebe, C Games/Starts: 2024-2/2 Career-2

Career-2/2

- at Cleveland (9/8) Made his NFL debut at center and blocked for an offense that tallied 265 net yards and 102 yards on the ground. Beebe, combined with Guyton, became the second rookie offensive lineman duo that the Cowboys have started in the season opener.
- vs. New Orleans (9/15) Started at center and blocked for an offense that registered 353 net yards with 68 on the ground.

	Games/Starts: 2024-2/0 Career-24/8 Tackles Sks/ Tkl/ QB Solo Asst - Tot Yds Loss Prs PBU										
act Come			Tot				PBU	FF-FR			
2024 2areer		41 –	104		3(-9)	1	4	2-0			

Special Teams

RFG

RXP

Solo Δsst -Tot Last Game..... 2 2024..... **Career**2 0

at Cleveland (9/8) Saw action primarily on special teams, making two special teams tackles, but also served in reserve role at safety.

vs. New Orleans (9/15) Predominately played on special teams but saw limited action as a reserve safety.

26 DaRon Bland, CB

	Gam	es/Sta	rts: 20	24-0/	ν U	Caree	r-34/2	.చ	
Last Game 2024		Tackles Asst -	- Tot RESEF	Yo	ks/ ds Jured	TkI/ Loss -Foot	QB Prs	PBU	FF-FR
Career		35 -	- 128			4(-7)	4	22	
Career	No. 14	Inte Yds. 228	rception Avg. 16.3		TD 5	No.		Recoverie Avg.	
Career	So		Sp st –	pecial 1 Tot 2	Teams FF	FR	ВР	BFG	ВХР

 Suffered a stress fracture in his left foot at the conclusion of traning camp. Underwent surgery later in the summer and placed on Reserve/ Injured (Designated to Return).

25 Andrew Booth, CB

Games/Starts: 2024-0/0 Career-23/2

So Last Game	lo 	ackle Asst		Tot	Sks/ Yds INACTIVE	Tkl/ Loss	QB Prs	PBU	FF-FR
20241		1	-	19	0.0(0)	0(0)	0	1	0-0
Caracr	Solo	ı	\sst		pecial Teams Tot FF	FR	ВР	BFG	ВХР

at Cleveland (9/8) and vs. New Orleans (9/15) Inactive.

83 Jalen Brooks, WR

Games/Starts: 2024-2/0 Career-9/0

	Receiving									
	Rec.	Yds.	Avg.	Lg	TD					
Last Game	1	10	10.Ŏ	1Ŏ	0					
2024	2	28	14.0	18	0					
Career	8	92	11.5	24	0					

Special Teams											
	Solo	Asst -	Tot	FF	FR	BP	BFG	BXP			
Last Game											
2024	2	0 -	2								
Career	2	0 -	2								

at Cleveland (9/8) Saw action primarily on special teams but served as a reserve wide receiver. Caught one pass for 18 yards in the second quarter and made two special teams tackles.

vs. New Orleans (9/15) Served as a reserve wide receiver where he tallied one early for 10 years and several services to the second several services.

tallied one catch for 10 yards and played special teams.

21 Caelen Carson, CB

Games/Starts: 2024-2/2 Career-2/2

Solo	Tackles Asst -	Tot	Sks/ Yds	Tkl/ Loss	QB Prs	PBU	FF-FR
Last Game4	0 -	4					
2024 8	0 -	8				2	

at Cleveland (9/8) Made his NFL debut and first career start at corner, tallying four tackles and two passes defended.

vs. New Orleans (9/15) Started his second career game at corner where he posted four tackles.

33 Damone Clark, LB

Games/Starts: 2024-2/1 Career-28/23

Solo Last Game5 20247	Tackles Asst - 2 - 4 -	Tot 7	Sks/ Yds	Tkl/ Loss	QB Prs	PBU	FF-FR
Career 110	66 –			5(-16)	9	2	2-1
S	olo Asst		ecial Teams Tot FF	FR	ВР	BFG	ВХР

at Cleveland (9/8) Saw action primarily as a reserve linebacker, where he made four tackles and also contributed on special teams.

vs. New Orleans (9/15) Made his first start of the season at linebacker where he notched seven tackles.

3 Brandin Cooks, WR

Games/Starts: 2024-2/2 Career-150/137

	Receiving						Rushing				
	Rec.	Yds.	Avg.	Lg	TD	Att.	Yds.	Avg.	Lg	TD	
Last Game	2	19	9.5	11	0	1	-3	-3.0	-3	0	
2024	6	59	9.8	21t	1	2	2	1.0	5	0	
Career 6	690	9,332	13.5	98t	58	57	346	6.1	28	2	
		Kickoff	Return	19							

Yds.

49

Career13

at Cleveland (9/8) Started at wide receiver where he caught four passes for 40 yards and a touchdown. Has caught a touchdown in four consecutive games dating back to Week 16 of last season at Miami

15

3.8

Lg TD 15 0

0

Yds.

12

Avg. 12.0

TD

0

(12/24/23), the longest touchdown streak of his career. vs. New Orleans (9/15) Played his 150th career game at wide receiver where he registered two catches for 19 yards.

7 Trevon Diggs, CB

Games/Starts: 2024-2/2 Career-49/48

Solo Last Game4	Tackles Asst –	Tot 5	Sk: Yd:		Tkl/ Loss	QB Prs	PBU	FI	F-FR
2024 8 Career 154	2 – 28 –	10	1.0	0(0)	1(-1)		2 52		2-1
No. Last Game	Inter Yds.	ceptior Avg.	ns Lg	TD	No.	umble F Yds.	Recover Avg.		TD
2024 1	1	1	1						

59t 2 17 17.0 17

204 10.7

at Cleveland (9/8) Started at cornerback in his first game back from injury where he posted five tackles, one interception and two passes defended. Tallied his 19th career interception which is the second-most by a Cowboys player through the first 48 games of his career, trailing only Everson Walls (25). Diggs currently leads the NFL with 16 interceptions since 2021, despite not playing the final 14 games of the 2023 season due to injury. vs. New Orleans (9/15) Made his second start of the season at corner

where tallied five tackles.

23 Rico Dowdle, RB

Games/Starts: 2024-2/1 Career-38/1

Rushing						Receiving				
Yds.	Avg.	Lq	TD	Rec.	Yds.	Avg.	Lq	TD		
30	4.3	7	0	4	29	7.3	9	0		
56	3.7	10	0	5	35	7.0	9	0		
441	4.0	21	2	22	179	8.1	32	2		
	Yds. 30 56	30 4.3 56 3.7	Yds. Avg. Lg 30 4.3 7 56 3.7 10	Yds. Avg. Lg TD 30 4.3 7 0 56 3.7 10 0	Yds. Avg. Lg TD Rec. 30 4.3 7 0 4 56 3.7 10 0 5	Yds. Avg. Lg TD Rec. Yds. 30 4.3 7 0 4 29 56 3.7 10 0 5 35	Yds. Avg. Lg TD Rec. Yds. Avg. 30 4.3 7 0 4 29 7.3 56 3.7 10 0 5 35 7.0	Yds. Avg. Lg TD Rec. Yds. Avg. Lg 30 4.3 7 0 4 29 7.3 9 56 3.7 10 0 5 35 7.0 9		

Kickoff Returns No. Yds. Avg. Lg 23.8 Career 10 238

Career.....19

Special Teams										
Solo	Asst -	Tot	FF	FR	BP	BFG	BXP			
Career 4	1 –	5								

at Cleveland (9/8) In a reserve role, registered eight carries for 26 yards and caught one pass for six yards.

vs. New Orleans (9/15) Started his first career game at running back where he led the team in rushing yards with seven carries for 30 yards while also tallying four catches for 29 yards.

15 Ezekiel Elliott, RB

Games/Starts: 2024-2/1 Career-122/108

	Rushing							Receiving				
Att.	Yds.	Avg.	Lg	TD	Rec.	Yds.	Avg.	Lg	TD			
Last Game 6	16	2.7	7	0	2	16	8.0	15	0			
2024 16	56	3.5	9	1	4	25	6.3	15	0			
Career 2,081	8,960	4.3	60t	72	360	2,674	7.4	83t	14			

at Cleveland (9/8) Started his first game back in a Cowboys uniform where he recorded 10 carries for 40 yards and a touchdown while also catching two passes for nine yards. Elliott's three-yard touchdown rush was his first as a Cowboy since 2022 at Tennessee (12/29). Tallied his 69th career touchdown as a Cowboy, third in franchise history behind Tony Dorsett (72) and Emmitt Smith (153).

vs. New Orleans (9/15) Carried the ball six times for 16 yards while also picking up two receptions for 16 yards.

85 Princeton Fant, TE

Games/Starts: 2024-1/0 Career-3/0

	Re	ceiving		
Rec.	Yds.	Avg.	Lg	TD
Last Game 2024			•	
Career0	0	0.0	0	0

vs. New Orleans (9/15) Elevated from the practice squad and saw action on special teams

87 Jake Ferguson, TE Games/Starts: 2024-1/1 Career-34/

Career-34/25

Receiving Rec. Yds. TD Ava. 935 **Career**.....90 10.4

Special Teams Tot **BXP** Asst -0 Career1

at Cleveland (9/8) Started at tight end, catching three passes for 15 yards before leaving the game with a knee injury. vs. New Orleans (9/15) Inactive/Injured-Knee.

80 Ryan Flournoy, WR

Games/Starts: 2024-0/0

Career-0/0

	Receiving						hing		
Rec Last Game		Avg.		TD IACTIVE	Att.	Yds.	Avg.	Lg	TD

at Cleveland (9/8) and vs. New Orleans (9/15) Inactive.

99 Chauncey Golston, DE

Games/Starts: 2024-2/0

Career-49/3

Sol	lo As	kles st –	Tot 3	Sks/ Yds 1.0(-1)	Tkl/ Loss	QB Prs	PBU	FF-FR
2024) :	2 – 0 –	2 84	4.5(-22)	3(-7)	3 30	2	1-1
Last Game	Solo	Asst		ecial Teams Tot FF	FR	ВР	BFG	ВХР
2024		2	_	Д				1 2

at Cleveland (9/8) Saw action in a reserve role on defense where he notched two tackles and three quarterback pressures while also con-

tributing on special teams.

vs. New Orleans (9/15) Served as a reserve defensive end and registered three tackles and one sack. Tallied his second career blocked extra point in the third quarter and was also the last Cowboy to block an extra point in 2021 at Washington (12/12).

29 C.J. Goodwin, CB

Games/Starts: 2024-2/0 Career-104/1

	Sol	o Asst		pecial Tot	Teams FF	FR	ВР	BFG	ВХР			
Last Game 2024												
Career		3 14	-	57	1							
	,	Tackles -		ç	Sks/	Tkl/	QB					
Career	Solo	Asst – 4 –	Tot 15	Υ	/ds	Loss	Prs 2	PBU 2	FF-FR			
Punt Returns												
	No.		/g.		Lg TD							
Career	0	73 -		0	73 0							

at Cleveland (9/8) Contributed in a reserve role on defense and primarily contributed on special teams.

vs. New Orleans (9/15) Played on special teams.

60 Tyler Guyton, T Games/Starts: 2024-2/2 Career

at Cleveland (9/8) Made his NFL debut at left tackle and blocked for an offense that tallied 265 net yards and 102 yards on the ground. Combined with Beebe to become the second rookie offensive lineman duo that the Cowboys have started in the season opener.

vs. New Orleans (9/15) Started at left tackle and blocked for an offense that registered 353 net yards with 68 on the ground.

67 Brock Hoffman, C

Games/Starts: 2024-2/0

Career-22/2

at Cleveland (9/8) Primarily contributed on special teams and saw limited action on offense late in the fourth quarter.

vs. New Orleans (9/15) Played on special teams.

28 Malik Hooker, S

Games/Starts: 2024-2/2 Career-85/61

Solo	Tackle Asst		ot	Sks/ Yds	Tki/ Loss	QB Prs	PBU	FF	-FR
Last Game1	1	_	2						
2024 3	4	_	7						
Career196	102	- 29	18	0.0(0)	7(-91)	1	19	12	2-1
	In	tercepti			Fumble	Recove	ries		
No.	Yds.	Avg.	Lg	TD	No.	Yds.	Avg.	Lg	TD
Career 12	175	14.6	32	0	4	41	10.3	38t	1
		ial Tear	ns To						

0 -

at Cleveland (9/8) Posted five tackles in his 60th career start at safety. vs. New Orleans (9/15) Played his 85th career game at safety where made two tackles.

57 Buddy Johnson, LB

Games/Starts: 2024-0/0 Career-6/0

Solo Last Game	Tackles Asst –	Tot '	Sks/ Yds Ctive	Tkl/ Loss	QB Prs	PBU	FF-FR
2024 2	0 -	2					
Sol Career	o Asst	Teams - Tot - 1	FF	FR	ВР	BFG	ВХР

at Cleveland (9/8) and vs. New Orleans (9/15) Inactive.

93 Linval Joseph, DT

Games/Starts: 2024-2/0 Career-188/170

Solo Last Game1 20241 Career477	Tackles Asst – 1 – 2 – 342 –	Tot 2 3 819	Sks/ Yds 26.5(-184.0)	Tkl/ Loss 57()	QB Prs	PBU	FF-FR 8-5
No. Career		eption vg. L	s .g TD	No. 5	Fumble Yds. 80	Recove Avg. 16.0	ries Lg TD 64 0

at Cleveland (9/8) Saw action in a reserve role on defense tallying one

vs. New Orleans (9/15) Served in a reserve role for the defensive line where he made two tackles.

50 Eric Kendricks, LB

Games/Starts: 2024-2/2 Career-139/129

Solo	Tackle Asst	-	Tot	Sks/ Yds	Tkl/ Loss	QB Prs	PBU	FF-FR
Last Game3	5	_	8					
2024 7	9	_	16	2.0(-8.0)		2	1	
Career 665	387	- 1	,052	20.5(-139)	47(-97)	38	58	5-6

		Int	tercepti	ons			Fumble	Fumble Recoveries				
No	0.	Yds.	Avg.	Lg	TD	No.	Yds.	Avg.	Lg	TD		
Last Game			•	_				_	-			
2024	1	8	8.0	8	0							

at Cleveland (9/8) Made his debut in a Cowboys uniform where he started at linebacker. Recorded eight tackles, 2.0 sacks, an interception, two quarterback pressures and one pass defended. Became the third player in franchise history to tally an interception and 2.0 sacks in the same game (Jim Jeffcoat; against NYG, 12/15/1985 and Tommy Haynes; @NYJ, 10/4/87). Kendrick's 2.0 sacks tied for the second-most in his career.

vs. New Orleans (9/15) Started at linebacker where he led the team with eight tackles.

94 Marshawn Kneeland, DE

Games/Starts: 2024-2/0 Career-2/0

Solo	Tackles Asst –	Tot	Sks/ Yds	Tkl/ Loss	QB Prs	PBU	FF-FR
Last Game0	1 –	1					
2024 2	3 -	5			4	1	

at Cleveland (9/8) Made his NFL debut on defense while recording four tackles, four quarterback pressures and one pass defended.
vs. New Orleans (9/15) Played in a reserve role on the defensive line

vs. New Orleans (9/15) Played in a reserve role on the defensive line where he registered one tackle and saw some action on special teams.

88 CeeDee Lamb, WR

Games/Starts: 2024-2/2 Car

Career-68/63

Re	eceiving				Rus	hing		
Yds.	Avg.	Lg	TD	Att.	Yds.	Avg.	Lg	TD
90	22.5	65t	1			•	_	
151	16.8	65t	1	3	25	8.3	12	0
5,296	13.1	92t	33	46	343	7.5	33	3
	Yds. 90 151	Yds. Avg. 90 22.5 151 16.8	90 22.5 65t 151 16.8 65t	Yds. Avg. Lg TD 90 22.5 65t 1	Yds. Avg. Lg TD Att. 90 22.5 65t 1 151 16.8 65t 1 3	Yds. Avg. Lg TD Att. Yds. 90 22.5 65t 1 151 16.8 65t 1 3 25	Yds. Avg. Lg TD Att. Yds. Avg. 90 22.5 65t 1 151 16.8 65t 1 3 25 8.3	Yds. Avg. Lg TD Att. Yds. Avg. Lg 90 22.5 65t 1 151 16.8 65t 1 3 25 8.3 12

		Pu	nt Retu	rns				Kickof	Return	IS	
	No.	Yds.	Avg.	FC	Lg	TD	No.	Yds.	Avg.	Lg	TD
Career	.38	311	8.2	18	27	0	1	47	47.0	47t	1

at Cleveland (9/8) Started at wide receiver, catching five passes for 61 yards and picked up 25 more yards on the ground across three carries. His 25 rushing yards marked the third-most rushing yards in his career.

vs. New Orleans (9/15) Led all Cowboys receivers with four catches for 90 yards and a touchdown. With 90 receiving yards, Lamb (5,296) passed Frank Clarke (5,214) for seventh on the Cowboys all-time receiving yards list.

15 Trey Lance, QB

Games/Starts: 2024-0/0 Career-8/4

 Att
 Com
 Yds
 Pct
 Yds/Att
 TD
 Int
 Lng
 Sk/Yds
 Rtng

 Career
102
 56
 797
 54.9
 7.8
 5
 3
 76t
 6/24
 84.5

Rushing Receiving
Att. Yds. Avg. Lg TD Rec. Yds. Avg. Lg TD
Career 54 235 44 15 1

at Cleveland (9/8) and vs. New Orleans (9/15) Inactive/third quarterback.

90 DeMarcus Lawrence, DE

Games/Starts: 2024-2/2 Career-139/121

Solo	Tackle Asst		Tot	Sks/ Yds	Tkl/ Loss	QB Prs	PBU	FF-FR
Last Game0	3	_	3			2		
2024 2	4	_	6	2.0(-15)	1(-2)	7	0	1-0
Career 238	161	-	399	60.5(-478)	61(-147)	329	22	21-8

at Cleveland (9/8) Started his 120th game at defensive end where he registered three tackles, 2.0 sacks, one tackle for loss, five quarter-back pressures and a forced fumble. With his sack in the third quarter, Lawrence (59.5) passed Tony Tolbert (59.0) for 11th all-time on the Cowbovs sack list.

vs. New Orleans (9/15) Started at defensive end where he tallied three tackles and two quarterback pressures.

2 Jourdan Lewis, CB

Games/Starts: 2024-2/1 Career-101/52

Solo	Tackles Asst –	Tot	Sks/ Yds	Tkl/ Loss	QB Prs	PBU	FF-FR
Last Game2 20243 Career255	0 -	2	8.5(-46)		3	1	4-8

at Cleveland (9/8) Started his 100th career game at corner where he tallied six tackles.

vs. New Orleans (9/15) Made two tackles and notched a pass breakup.

35 Marist Liufau, LB

Games/Starts: 2024-2/1 Career-2/1

Last Game 2024		Tacki Ass 2 2	t – –	Tot 4 5		ks/ ds	TkI/ Loss	QB Prs	PBU	FF-FR
Last Game	So		Asst		ecial Tot	Teams FF	FR	ВР	BFG	ВХР

at Cleveland (9/8) Made his NFL debut as a reserve linebacker where he notched one tackle and a quarterback pressure. Was also a contributor on special teams where he recorded one tackle.

vs. New Orleans (9/15) Started his first career NFL game and registered four tackles and saw action on special teams

40 Hunter Luepke, RB

Games/Starts: 2024-2/0

Career-19/0

	R	ushing			Receiving					
Att.	Yds.	Avg.	Lq	TD	Rec.	Yds.	Avg.	Lq	TD	
2024 6		3.2	9	1	2 5	18 36	9.0 7.2	12 12	0	

 Kickoff Returns

 No.
 Yds.
 Avg.
 Lg
 TD

 Career
 2
 15
 7.5
 15
 0

Special Teams													
So	olo	Asst	_	Tot	FF	FR	BP	BFG	BXP				
Last Game													
2024	.0	1	_	1									
Career	.3	2	_	5									

at Cleveland (9/8) Was a contributor on offense, catching two passes for 18 yards and played special teams where he registered one tackle. vs. New Orleans (9/15) Saw action in a reserve role on offense and

contributed on special teams.

70 Zack Martin, G

Games/Starts: 2024-2/2 Ca

Career-154/154

at Cleveland (9/8) Started the season opener at right guard and blocked for an offense that tallied 265 net yards and 102 yards on the ground.

vs. New Orleans (9/15) Blocked for an offense that registered 353 net yards with 68 on the ground.

24 Israel Mukuamu, S

Games/Starts: 2024-2/0

areer-35/

	Gan	Care	51-33/	.								
Last Game	Solo	Tackles Asst –	Tot		ks/ ds	Tkl/ Loss	QB Prs	PBU	FF-FR			
2024 Career		4 -	21				1	2	0-1			
Interceptions Fumble Recoveries No. Yds. Avg. Lg TD No. Yds. Avg. Lg TD												
Career	No. 1	0	0.0	0	TD	No. 1	-3	Avg. -3.0	Lg TD -3 0			
			Sp	ecial 1	Teams							
Career	Sc		-	Tot 3	FF	FR	BP	BFG	BXP			

at Cleveland (9/8) Saw action in the season opener and served as a reserve safety while contributing on special teams.

vs. New Orleans (9/15) Played in his 35th career game where he predominately played special teams and saw limited action at safety.

97 Osa Odighizuwa, DT

Games/Starts: 2024-2/2 Ca

Career-52/48

Solo	Tackle Asst		Tot	Sks/ Yds	Tkl/ Loss	QB Prs	PBU	FF-FR
Last Game1	1	_	2		1(-2)	1	1	
2024 1	3	_	5		1(-2)	4	1	
Career 70	62	-	132	9.0(-65)	16(-46)	67	1	1-0

at Cleveland (9/8) Started at defensive tackle where he registered three tackles and three quarterback pressures. Earned his 130th career tackle.

vs. New Orleans (9/15) Made a start at defensive tackle and recorded two tackles, one tackle for loss, a quarterback pressure and his first career pass breakup.

13 DeMarvion Overshown, LB

Games/Starts: 2024-2/1 Career-2/1

	Solo	Tack Ass	les t –	Tot		ks/ ds	Tkl/ Loss	QB Prs	PBU	FF-FR
Last Game	4	1	_	5						
2024	9	5	_	14	1.	0(-3)		1		
Career		5	_	14	1.	0(-3)		1		
				Sı	ecial	Teams				
	Sol	0	Asst	_ `	Tot	FF	FR	BP	BFG	BXP
Last Game										
2024	1	1	_	2						
Career	1	1	-	2						

at Cleveland (9/8) Made his NFL debut and first career start at line-backer. Recorded nine tackles, one sack and a quarterback pressure while also notching two special teams tackles. The last Cowboys player to record a sack in his NFL debut was Charles Tapper in 2017 against the N.Y. Giants (9/10).

vs. New Orleans (9/15) Played in a reserve role at linebacker where

he registered five tackles.

11 Micah Parsons, DE

Games/Starts: 2024-2/2 Career-52/52

Solo	Tackle Asst		Tot	Sks/ Yds	Tkl/ Loss	QB Prs	PBU	FF-FR
Last Game 2 2024 4	2	-	4	1.0(-5)		3 14	4	
Career117				41.5(-330)	24(-62)	216	9	7-4
	In	tero	eptio	ns		Fumble I	Recoveri	es

No. Yds. Avg. Lg TD No. Yds. Avg. Lg TD Career 3 36 12.0 36t 1

at Cleveland (9/8) Recorded three tackles, one sack, 11 pressures and one pass breakup. With his sack, has recorded 4.0 career sacks in season openers. Tallied at least 1.0 sack in three consecutive season openers.

vs. New Orleans (9/15) Notched four tackles and three quarterback pressures.

98 Jordan Phillips, DT

Solo	Tackles Asst –	Tot	Sks/ Yds	Tkl/ Loss	QB Prs	PBU	FF-FR
2024 0 Career 120			24.0(-183)	36(-198)	2 53	17	0-1 3-3
	Intore	. onti o			Fumble	Daggueri	

at Cleveland (9/8) Made his Cowboys debut where he served in a reserve role for the defense. Tallied one tackle, two pressures and a fumble recovery.

vs. New Orleans (9/15) Saw action playing as a reserve defensive tackle.

4 Dak Prescott, QB

Games/Starts: 2024-2/2 Career-116/116

	Passing													
Att	Com	Yds	Pct	Yds/Att	TD	Int	Lng	Sk/Yds	Rtng					
Last Game 39	27	293	69.2	7.5	1	2	65t	3/14	78.3					
2024 71	46	472	64.8	6.7	2	2	65t	6/30	81.4					
Career 3,905	2,624	29,638	66.9	7.6	203	74	92t	238/1,433	98.9					

	Rushing						eiving		
Att.	Yds.	Avg.	Lg	TD	Rec.	Yds.	Avg.	Lg	TD
Last Game 2	12	6.0	8	0			_	_	
2024 3	15	5.0	8	0					
Career 410	1,899	4.6	42	28	1	11	11.0	11t	1

- at Cleveland (9/8) Opened the season 19-of-32 (59.4) for 179 yards with one touchdown and no interceptions after signing a four-year extension prior to kickoff. Added one rush for three yards and a first down. Won back-to-back season openers for Dallas for the first time since 2012-2013.
- vs. New Orleans (9/15) Completed 27-of-39 passes (69.2%) for 293 yards, one touchdown and two interceptions while also adding two rushes for 12 yards. At 410 career rush attempts, Prescott tied Roger Staubach for the most rush attempts by a quarterback in franchise history.

76 Asim Richards, T

Games/Starts: 2024-2/0 Career-10/0

- at Cleveland (9/8) Served in a reserve role on the offensive line contrib-
- uting mostly on special teams. vs. New Orleans (9/15) Saw limited action on special teams in his 10th career game.

10 Cooper Rush, QB

Games/Starts: 2024-2/0 Career-28/6

			P	assing					
Att	Com	Yds	Pct	Yds/Att	TD	Int	Lng	Sk/Yds	Rtng
Last Game3	1	6	33.3	2.0	0	0	6	0/0	42.4
2024 3	1	6	33.3	2.0	0	0	6	0/0	42.4
Career 239	144	1,625	60.3	6.8	8	5	73t	11/76	83.1

	Rushing						eiving		
Att.	Yds.	Avg.	Lg	TD	Rec.	Yds.	Avg.	Lg	TD
Last Game		-	-				•	_	
2024 1	-1	-1.0	-1	0					
Career33	5	0.2	15	0					

- at Cleveland (9/8) Entered the game in the fourth quarter on the final possession and took a knee to secure the Cowboys victory.
- vs. New Orleans (9/15) Came into the game late in the fourth quarter on the Cowboys last possession where he completed one pass for six yards.

86 Luke Schoonmaker, TE

Games/Starts: 2024-2/1 Career-19/1

	Receivin	ıg	
. Yds	. Avg	. Lg	TD
3 43	3 7.Ž	15	0
3 43	7.2	15	0
108	7.7	18t	2
	. Yds 3 43 3 43	. Yds. Avg 3 7.2 43 7.2 7.2	6 43 7.2 15 6 43 7.2 15

		Special 1	Teams					
	Solo	Asst -	- Tot	FF	FR	BP	BFG	BXP
Career	2	0 -	- 2					

- at Cleveland (9/8) Played on offense and contributed on special teams in the season opener.
- vs. New Orleans (9/15) Made his first NFL start at tight end and tallied six receptions for 43 yards - both career highs. Also saw limited action on special teams.

44 Trent Sieg, LS

Games/Starts: 2024-2/0 Career-99/0

Special Teams											
	Solo	Asst	_	Tot	FF	FR	BP	BFG	BXP		
Last Game											
2024	2	0	_	2							
Career	5	3	_	8							

- at Cleveland (9/8) Contributed clean snaps on six punts, four field goals and three extra points while also making two special teams tack-
- vs. New Orleans (9/15) Added clean snaps on four field goals, one PAT and one punt.

58 Mazi Smith, DT

Games/Starts: 2024-2/1 Career-19/5

Solo	Tackles Asst –	Tot	Sks/ Yds	Tkl/ Loss	QB Prs	PBU	FF-FR
Last Game0	1 –	1					
2024 0	1 –	1					
Career 8	7 –	15	1.0(-9)	2(-5)	5		

- at Cleveland (9/8) Started at defensive tackle where he contributed to a defense who allowed 54 total yards and just one first down in the first half, its lowest since 2023 against the N.Y. Giants (11/12; 27 yards). vs. New Orleans (9/15) Made his fifth career start at defensive tackle
- where he registered one stop.

73 Tyler Smith, G

Games/Starts: 2024-2/2 Career-33/33

- at Cleveland (9/8) Started at left guard and blocked for an offense that tallied 265 net yards and 102 yards on the ground.
- vs. New Orleans (9/15) Blocked for an offense that registered 353 net yards with 68 on the ground.

89 Brevyn Spann-Ford, TE

Games/Starts: 2024-2/0 Career-2/0

		Re	eceiving		
	Rec.	Yds.	Avg.	Lg	TD
.ast Game					

- at Cleveland (9/8) Made his NFL debut at tight end where he served as a blocker and played on special teams.
- vs. New Orleans (9/15) Contributed on offense at tight end and saw limited action on special teams.

78 Terence Steele, T Games/Starts: 2024-2/2 Career-64

Career-64/59

- at Cleveland (9/8) Started the season opener at right tackle and blocked for an offense that tallied 265 net yards and 102 yards on the ground.
- vs. New Orleans (9/15) Blocked for an offense that registered 353 net yards with 68 on the ground.

81 John Stephens, TE

Games/Starts: 2024-0/0 Career-0/0

		Re	eceiving		
Red	: .	Yds.	Avg.	Lg	TD
Last Game			ĪN	ACŤIV	Έ
2024					
Career					

at Cleveland (9/8) and vs. New Orleans (9/15) Inactive.

30 Juanyeh Thomas, S

Games/Starts: 2024-2/0 Career-18/1

Solo Last Game	Tackles Asst –	Tot	Sks/ Yds	Tkl/ Loss	QB Prs	PBU	FF-FR
2024 1 Career 14					1	4	
	Cnoole	l Toom	•				

		opoolal loc						
	Solo	Asst -	Tot	FF	FR	BP	BFG	BXP
Career	1	2 -	3				1	

	Pu	ınt Retu	ırns			Kickoff Returns				
No.	Yds.	Avg.	FC	Lg	TD	No.	Yds.	Avg.	Lg	TD
Last Game		-		_		4	86	21.5	26	0
2024						4	86	21.5	26	0
Career						4	86	21.5	26	0

at Cleveland (9/8) Saw action in the season opener on defense where

he made one tackle and predominately played special teams.

vs. New Orleans (9/15) Registered his first stats as a returner, returning four kickoffs for 86 yards (21.5 avg) while also seeing limited action as a reserve safety.

18 Jalen Tolbert, WR

Games/Starts: 2024-2/2 Career-27/9

	Receiving								
Rec.	Yds.	Avg.	Lg	TD					
Last Game 6	82	13.7	39	0					
2024 7	94	13.4	39	0					
Career31	374	12.1	45	2					

	Special Teams									
	Solo	Asst -	Tot	FF	FR	BP	BFG	BXP		
Career	2	0 -	2							

at Cleveland (9/8) Started at wide receiver where he caught one pass for 12 yards.

vs. New Orleans (9/15) Made a start at receiver where he tallied six receptions for 82 yards.

9 KaVontae Turpin, WR

Games/Starts: 2024-2/0 Career-35/0

Receiving					Rushing				
Rec.	Yds.	Avg.	Lg	TD	Att.	Yds.	Avg.	Lg	TD
Last Game 2	4	2.0	5	0	1	2	2.0	2	0
2024 2	4	2.0	5	0	1	2	2.0	2	0
Career15	140	9.3	34t	3	15	129	8.6	46	1

Punt Returns							Kickoff Returns			
No.	Yds.	Avg.	FC	Lg	TD	No.	Yds.	Avg.	Lg	TD
Last Game		·		•		1	35	35.0	35	0
2024 5	96	19.2	0	60t	1	2	69	34.5	35	0
Career 47	478	10.2	48	60t	1	33	869	26.3	63	0

Special Teams											
Solo	Asst -	Tot	FF	FR	BP	BFG	BXP				
Career1	0 -	1									

at Cleveland (9/8) Saw action on offense but predominately served as the teams KR/PR on special teams. Returned one kickoff for 34 yards and returned five punts for 96 yards and a touchdown. His 60-yard punt return for a touchdown was the first touchdown return of his career and the longest punt return of his career. It was Dallas' first punt return for a touchdown since 2017, when Ryan Switzer had an 83-yard touchdown return against Washington (11/30). The last time Dallas had a punt return for a touchdown in the season opener was in 1992 when Kelvin Martin returned a punt for a touchdown against Washington (9/7). Turpin became the fourth player in Cowboys history to record a punt return touchdown, a rushing touchdown and a receiving touchdown with the team. Only Bob Hayes, Kevin Williams and Wane McGarity have accomplished all three.

vs. New Orleans (9/15) Played in his 35th career game where he

primarily served as the teams returner, tallying one kickoff return for 35 yards. Also caught two passes for four yards and registered one

carry for two yards.

42 Deuce Vaughn, RB

Games/Starts: 2024-2/0 Career-9/0

		Keceiving								
Att.	Yds.	Avg.	Lg	TD	Rec.	Yds.	Avg.	Lg	TD	
Last Game 4	11	2.8	4	0	1	6	6.Ö	6	0	
2024 5	15	3.0	4	0	1	6	6.0	6	0	
Career 28	55	2.0	13	0	8	46	5.8	11	0	
Punt Returns						Kickoff Returns				
No.	Yds.	Avg.	FC I	.g TD	No.	Yds.	Avg.	Lg	TD	
Career4	19	4.8	1 1	1 0			_	_		

at Cleveland (9/8) Registered one carry for four yards and saw action on special teams.

vs. New Orleans (9/15) Added four carries for 11 yards and one reception for six yards while seeing limited action on special teams.

41 Nick Vigil, LB

Games/Starts: 2024-2/0 Career-99/53											
Last Game	Solo	Tackles Asst –	Tot	Sks/ Yds	Tkl/ Loss	QB Prs	PBU	FF-FR			
2024 Career	0	1 – 172 –		5.0(-22)	16(-56)	10	17	2-5			
Career	No. 3			Lg Ti) No. 1 5	Fumble I Yds. 13	Avg.	Lg TD			
	Special Teams Solo Asst – Tot FF FR BP BFG BXP										
Last Game 2024 Career		.1 0		1 22							

at Cleveland (9/8) Elevated from the practice squad and played on both defense and special teams, making his debut in a Cowboys uniform. Made two tackles, one on defense and the other on special

vs. New Orleans (9/15) Elevated from the practice squad for the second time this season where he saw action on defense and special teams.

79 Matt Waletzko, T

Games/Starts: 2024-0/0

Career-3/0

at Cleveland (9/8) and vs. New Orleans (9/15) Inactive.

91 Tyrus Wheat, DE

Games/Starts: 2024-2/0 Career-14/0

		ckles Asst –	Tot	Sks/ Yds	Tkl/ Loss	QB Prs	PBU	FF-FR
Last Game	1	1 –	2					
2024	1	1 -	2					
Career	3	1 –	4					
	Solo	Asst		pecial Teams Tot FF		ВР	BFG	ВХР
Last Game								
2024	0	1	_	1				
Career	4	1	_	5		1		

at Cleveland (9/8) Registered two tackles on defense and made one tackle on special teams.

vs. New Orleans (9/15) Primarily played on special teams while also tallying two tackles on defense.

54 Sam Williams, DEGames/Starts: 2024-0/0-IR Career-32/0

Solo	Tackles Asst -	Tot	Sks/ Yds	Tkl/ Loss	QB Prs	PBU	FF-FR
2024		R	ESERVE/IN	JURED-k	(nee		
Career 20	19 –	39	8.5(-53)	9(-21)	37	1	2-3

Special Teams

Solo Asst -Tot FF FR BP **BFG BXP** 0 **Career**4

6 Donovan Wilson, S Games/Starts: 2024-2/2 Career-68/45

Solo Last Game2	Tackles Asst – 5 –	Tot 7		ks/ ds	TkI/ Loss	QB Prs	PBU	FF	-FR
2024 2 Career 210	7 – 101 –	9 311	8.5(-60)	8(-20)	16	2 12	(6-5
No.	Interd Yds.	ception Avg. 0.0	ns Lg	TD	No. 0	umble F Yds.	Recoveri Avg.	ies Lg	TD
2024 1 Career 6	0 5	0.0	0 5	0	0 2	0	0.0	0	0
So Career	olo Ass 10 1		ecial Tot	Teams FF	FR	ВР	BFG	E	ЗХР

[•] Tore his ACL in his left knee during a training camp practice. Underwent surgery later in the summer and spent the season on Reserve/Injured.

<sup>at Cleveland (9/8) Started at safety where he recorded two tackles and a pass breakup.
vs. New Orleans (9/15) Made his 45th career start where he tallied seven tackles one interception and a pass breakup.</sup>